SECONDARY SCHOOL CURRICULUM 2013

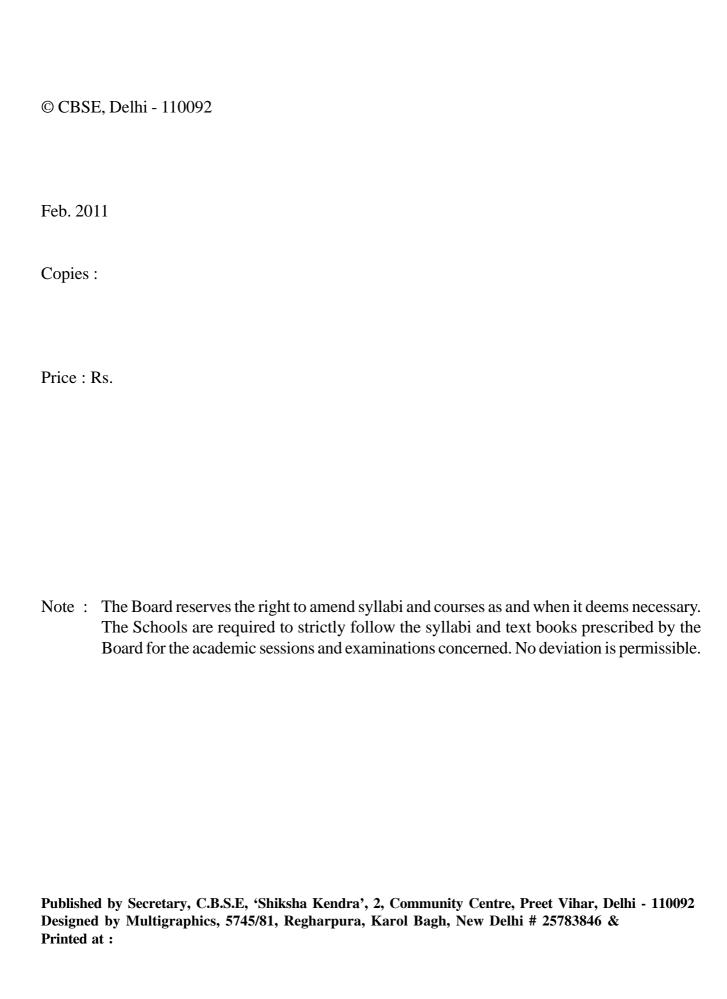
Volume 1 Main Subjects

Effective from the academic session 2011-2012 of Class IX and for the Board Examination (Class X) to be held in 2013



CENTRAL BOARD OF SECONDARY EDUCATION

Shiksha Kendra, 2-Community Centre, Preet Vihar, Vikas Marg, DELHI-110 092



भारत का संविधान

उद्देशिका

हम, भारत के लोग, भारत को एक सम्पूर्ण 'प्रभुत्व-संपन्न समाजवादी पंथनिरपेक्ष लोकतंत्रात्मक गणराज्य बनाने के लिए, तथा उसके समस्त नागरिकों को:

सामाजिक, आर्थिक और राजनैतिक न्याय, विचार, अभिव्यक्ति, विश्वास, धर्म

> और उपासना की स्वतंत्रता, प्रतिष्ठा और अवसर की समता

प्राप्त कराने के लिए, तथा उन सब में.

> व्यक्ति की गरिमा और ² राष्ट्र की एकता और अखण्डता सुनिश्चित करने वाली बंधुता

बढ़ाने के लिए

दृढ़संकल्प होकर अपनी इस संविधान सभा में आज तारीख 26 नवम्बर, 1949 ई॰ को एतद्द्वारा इस संविधान को अंगीकृत, अधिनियमित और आत्मार्पित करते हैं।

- संविधान (बयालीसवां संशोधन) अधिनियम, 1976 की धारा 2 द्वारा (3.1.1977) से "प्रभुत्व-संपन्न लोकतंत्रात्मक गणराज्य" के स्थान पर प्रतिस्थापित।
- 2. संविधान (बयालीसवां संशोधन) अधिनियम, 1976 की धारा 2 द्वारा (3.1.1977 से), "राष्ट्र की एकता" के स्थान पर प्रतिस्थापित।

भाग 4 क मूल कर्त्तव्य

- 51 क. मूल कर्त्तव्य भारत के प्रत्येक नागरिक का यह कर्त्तव्य होगा कि वह -
- (क) संविधान का पालन करे और उसके आदर्शों, संस्थाओं, राष्ट्रध्वज और राष्ट्रगान का आदर करें;
- (ख) स्वतंत्रता के लिए हमारे राष्ट्रीय आंदोलन को प्रेरित करने वाले उच्च आदर्शों को हृदय में संजोए रखे और उनका पालन करे;
- (ग) भारत की प्रभुता, एकता और अखंडता की रक्षा करे और उसे अक्षुण्ण रखे;
- (घ) देश की रक्षा करे और आह्वान किए जाने पर राष्ट्र की सेवा करे;
- (ङ) भारत के सभी लोगों में समरसता और समान भ्रातृत्व की भावना का निर्माण करे जो धर्म, भाषा और प्रदेश या वर्ग पर आधारित सभी भेदभाव से परे हों, ऐसी प्रथाओं का त्याग करे जो स्त्रियों के सम्मान के विरुद्ध हैं:
- (च) हमारी सामाजिक संस्कृति की गौरवशाली परंपरा का महत्त्व समझे और उसका परीक्षण करे;
- (छ) प्राकृतिक पर्यावरण की जिसके अंतर्गत वन, झील, नदी, और वन्य जीव हैं, रक्षा करे और उसका संवर्धन करे तथा प्राणिमात्र के प्रति दयाभाव रखे;
- (ज) वैज्ञानिक दृष्टिकोण, मानववाद और ज्ञानार्जन तथा सुधार की भावना का विकास करे;
- (झ) सार्वजनिक संपत्ति को सुरक्षित रखे और हिंसा से दूर रहे;
- (ञ) व्यक्तिगत और सामूहिक गतिविधियों के सभी क्षेत्रों में उत्कर्ष की ओर बढ़ने का सतत प्रयास करे जिससे राष्ट्र निरंतर बढ़ते हुए प्रयत्न और उपलब्धि की नई उंचाइयों को छू ले।

THE CONSTITUTION OF INDIA

PREAMBLE

WE, THE PEOPLE OF INDIA, having solemnly resolved to constitute India into a SOVEREIGN SOCIALIST SECULAR DEMOCRATIC REPUBLIC and to secure to all its citizens

JUSTICE, social, economic and political;

LIBERTY of thought, expression, belief, faith and worship;

EQUALITY of status and of opportunity; and to promote among them all

FRATERNITY assuring the dignity of the individual and the ² unity and integrity of the Nation;

IN OUR CONSTITUENT ASSEMBLY this twenty-sixth day of November, 1949, do HEREBY ADOPT, ENACT AND GIVE TO OURSELVES THIS CONSTITUTION.

- 1. Subs, by the Constitution (Forty-Second Amendment) Act. 1976, sec. 2, for "Sovereign Democratic Republic (w.e.f. 3.1.1977)
- 2. Subs, by the Constitution (Forty-Second Amendment) Act. 1976, sec. 2, for "unity of the Nation (w.e.f. 3.1.1977)

THE CONSTITUTION OF INDIA

Chapter IV A

Fundamental Duties

ARTICLE 51A

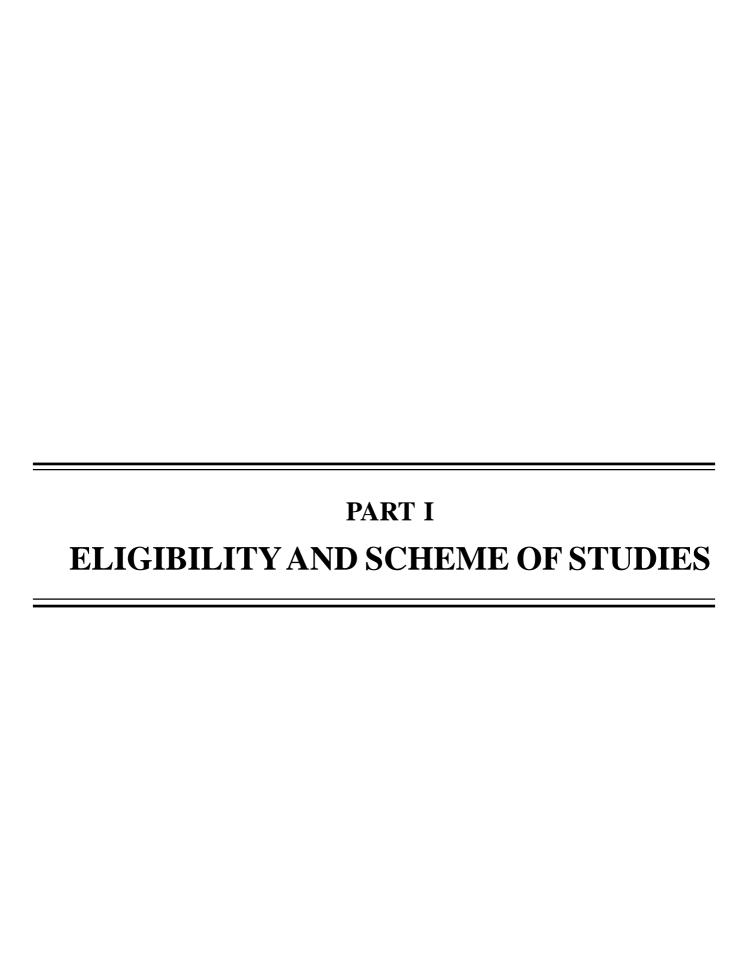
Fundamental Duties - It shall be the duty of every citizen of India-

- (a) to abide by the Constitution and respect its ideals and institutions, the National Flag and the National Anthem:
- (b) to cherish and follow the noble ideals which inspired our national struggle for freedom;
- (c) to uphold and protect the sovereignty, unity and integrity of India;
- (d) to defend the country and render national service when called upon to do so;
- (e) To promote harmony and the spirit of common brotherhood amongst all the people of India transcending religious, linguistic and regional or sectional diversities; to renounce practices derogatory to the dignity of women;
- (f) to value and preserve the rich heritage of our composite culture;
- (g) to protect and improve the natural environment including forests, lakes, rivers, wild life and to have compassion for living creatures;
- (h) to develop the scientific temper, humanism and the spirit of inquiry and reform;
- (i) to safeguard public property and to abjure violence;
- (j) to strive towards excellence in all spheres of individual and collective activity so that the nation constantly rises to higher levels of endeavour and achievement.

Curriculum updation is a continuous process and hence the Board brings out revised curricula every year. It is obligatory for the Schools and the students preparing for the Board's examination of a particular year to follow the syllabi, courses and the books prescribed by it for that year. No deviation from the ones prescribed is permissible. All concerned are, therefore, strongly advised to purchase the curriculum prescribed for the year concerned from the CBSE Headquarters or its Regional Offices for their information and use. Orders with the required price and postage can be placed with the Store Keeper (Publications) at the Headquarters or with the Regional Officer of the Zone as the case may be. Readers are also advised to refer to the details given at the end of this publication. The syllabi and courses in Regional and Foreign Languages have been provided in the Volume II printed separately which is also a priced publication.

CONTENTS

		rage
PAF	RTI: ELIGIBILITY AND SCHEME OF STUDIES	
1.	Eligibility of Candidates	1
2.	Scheme of Examinations and Pass Criteria	8
3.	Scheme of Studies	15
PAF	RT II : COURSES OF STUDIES	
1.	हिन्दी पाठ्यक्रम – 'ए'	30
	हिन्दी पाठ्यक्रम-'बी'	50
2.	English - Communicative	62
	English - Language and Literature	87
3.	Mathematics	109
4.	Science	120
5.	Social Science	130
6.	Additional Subjects	146
7.	Subjects of Internal Assessment	217
8.	Pre-Vocational Education	217
9.	Work Education	219
10.	Art Education	230
11.	Physical and Health Education	237
	Framework for Special Adult Literacy Drive	244



1. ELIGIBILITY OF CANDIDATES

Admission of students to a School, Transfer/Migration of Students.

1. ADMISSION-GENERAL CONDITIONS

- 1.1 A student seeking admission to any class in a 'School' will be eligible for admission to that class only if he:
 - (i) has been studying in a school recognised by or affiliated to this Board or any other recognised Board of Secondary Education in India;
 - (ii) has passed qualifying or equivalent qualifying examination making him eligible for admission to that class;
 - satisfies the requirements of age limits (minimum & maximum) as determined by the Sate/U.T. Government and applicable to the place where the School is located;
 - (iv) produces:-
 - (a) the School Leaving Certificate/Transfer Certificate signed by the Head of the Institution last attended and countersigned;
 - (b) document(s) in support of his having passed the qualifying or equivalent qualifying examination, and
 - (c) The Date of Birth Certificate issued by the Registrar of Births and Deaths wherever existing as proof of date of birth.

Explanation:

- (a) A person who has been studying in an institution, which is not recognised by this Board or by any other recognised Board of Secondary Education or by the State/U.T. Government of the concerned place, shall not be admitted to any class of a 'School' on the basis of Certificate(s) of such unrecognised institution(s) attended by him earlier.
- (b) 'Qualifying Examination' means an examination -the passing of which makes a student eligible for admission to a particular class and 'equivalent examination' means-an examination conducted by any recognised Board of Secondary Education/Indian University or an institution recognised by or affiliated to such Board/University and is recognised by this Board equivalent to the corresponding examination conducted by this Board or conducted by a "School" affiliated to/recognised by this Board.
- 1.2 No student migrating from a school in a foreign country other than the school affiliated to this Board shall be eligible for admission unless an eligibility certificate in respect of such a student has been obtained from this Board. For obtaining eligibility certificate from the Board, the Principal of the School to which admission is being sought will submit to the Board full details of the case and relevant documents with his own remarks/ recommendations. The eligibility certificate will be issued by the Board only after the Board is satisfied that the course of study undergone and examination passed is equivalent to the corresponding class of this Board.
- 1.3 No person who is under the sentence of rustication or is expelled from any Board/University/ School or is debarred from appearing in the examination for whatever reason by any Board/University shall be admitted to any class in a School affiliated to this Board.

- 1.4 No student shall be admitted or promoted to any subsequent higher class in any school unless he has completed the regular course of study of the class to which he was admitted at the beginning of the academic session and has passed the examination at the end of the concerned academic session qualifying him for promotion to the next higher class.
- 1.5 No student shall be admitted in Class IX and above in a school affiliated with the Board after 31st day of August of the year except with prior permission of the Chairman, CBSE/Competent Authority as may have been defined in the State/Union Territory Education Acts. The application for permission to grant admission after 31st of August shall be routed through the Principal of the school specifying the reasons which are unavoidable. The candidate shall complete the required percentage of attendance (75%) for Class IX, X as per Examination Bye laws of the Board to make him/her eligible for the examinations conducted by the Board/School. In such cases where the admission by the candidate could not be taken in a higher class by the stipulated date because of the late declaration of result by the Board in respect of the examinations conducted by the Board such permission would not be required, provided the candidate applied for admission within a fortnight of the declaration of the result.

2. ADMISSION: SPECIFIC REQUIREMENTS

- 2.1 Admission upto Class VIII (i.e. class VIII and below) shall be regulated by the rules, regulations, orders of the State/U.T. Governments applicable to the place where the school is located.
- 2.2 Admission to class IX in a school shall be opened only to such a student who has passed class VIII examination from an institution affiliated to this Board or to any recognised Board or is recognised by the Education Department of the Government of the State/U.T. in which such an institution is located.

2.3 ADMISSION TO CLASS X

As the syllabus prescribed at Secondary level is of two years integrated course, no admission shall be taken in Class X directly. Provided further that admission to class X in a school shall be open only to such a student who:

- (a) has completed a regular course of study for Class IX from an institution affiliated to this Board;
- b) has completed a regular course of study for Class IX and has obtained minimum Grade D in the five subjects(excluding the 6th additional subject) under Scholastic Area A as well as grades in subjects under Scholastic Area B under the Continuous and Comprehensive Evaluation scheme in class IX examination conducted by an institution affiliated to this Board and migrating from/within one city/ State to another only on the transfer of the parent(s) or shifting of their families from one place to another, after procuring from the student the Report Book and the Transfer Certificate duly countersigned by the Board;, and
- (c) a student who has completed a regular course of study for class IX and has passed class IX examination from an institution recognized by/affiliated to any recognized Board in India can be admitted to a school affiliated to this Board only on the transfer of the parent(s) or shifting of their families from one place to another, after procuring from the student the mark sheet and the Transfer Certificate duly countersigned by the Educational Authorities of the Board concerned

Notwithstanding anything contained in the rules above, Chairman shall have the powers to allow change of school for better academic performance, medical reasons etc. to avoid undue hardship to the candidate(s).

In case of all such admissions the schools would obtain post facto approval of the Board within one month of admission of the student.

3. ADMISSION PROCEDURE

- (i) Admission register in the form prescribed by the State Government concerned/Kendriya Vidyalaya Sangathan/ Navodaya Vidyalaya Samiti as the case may be, shall be maintained by the "School" where the name of every student joining "the School" shall be entered.
- (ii) Successive numbers must be allotted to students on their admission and each student should retain this number throughout the whole of his career in the school. A student returning to the school after absence of any duration shall resume his original admission number.
- (iii) If a student applying for admission to a school has attended any other school, an authenticated copy of the Transfer Certificate in the format given in Examination Bye-Laws from his last school must be produced before his name can be entered in the Admission register.
- (iv) In no case shall a student be admitted into a class higher than that for which he is entitled according to the Transfer Certificate.
- (v) A student shall not be allowed to migrate from one "School" to another during the session after his name has been sent up for the Secondary School(Class X) Examination conducted by the Board. This condition may be waived only in special circumstances by the Chairman.
- (vi) A student leaving his school at the end of a session or who is permitted to leave school during the session shall on a payment of all dues, receive an authenticated copy of the Transfer Certificate up-to-date. A duplicate copy may be issued if the head of the institution is satisfied that the original is lost but it shall always be so marked.
- (vii) In case a student from an institution not affiliated to the Board seeks admission in a school affiliated to the Board, such a student shall produce a transfer certificate duly countersigned by an authority as indicated in the format given in Examination Bye-laws.
- (viii) If the statement made by the parent or guardian of a student or by the student himself/ herself if he/ she was major at the time of his/her admission to a school, is found to contain any wilful misrepresentation of facts regarding the student's career, the head of the institution may punish him/her as per provision of the Education Act of the State/Union Territory or Kendriya Vidyalaya Sangathan/Navodaya Vidyalaya Samiti rules, as the case may be respectively and report the matter to the Board.

4. ADMISSION TO EXAMINATIONS

General

Notwithstanding anything contained in these Byelaws, no candidate who has been expelled or is under the punishment of rustication or is debarred for appearing in or taking an examination for any reason whatsoever, shall be admitted to the All India/Delhi Secondary School Examinations conducted by the Board

5. ACADEMIC QUALIFICATIONS FOR UNDERTAKING ALL INDIA/DELHI SECONDARY SCHOOL EXAMINATION

A candidate for All India/Delhi Secondary School Examination should have:

- (a) passed the Middle School Examination(class VIII) of a Board or of an affiliated/recognized school at least two years earlier than the year in which he would take Secondary(Class X) examination conducted by the Board/Senior Secondary School affiliated to the Board;
- (b) secured grades in subjects under Scholastic Area B as given in the scheme of Studies; and
- (c) passed the third language as per requirement laid down in the scheme of studies.
- (d) qualified Class IX examination by obtaining minimum Grade D in all the five subjects (excluding 6th additional subject) of study under Scholastic Area A and grades in subjects under Scholastic Area B and Co-scholastic Areas atleast one year earlier than the year in which she/he would take the Secondary (Class X) examination conducted by the Board/Senior Secondary School affiliated to the Board.
- (e) passed Class IX examination from a school recognized by/affiliated to any other recognized Board in India atleast one year earlier than the year in which she/he would take the Secondary (Class X) examination conducted by the Board/Senior Secondary school affiliated to the Board.

6. ADMISSION TO EXAMINATIONS: REGULAR CANDIDATES

All India/Delhi Secondary School Examination will be opened to such regular candidates who have submitted their duly completed application for admission to the concerned examination, and/or his name has been registered in the manner prescribed by the Board alongwith the prescribed fee forwarded to the Controller of Examinations by the Head of the Institution/School with the following duly certified by such Head:

- (i) that he possesses the academic qualifications as laid down in Examination Bye laws;
- (ii) that he has not passed equivalent or higher examination from this Board or equivalent or higher examination of any other Board or University;
- (iii) that he is on the active rolls of the School;
- (iv) that he has completed a "regular course of study" as defined and detailed in Examination Bye Laws in a school in the subjects in which he would appear in the examination;
- (v) that he bears a good moral character and is of good conduct; and
- (vi) that he satisfies all other provisions, applicable to him/her, of the Examination Bye laws and any other provision made by the Board governing admission to the examination concerned, if any.
- **6.1** (i) It is mandatory upon a school affiliated to Board to follow the Examination Bye-Laws of the Board.
 - (ii) No affiliated school shall endeavour to present the candidates who are not on its roll nor will it present the candidates of its unaffiliated branch/school to any of the Board's examinations.
 - (iii) If the Board has reasons to believe that an affiliated school is not following the subsection (i) and (ii) of this section, the Board will resort to penalties as deemed fit.

7. A REGULAR COURSE OF STUDY

- 7.1 (i) The expression "a regular course of study" referred to in the Examination Bye-laws means at least 75% of attendance in the classes held; counted from the day of commencement of teaching of class IX/X upto the 1st of the month preceding the month in which the examination of the School/Board commences. Candidates taking up subject(s) involving practicals shall also be required to have put in at least 75% of the total attendance for practical work in the subject in the laboratory. Head of Institutions shall not allow a candidate who has offered subject(s) involving practicals to take the practical examination(s) unless the candidates fulfil the attendance requirements as given in this Rule.
 - (ii) The candidates who had failed in the same examination in the preceding year and who rejoins classes IX/X shall be required to put in 75% of attendance calculated on the possible attendance from the 1st of the month following the publication of the results of that examination by the School/Board upto the 1st of the month preceding the month in which the examination of the School/Board commences.
 - (iii) In the case of migration from other institution, attendance at the institution/school recognised by the Education Department of the State/Union Territory from which the candidate migrates will be taken into account in calculating the required percentage of attendance.

7.2 Requirement of Attendance in Subjects of Internal Assessment

Exemption from study of subjects under Scholastic Area B/W.E/Art Education/P & H E may be granted to a candidate on medical grounds in respect of Secondary School candidates appearing for the Secondary School Certificate Examination conducted by the Board provided the application is supported by a certificate given by a registered medical officer of the rank not below that of Assistant Surgeon and forwarded by the Head of the School with his recommendations.

8. RULES FOR CONDONATION OF SHORTAGE OF ATTENDANCE

- (i) If a candidate's attendance falls short of the prescribed percentage in case of students appearing for the examination conducted by the Board, the Head of the School may submit his name to the Board provisionally. If the candidate is still short of the required percentage of attendances within three weeks of the commencement of the examination, the Head of the institution shall report the case to the Regional Officer concerned immediately. If in the opinion of the Head of the institution, the candidate deserves special consideration, he may submit his recommendation to the Regional Officer concerned not later than three weeks before the commencement of the examination for condonation of shortage in attendance by the Chairman, CBSE, who may issue orders as he may deem proper. The Head of the School, in his letter requesting for condonation of shortage in attendance should give the maximum possible attendance by a student counted from the day of commencement of teaching of class X (beginning of the session) upto the 1st of the month preceding the month in which the examination of the Board commences, attendance by the Candidate in question during the aforesaid period & the percentage of attendance by such candidate during the aforesaid period.
- (ii) Shortage up to 15% only may be condoned by the Chairman in respect of those students appearing for the Secondary School Examinations conducted by the Board. Cases of candidates with attendance below 60% in class X, appearing for the Board's examinations, shall be considered for

condonation of shortage of attendance by the Chairman only in exceptional circumstances created on medical grounds, such as candidate suffering from serious diseases like cancer, AIDS, TB or similar serious diseases requiring long period of hospitalization.

- (iii) The Principal shall refer a case of shortage within the above prescribed limit of condonation to the Board, either with the recommendations or with valid reasons for not recommending the case.
- (iv) The following may be considered valid reasons for recommending the case of the candidate with attendance less than the prescribed percentage:-
 - (a) prolonged illness;
 - (b) loss of father/mother or some other such incident leading to his absence from the school and meriting special consideration; and
 - (c) any other reason of similar serious nature.
 - (d) authorised participation in sponsored tournaments and Sports' meet of not less than inter school level and at NCC//NSS Camps including the days of journeys for such participation shall be counted as full attendance.
 - (e) authorized participation in sports at National level organized by recognized Federations/ CBSE/SGFI

9. DETAINING OF ELIGIBLE CANDIDATES

In no case the Heads of affiliated schools shall detain eligible candidates from appearing at the examination.

10. PRIVATE CANDIDATES

Definition: Refer Examination Bye-Laws.

10.1 Persons eligible to appear as Private Candidates for Delhi Secondary School Examination:

The following categories of candidates shall be eligible to appear as private candidates at the Delhi Secondary School Examination of the Board in the syllabi and courses as prescribed for the examination concerned on the conditions as laid down below:-

- (a) candidates who had failed to qualify at the Delhi Secondary School Examination of the Board;
- (b) teachers serving in educational institutions affiliated to the Board; and
- (c) Women candidates who are bonafide residents of the National Capital Territory of Delhi and satisfy the following additional conditions:-
 - (a) that they have privately pursued the prescribed course of study under proper guidance; and
 - (b) that they are unable to join a Secondary School affiliated to the Board or there are such other reasons compelling them to appear at the examinations as a private candidate.
 - (ii) A Girl student who has left an institution at a stage earlier than or in Class IX shall not be permitted to appear at the examination as a private candidate in a year earlier than in which

she would have appeared, had she continued her studies in a recognised institution upto Secondary Examination.

- (d) Physically handicapped students on producing reasonable evidence of having difficulty to attend normal institutions in the subjects not involving practical training / examination.
- (e) Regular candidate (s) of the previous year who have completed regular course of studies and have been allotted Roll No. for appearing at the examination but could not appear at the Annual Examination due to medical reasons except shortage of attendance as laid down in the Examination Bye laws will also be eligible to reappear at a subsequent examination as a private candidate in the syllabus and text books as prescribed for the examination of the year in which he will reappear.

10.2 Persons eligible to appear as Private Candidates for All India Secondary School Examination:

- (i) A candidate who had failed to qualify at the All India Secondary School Examination of the Board will be eligible to reappear at the subsequent examination as a private candidate in the syllabi and text books as prescribed for the examination of the year in which he will reappear.
- (ii) Teachers serving in educational institutions affiliated to the Board.
- (iii) Regular candidate (s) of the previous year who have completed regular course of studies and have been allotted Roll No. for appearing at the examination but could not appear at the Annual Examination due to medical reasons except shortage of attendance as laid down in the Examination Bye laws will also be eligible to reappear at a subsequent examination as a private candidate.

11. PROCEDURE FOR SUBMISSION OF APPLICATIONS OF PRIVATE CANDIDATES AT ALL INDIA/DELHI SECONDARY SCHOOL EXAMINATION

- (i) The application forms for teachers shall be countersigned by the Director of Education of the State/U.T. concerned and those of others by a member of the Governing Body of the Board or by the Head of an institution affiliated to the Board.
- (ii) A private candidate must submit within the prescribed date to the Regional Officer concerned, an application in the form prescribed together with the prescribed fee for the examination and three copies of the passport size photograph duly signed by the candidate and countersigned by one of the authorities mentioned at (i) above.
- (iii) If the application of a private candidate is received after the prescribed date, he shall pay late fee as prescribed.
- (iv) When a private candidate's application for admission to the examination is rejected, the examination fee including late fee, if any, paid by him less Rs. 10/- or the amount as decided by Chairman from time to time will be refunded to him provided that in the case of candidates whose applications have been rejected on account of the candidates producing a false certificate or making false statement in the application, the full amount of fees shall be forfeited.

- (v) Those regular candidates who have failed to obtain promotion to class X of the school affiliated to the Board or any other recognised Board shall not be admitted to the Delhi Secondary School Examination of the Board as private candidates.
- (vi) Every year in the beginning of the session, the heads of schools shall send to the Regional Officer, Delhi, a list of female and handicapped students who have been detained in Class IX containing student's name, date of birth, name of his//her father or guardian and the place of residence.
- (vii) (a) Women Private candidate under byelaw 20 shall not be allowed to offer Science with practical work, unless she has put in a regular course of study in an institution affiliated to the Board and produces a certificate to that effect to the satisfaction of the Board. However, notwithstanding this condition they can offer Home Science with Practical without such a certificate.
 - (b) Women Private candidate under Rule 20 can offer Mathematics and Social Science without producing a certificate of putting in a regular course of study for internal assessment from an institution affiliated to the Board.
- (viii) Private Candidates shall not be allowed to offer for their examination a subject (even if the subject is recognised for the examination) which is not being taught in an affiliated institution.

12. Scheme of Examination shall be as under:

- i) there shall be no Board Examination at Secondary(Class X) level w.e.f. 2011 for students studying in the schools affiliated to the Board upto Senior Secondary level and who do not wish to move out of the CBSE system after Class X from those schools;
- ii) students of Senior Secondary Schools who wish to move out of the CBSE system after Class X(for admission to Pre-University, Vocational course, Change of Board etc.) shall be required to take the examination conducted by the Board at Secondary(Class X) level,
- iii) students studying in schools affiliated to the Board upto Secondary level shall be required to appear in examination conducted by the Board as they shall have to leave the school after Class X

13 SCHEME OF EXAMINATIONS - GRADING(SECONDARY SCHOOL EXAMINATIONS)

- (i) At the Secondary School Examination / assessment of subjects under Scholastic Area A shall be in numerical scores to be converted to Grades on a nine-point scale which shall be indicated in the Statement of Subject wise Performance/Certificate of School-Based Assessment. Assessment in subjects under Scholastic Area B shall also be in grades, as per scheme of studies.
- (ii) The qualifying grade in each subject under Scholastic Area A shall be minimum Grade D

(iii) The students will be assessed in subjects under Scholastic Area A using the conventional numerical marking and later converted into the grades and the same shall be awarded as under:

MARKS RANGE	GRADE	GRADE POINT
91-100	A1	10.0
81-90	A2	9.0
71-80	B1	8.0
61-70	B2	7.0
51-60	C1	6.0
41-50	C2	5.0
33-40	D	4.0
21-32	E1	
20 and Below	E2	

Cumulative Grade Point Average (CGPA) would also be reflected in the Statement of Subject wise Performance

Note: Cumulative Grade Point Average (CGPA) is the average of Grade Points obtained in all the subjects excluding 6th additional subject as per Scheme of Studies. Grade Point and Percentage of Marks can be assessed as under:

- Subject wise indicative percentage of marks = 9.5 x GP of the subject
- Overall indicative percentage of marks = 9.5 x CGPA

14 MERIT CERTIFICATES

The Board will award Merit Certificates to such candidates who have obtained Grade A1 in all the five subjects (excluding the 6th additional subject) under Scholastic Area A at the Secondary School Examination, as per the qualifying criteria.

15 SCHEME OF EXAMINATIONS (SECONDARY SCHOOL EXAMINATION)

- (I) Assessment in the subjects under Scholastic Area B and co-scholastic areas shall be undertaken by the schools in terms of grades as per the Scheme of Studies
- (II) The evaluation for subjects under Scholastic Area B and co-scholastic areas shall be based on cumulative record of the candidate during his/her continuous assessment in the school.
- (III) Schools are expected to maintain regular records or student's achievement and progress. These records are subject to scrutiny by the Board when it deems fit.
- (IV) Subjects of study under Scholastic Area A shall be assessed jointly by the School and Board. Details of question papers, marks and duration will be as per the Scheme of Studies.

S.No	Subject			Term I					Tei	Term II	
		Formative Assessment I	Formative Assessment II	Summs	Summative Assessment I		Formative Assessment III	Formative Assessment IV	Sumr	Summative Assessment I	sment I
		Weightage	ıtage	Marks	Weightage %	Duration	We	Weightage	Marks	Weightage %	Duration
1	Language I	10%	10%	06	30%	3 hrs	10%	10%	06	30%	3 hrs
2	Language II	10%	10%	06	30%	3 hrs	10%	10%	06	30%	3 hrs
3	Mathematics	10%	10%	06	%08	3 hrs	10%	10%	06	30%	3hrs
4	* Science	10%	10%	06	30%	3 hrs	10%	10%	96	30%	3 hrs
*	* Hands on Practical Examination will be conducted through Formative Assessments in every term with 20% weightage of total term Marks, Assessment of practical skills through MCQ will carry 20% weightage in every term end Summative Assessment.	ds on Practical Examination will be conducted through Formative Assessments in every term with 20% weightage of total Marks, Assessment of practical skills through MCQ will carry 20% weightage in every term end Summative Assessment.	on will be con	nducted thi	ough Forn Q will car	mative Assery 7ry 20% we	ssments in evightage in eve	ery term with 3	20% weigh ummative	ntage of total Assessment.	term
5	Social Science	10%	10%	06	30%	3 hrs	10%	10%	90	30%	3 hrs
	Additional Subjects										
9	*Home Science	10%	10%	06	30%	2½-3 hrs	10%	10%	06	30%	2½-3 hrs
		* Hands on		ills and pi	roject will	be assesse	d through Fo	practical skills and project will be assessed through Formative Assessments.	ssments.		
7	*F.I.T.	10%	10%	06	30%	2½-3 hrs	10%	10%	90	30%	2½-3 hrs
	* Hands on skills and project wi through	s and project wil	ll carry 40% MCQ will ca	of the 109 rry 20% v	% weightag veightage i	ge in every in every ter	Formative As	Il carry 40% of the 10% weightage in every Formative Assessment. Assessment of Practical skills MCQ will carry 20% weightage in every term end Summative Assessment.	essment of	Practical ski	IIIs
∞	Elements of Business	10%	10%	90	30%	3 hrs	10%	10%	90	30%	3 hrs
6	Elements of Book- Keeping and Accountancy	10%	10%	06	30%	3 hrs	10%	10%	06	30%	3 hrs

10	Typewriting	,	,	Theory -30 Marks		2 hrs) 	ò	Theory -30 Marks		2 hrs
	Lugusu oi Hindi	10%	10%	Practical 60	30%	1 hr.	10%	10%	Practical 60	30%	1 hr
				Marks					Marks		
11	*Painting	10%	10%	09	30%	30% 3 hrs 10% 10%	10%	10%	09	30%	3 hrs
			*No Ti	*No Theory Paper, Only Practical Examination	Practical	l Examinat	tion				

	S N.			Term I					Term II		
) :	nafana		Summativ	Summative Assessment I	I			S	Summative Assessment I	ient I	
	Additional Subject	Marks Theory	Marks Practical	Marks Total	Weightage Duration	Duration	Marks Marks Theory Practical	Marks Practical	Marks Total	Weightage	Duration
12	*Carnatic Music	15	35	50	20%	2 hrs	15 35	35	50	%05	2 hrs
13	*Hindustani Music	15	35	50	%05	2 hrs 15 35	15	35	90	%05	2 hrs
			*Form	*Formative Assessment is a part of practical Exam. (No senarate marks for Formative Assessments)	ent is a par s for Form	t of practic	cal Exam	•			

Notes: The following points have to be noted by teachers and students (For class IX and X)

- There are two formative assessments each in the first and second term.
- Each Formative Assessment is again into smaller assessments (class assignment quiz, project, written test) which can carry different
- Each formative assessment has a weightage of 10% which can be arrived at by taking an average of all tasks or the best three or four.
- The total weightage of all the four formative assessments is 40%
- The time-frame, split up of syllabus as per the four formative assessments, and the minimum number of suggested tasks for each formative assessment have been given in the annual planner for each subject. The annual planner is only suggestive and schools can adapt it as per their needs.

16. QUALIFYING CRITERIA (SECONDARY SCHOOL EXAMINATIONS)

- (i) A candidate will be eligible to get the Qualifying Certificate, if he/she gets minimum Grade D in all the five subjects (excluding the 6th additional subject) under Scholastic Area A in the main or at the subsequent Five/One attempt(s) of Improvement of Performance, as the case may be, and grades as stipulated in the Scheme of Studies in subjects under Scholastic Area B.
- (ii) No overall grade shall be awarded. However, subject wise and overall indicative percentage of marks could be derived based on Cumulative Grade Point Average.
- (iii) In respect of a candidate offering an additional subject, the following norms shall be applied:
 - (a) A language offered as an additional subject may replace a language in the event of a candidate failing in the same provided after replacement the candidate has English/Hindi as one of the languages; and
 - (b) The replacement shall satisfy the conditions as laid down in the Scheme of Studies.
- (iv) Candidates exempted from one or more subjects under Scholastic Area B and co-scholastic areas shall be eligible for appearing in the Formative and Summative Assessments and result shall be declared subject to fulfillment of other conditions laid down in the Qualifying Criteria.
- (v) A candidate obtaining minimum Grade D in all the five subjects (excluding the 6th additional subject) under Scholastic Area A as well as Grades in subjects under Scholastic Area B, as stipulated in the Scheme of Studies, at the main or the subsequent Improvement of Performance attempt shall be eligible to qualify Class IX Examination.

17. ELIGIBILITY FOR IMPROVEMENT OF PERFORMANCE IN SECONDARY EXAMINATION

A candidate obtaining Grades E1 or E2 in any or all the five subjects(excluding 6th additional subject as per the scheme of studies) under Scholastic Area A at the examination jointly conducted by the Board and School shall be eligible for improvement of performance in any or all the five subjects.

18. IMPROVEMENT OF PERFORMANCE

- (i)(a) A candidate who has appeared for the Secondary School Examination conducted by the Board and obtained Grades E1 or E2 in any or all the five subjects under Scholastic Area A(excluding the 6th subject) as per the Scheme of Studies shall be eligible for improving his/her performance in any or all the five subjects and may reappear at the subsequent attempts, at the examinations conducted by the Board. The candidate will be issued Statement of Subject wise Performance/Certificate of School-Based Assessment provided he/she obtains minimum Grade D in at least five subjects(excluding the 6th additional subject) as per the Scheme of Studies and grades in the subjects under Scholastic Area B and co-scholastic areas.
- (i)(b) A candidate who has appeared for the Secondary School Examination conducted by the Senior Secondary School affiliated to the Board and obtained Grades E1 or E2 in any or all the five subjects under Scholastic Area A(excluding the 6th additional subject) as per the Scheme of Studies shall be eligible for improving his/her performance in any or all the five subjects and may reappear at the only

attempt, at the examination conducted by the Senior School affiliated to the Board. The candidate will be issued Statement of Subject wise Performance/Certificate of School-Based Assessment provided he/she obtains minimum Grade D in at least five subjects(excluding the 6th additional subject) as per the Scheme of Studies and grades in the subjects under Scholastic Area B and coscholastic areas.

- (ii) A candidate who fails to obtain minimum Grade D in the five subjects (excluding 6th additional subject) under Scholastic Area A at one or all the chances of Improvement of Performance shall be treated to have not qualified the examination and shall be required to reappear in all the subjects at the subsequent examination to be held in March next year as per syllabi and courses laid down for Summative Assessment II, for the examination concerned, in order to qualify the examination. The candidates' grades obtained in Formative Assessments and Summative Assessment I obtained in the Main examination shall be carried over till all the chances of Improvement Performance.
- (iii) A candidate who fails to obtain minimum grade D in the five subjects(excluding 6th additional subject) under Scholastic Area A at the Secondary School Examination conducted by the Board shall be provisionally admitted to Class XI till he takes in subsequent first chance Improvement of Performance to be held in that year. His admission shall be treated as cancelled if he fails to obtain minimum Grade D in the five subjects(excluding the 6th additional subject) under Scholastic Area A at the first chance Improvement of Performance .
- (iv) A candidate who fails to obtain minimum grade D in the five subjects(excluding 6th additional subject) under Scholastic Area A at the Secondary School Examination conducted by the Senior Secondary School affiliated to the Board shall be provisionally admitted to Class XI till he takes in the Improvement of Performance examination to be held in that year. His/her admission shall be treated as cancelled if he/she fails to obtain minimum Grade D in the five subjects(excluding the 6th additional subject) under Scholastic Area A

19. ADDITIONAL SUBJECT(S)

(i) A candidate who has obtained minimum Grade D in at least five subjects as per the Scheme of Studies and a Qualifying Certificate at the Secondary School Examination conducted by the Board may offer an additional subject as a private candidate provided the additional subject is provided in the Scheme of Studies and is offered within six years of passing the examination of the Board. No exemption from time limit will be given after six years. Facility to appear in additional subject will be available at the annual examination only.

20. UPGRADING OF PERFORMANCE - SECONDARY EXAMINATION

(i) A candidate who has obtained minimum Grade D and a Qualifying Certificate at the Secondary School Examination conducted by the Board may reappear at the examination for upgrading of performance, in the main examination in succeeding year only, provided he/she has not pursued higher studies in the mean time. He/she shall appear as a private candidate. Those reappearing in the whole examination may appear as regular candidates also. The candidates appearing for upgrading of performance in the examination can appear in the subject(s) only in which they have obtained minimum Grade D.

- (ii) A candidate appearing for upgrading of performance shall appear in the syllabus prescribed for summative Assessment II only for the year of examination.
- (iii) Candidates who appear for upgrading of performance shall be issued only Statement of Subject wise Performance reflecting the grades obtained in the said examination.
- (iv) A candidate appearing for upgrading of performance in one or more subjects cannot appear for additional subject simultaneously.

21. PATRACHAR VIDYALAYA CANDIDATES

- (i) Patrachar Vidyalaya Candidates for Secondary School Examination will be required to offer two languages as laid down in the Scheme of Examination but will be allowed to offer Home Science, Commerce in place of Mathematics and Science.
- (ii) Patrachar Vidyalaya Candidates for Secondary School Examination from outside Delhi shall not be allowed to offer subjects involving practical work.

22. EXEMPTION TO SPASTIC, BLIND, DYSLEXIC AND PHYSICALLY HANDICAPPED CANDIDATES

Candidates with visual and hearing impairment, Spastic, Dyslexic, Autistic **and candidates with disabilities as defined in the Persons with Disabilities Act, 1995** have the option of studying one compulsory language as against two. This language should be in consonance with the overall spirit of the three Language Formula prescribed by the Board. Beside one language any four of the following subjects be offered:

Mathematics, Science, Social Science, another language, Music, Painting, Home Science, Introductory Information Technology, Commerce (Elements of Business) & Commerce (Elements of Book Keeping and Accountancy)

23. EXAMINATION BYE-LAWS

Rest of the conditions for appearing in the examination shall be as laid down in the Examination Bye-Laws of the Board from time to time.

3. SCHEME OF STUDIES

3.1 SUBJECT OF STUDIES

The learning areas will include:

(1) and (2) Two Languages out of:

Hindi, English, Assamese, Bengali, Gujrati, Kannada, Kashmiri, Marathi, Malayalam Manipuri, Oriya, Punjabi, Sindhi, Tamil, Telugu, Urdu, Lepcha, Limbu, Bhutia, Sanskrit, Arabic, Persian, French, German, Portuguese, Russian, Spanish, Nepali, Tibetan and Mizo, Tangkhul and Bodo. (Please also refer to notes) (i), (ii) and (iii)

- (3) Mathematics
- (4) Science
- (5) Social Science
- (6) Work Education or Pre-Vocational Education
- (7) Art Education
- (8) Physical and Health Education

3.2 ADDITIONAL SUBJECTS

Students may offer any one of the following as an additional subject:

Language other than the two compulsory languages (offered as subjects of study)

OR

Commerce, Painting, Music, Home Science or Foundation of Information Technology.

NOTES

- (i) It is expected that all the students would have studied three languages upto class VIII. Those students who could not clear the third language in class VIII, and have been promoted to class IX shall be examined by the schools concerned at the end of class IX in the same syllabus and text books as are prescribed for class VIII. Those who are still unable to clear the third language at the end of class IX may be given another opportunity in class X. No student shall be eligible to appear at the Secondary School Examination of the Board at the end of class X unless he/she has cleared the third language.
- (ii) Hindi and English must be two of the three languages to be offered as stated in the note (i) above. Hindi and English must have been studied at least upto class VIII.
- (iii) Hindi and English must be one of the two languages to be studied in class IX and X. Hindi and English can also be offered simultaneously. In Hindi and English, two courses have been provided for class IX and X keeping in view the varying background of the student. A student may either opt Communicative-English (Subject Code 101) or English Language and Literature (Subject Code 184). Similarly, in Hindi, a student may either opt for Hindi A or Hindi B.

3.3 INSTRUCTIONAL TIME

Assuming an academic week consisting of 45 periods of 40 minutes duration each, the broad distribution of periods per week will be as follows:

Subjects	Suggested periods for Class X
Language I	7
Language II	6
Mathematics	7
Science	9
Social Science	9
Work Education or Pre-Vocational Education	3+3*/6
(Please refer to the note on page 109)	
Art Education	2
Physical and Health Education	2

^{*}Time Expected to be spent outside school hours.

Note: While designing the courses it has been presumed that, given margin for vacations, public holidays and other contingencies, a minimum of 30 weeks of teaching time will be available in each session for actual instructional transaction. Accordingly the distribution of periods over units and sub-units has been done which is only suggestive in character. The school, keeping the overall number of periods in each subject/area the same, may assign more or less number of periods to individual units according to their relative importance, if thought necessary. The distribution of marks over each unit (unit wise weightage), is however, prescriptive hence shall remain, unchanged.

3.4 SPECIALADULT LITERACY DRIVE (SALD)

In pursuance of the objectives of National Literacy Mission, Govt. of India, Special Adult Literacy programme has been taken up by the Board from the academic session 1991-92 beginning with classes IX & XI as special measure to remove illiteracy through mass involvement of students. This has been termed as SALD. The SALD has been made an integral part of prescribed curriculum and incorporated in work-education as an essential component. Framework for SALD is given in Appendix 'A'.

3.5 SPECIAL PROVISIONS

3.5.1 Provision for the Patrachar Vidyalaya Candidates

- (a) The Patrachar Vidyalaya candidates are allowed to offer Home Science and Commerce in place of Mathematics and Science.
- (b) The Patrachar Vidyalaya Candidates from outside Delhi are, however, not allowed to offer subjects involving practical work.

3.5.2 Provision for Candidates with Visual and Hearing Impairment

The candidates with visual and hearing impairment have the option of studying one compulsory language as against two. This language should be in correspondence with the overall spirit of the Language Teaching Scheme of the Board on the previous pages. Besides one language, any four of the following subjects may be offered:

Maths, Science, Social Science, Other language

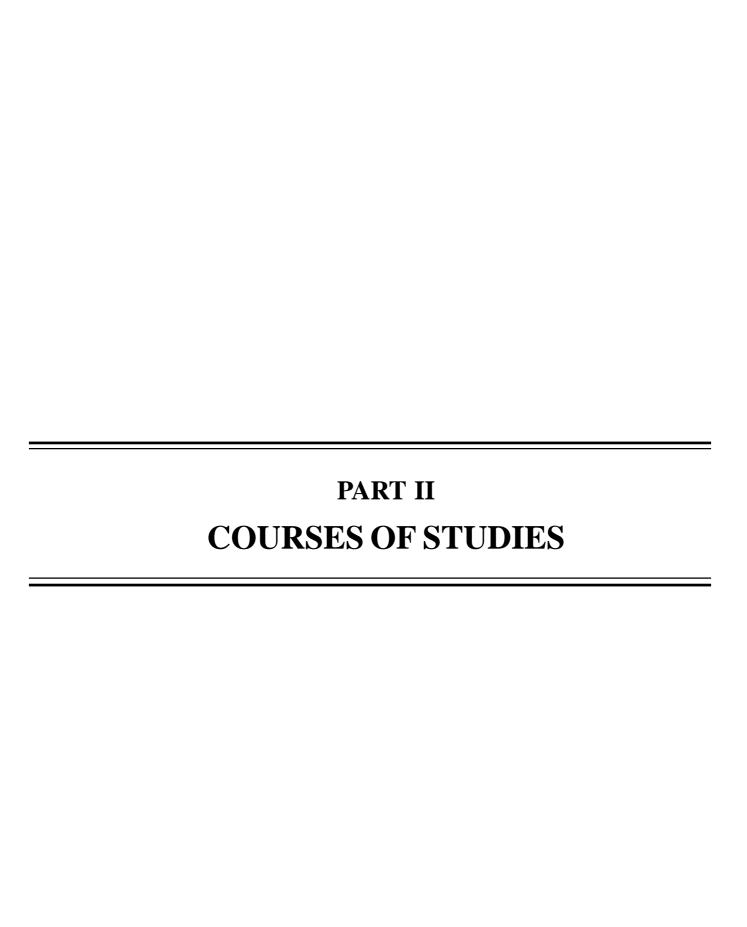
Music, Painting and Home Science.

3.6 MEDIUM OF INSTRUCTION

The medium of instruction in general in all the schools affiliated with the Board shall either be Hindi or English.

RULES FOR CHANGE IN SUBJECT

- (i) No candidate shall be permitted to change his subject of study after passing class IX as the case may be.
- (ii) No candidate shall offer a subject in class X which he has not studied and passed in class IX.
- (iii) Notwithstanding anything contained in the rules above, Chairman shall have the powers to allow a change in subject(s) to avoid undue hardship to the candidate provided such a request for change is made before 30th September.



हिंदी मातृभाषा

नवीं कक्षा में दाखिल होने वाले विद्यार्थी की भाषा शैली और विचार बोध का ऐसा आधार बन चुका होता है कि उसे उसके भाषिक दायरे के विस्तार और वैचारिक समृद्धि के लिए ज़रूरी संसाधन मुहैया कराए जाएँ। माध्यमिक स्तर तक आते-आते विद्यार्थी किशोर हो गया होता है और उसमें बोलने, पढ़ने, लिखने के साथ-साथ आलोचनात्मक दृष्टि विकसित होनेलगती है। भाषा के सौंदर्यात्मक पक्ष, कथात्मकता / गीतात्मकता, अखबारी समझ, शब्द की दूसरी शिक्तयों के बीच अंतर,राजनैतिक चेतना, सामाजिक चेतना का विकास, उसमें बच्चे की अपनी अस्मिता का संदर्भ और आवश्यकता के अनुसार उपयुक्त भाषा-प्रयोग, शब्दों के सुचिंतित इस्तेमाल, भाषा की नियमबद्ध प्रकृति आदि से विद्यार्थी परिचित हो जाता है। इतना ही नहीं वह विभिन्न विधाओं और अभिव्यक्ति की अनेक शैलियों से भी वािकफ़ होता है। अब विद्यार्थी की पढ़ाई आस-पड़ोस,राज्य-देश की सीमा को लाँघते हुए वैश्विक क्षितिज तक फैल जाती है। इन बच्चों की दुनिया में समाचार, खेल, फिल्म तथा अन्य कलाओं के साथ-साथ पत्र-पत्रिकाएँ और अलग-अलग तरह की किताबें भी प्रवेश पा चुकी होती हैं।

इस स्तर पर मातृभाषा हिंदी का अध्ययन साहित्यिक, सांस्कृतिक और व्यावहारिक भाषा के रूप में कुछ इस तरह से हो कि उच्चतर माध्यमिक स्तर तक पहुँचते–पहुँचते यह विद्यार्थियों की पहचान, आत्मविश्वास और विमर्श की भाषा बन सके। प्रयास यह भी होगा कि विद्यार्थी भाषा के लिखित प्रयोग के साथ-साथ सहज और स्वाभाविक मौखिक अभिव्यक्ति में भी सक्षम हो सके।

इस पाठ्यक्रम के अध्ययन से

- (क) विद्यार्थी अगले स्तरों पर अपनी रुचि और आवश्यकता के अनुरूप हिंदी की पढ़ाई कर सकेंगे तथा हिंदी में बोलने और लिखने में सक्षम हो सकेंगे।
- (ख) अपनी भाषा दक्षता के चलते उच्चतर माध्यमिक स्तर पर विज्ञान, समाज विज्ञान और अन्य पाठ्यक्रमों के साथ सहज संबद्धता (अंतर्संबंध) स्थापित कर सकेंगे।
- (ग) दैनिक व्यवहार, आवेदन-पत्र लिखने, अलग-अलग किस्म के पत्र लिखने, तार (टेलिग्राम) लिखने, प्राथिमकी दर्ज कराने इत्यादि में सक्षम हो सकेंगे।
- (घ) उच्चतर माध्यिमक स्तर पर पहुँचकर विभिन्न प्रयुक्तियों की भाषा के द्वारा उनमें वर्तमान अंतरसंबंध को समझ सकेंगे।
- (ड) हिंदी में दक्षता को वे अन्य भाषा-संरचनाओं की समझ विकसित करने के लिए इस्तेमाल कर सकेंगे, स्थानांतिरत कर सकेंगे।

कक्षा 9 व 10 में मातृभाषा के रूप में हिंदी-शिक्षण के उद्देश्य :

- कक्षा आठ तक अर्जित भाषिक कौशलों (सुनना, बोलना, पढ़ना, लिखना और चिंतन) का उत्तरोत्तर विकास।
- सृजनात्मक साहित्य के आलोचनात्मक आस्वाद की क्षमता का विकास।
- स्वतंत्र और मौखिक रूप से अपने विचारों की अभिव्यक्ति का विकास।
- ज्ञान के विभिन्न अनुशासनों के विमर्श की भाषा के रूप में हिंदी की विशिष्ट प्रकृति एवं क्षमता का बोध कराना।

- साहित्य की प्रभावकारी क्षमता का उपयोग करते हुए सभी प्रकार की विविधताओं (राष्ट्रीयताओं, धर्म, लिंग, भाषा) के प्रति सकारात्मक और संवेदनशील रवैये का विकास।
- जाति, धर्म, लिंग, राष्ट्रीयताओं, क्षेत्र आदि से संबंधित पूर्वाग्रहों के चलते बनी रूढ़ियों की भाषिक अभिव्यक्तियों के प्रति सजगता।
- विदेशी भाषाओं समेत गैर हिंदी भाषाओं की संस्कृति की विविधता से पिरचय।
- व्यावहारिक और दैनिक जीवन में विविध किस्म की अभिव्यक्तियों की मौखिक व लिखित क्षमता का विकास।
- संचार माध्यमों (प्रिंट और इलेक्ट्रॉनिक) में प्रयुक्त हिंदी की प्रकृति से अवगत कराना और नए-नए तरीके से प्रयोग करने की क्षमता से परिचय।
- सघन विश्लेषण, स्वतंत्र अभिव्यक्ति और तर्क क्षमता का विकास।
- अमूर्तन की पूर्व अर्जित क्षमताओं का उत्तरोत्तर विकास।
- भाषा में मौजूद हिंसा की संरचनाओं की समझ का विकास।
- मतभेद, विरोध और टकराव की परिस्थितियों में भी भाषा के संवेदनशील और तर्कपूर्ण इस्तेमाल से शांतिपूर्ण संवाद की क्षमता का विकास।
- भाषा की समावेशी और बहुभाषिक प्रकृति के प्रति ऐतिहासिक नज़िरए का विकास।
- शारीरिक और अन्य सभी प्रकार की चुनौतियों का सामना कर रहे बच्चों में भाषिक क्षमताओं के विकास की उनकी अपनी विशिष्ट गति और प्रतिभा की पहचान।

शिक्षण युक्तियाँ

माध्यमिक कक्षाओं में अध्यापक की भूमिका उचित वातावरण के निर्माण में सहायक की होनी चाहिए। भाषा और साहित्य की पढ़ाई में इस बात पर ध्यान देने की ज़रूरत होगी कि

- विद्यार्थी द्वारा की जा रही गलितयों को भाषा के विकास के अनिवार्य चरण के रूप में स्वीकार किया जाना चाहिए जिससे विद्यार्थी अबाध रूप से बिना झिझक लिखित और मौखिक अभिव्यक्ति करने में उत्साह का अनुभव करे। विद्यार्थियों पर शुद्धि का ऐसा दबाव नहीं होना चाहिए कि वे तनावग्रस्त माहौल में पड़ जाएँ। उन्हें भाषा के सहज,कारगर और रचनात्मक रूपों से इस तरह परिचित कराना उचित है कि वे स्वयं सहजरूप से भाषा का सृजन कर सकें।
- गलत से सही दिशा की ओर पहुँचने का प्रयास हो। विद्यार्थी स्वतंत्र और अबाध रूप से लिखित और मौखिक अभिव्यक्ति करे। अगर कहीं भूल होती है तो अध्यापक को अपनी अध्यापन-शैली में परिवतन की आवश्यकता होगी।
- ऐसे शिक्षण-बिंदुओं की पहचान की जाए जिससे कक्षा में विद्यार्थी निरंतर सिक्रय भागीदारी करे और अध्यापक भी इस प्रक्रिया में उनका साथी बने।

- हर भाषा का अपना एक नियम और व्याकरण होता है। भाषा की इस प्रकृति की पहचान कराने में पिरवेशगत और पाठगत संदर्भों का ही प्रयोग करना चाहिए। यह पूरी प्रक्रिया ऐसी होनी चाहिए कि विद्यार्थी स्वयं को शोध कर्ता समझे तथा अध्यापक इसमें केवल निर्देशन करें।
- हिंदी में क्षेत्रीय प्रयोगों, अन्य भाषाओं के प्रयोगों के उदाहरण से यह बात स्पष्ट की जा सकती है कि भाषा अलगाव में नहीं बनती और उसका परिवेश अनिवार्य रूप से बहुभाषिक होता है।
- शारीरिक बाधाग्रस्त विद्यार्थियों के लिए उपयुक्त शिक्षण-सामग्री का इस्तेमाल किया जाए तथा किसी भी प्रकार से उन्हें अन्य विद्यार्थियों से कमतर या अलग न समझा जाए।
- कक्षा में अध्यापक को हर प्रकार की विभिन्नताओं (लिंग, जाति, वर्ग, धर्म) के प्रति सकारात्मक और संवेदनशील वातावरण निर्मित करना चाहिए।
- परंपरा से चले आ रहे मुहावरों, कहावतों (जैसे, रानी रूठेंगी तो अपना सुहाग लेंगी) आदि के ज़िरए विभिन्न प्रकार के पूर्वाग्रहों की समझ पैदा करनी चाहिए और उनके प्रयोग के प्रति आलोचनात्मक दृष्टि विकसित करनी चाहिए।
- मध्य कालीन काव्य की भाषा के मर्म से विद्यार्थी का परिचय कराने के लिए ज़रूरी होगा कि किताबों में आए काव्यांशों की संगीतबद्ध प्रस्तुतियों के ऑडियो-वीडियो कैसेट तैयार किए जाएँ। अगर आसानी से कोई गायक/गायिका मिले तो कक्षा में मध्यकालीन साहित्य के अध्यापन-शिक्षण में उससे मदद ली जानी चाहिए।
- वृत्तचित्रों और फ़ीचर फ़िल्मों को शिक्षण-सामग्री के तौर पर इस्तेमाल करने की ज़रूरत है। इनके प्रदर्शन के क्रम में इन पर लगातार बातचीत के ज़िरए सिनेमा के माध्यम से भाषा के प्रयोग की विशिष्टता की पहचान कराई जा सकती है और हिंदी की अलग-अलग छटा दिखाई जा सकती है।
- कक्षा में सिर्फ एक पाठ्यपुस्तक की भौतिक उपस्थिति से बेहतर यह है शिक्षक के हाथ में तरह-तरह की पाठ्यसामग्री को विद्यार्थी देख सकें और शिक्षक उनका कक्षा में अलग-अलग मौकों पर इस्तेमाल कर सकें।
- भाषा लगातार ग्रहण करने की क्रिया में बनती है, इसे प्रदर्शित करने का एक तरीका यह भी है कि शिक्षक खुद यह सिखा सकें कि वे भी शब्दकोश, साहित्यकोश, संदर्भग्रंथ की लगातार मदद ले रहे हैं। इससे विद्यार्थियों में इनके इस्तेमाल करने को लेकर तत्परता बढ़ेगी। अनुमान के आधार पर निकटतम अर्थ तक पहुँचकर संतुष्ट होनेकी जगह वे अधिकतम अर्थ की खोज करने का अर्थ समझ जाएँगे। इससे शब्दों की अलग-अलग रंगत का पता चलेगा, वे शब्दों के बारीक अंतर के प्रति और सजग हो पाएंगे।

व्याकरण बिंदु

विद्यार्थियों को मातृभाषा के संदर्भ में व्याकरण के विभिन्न पक्षों का परिचय कक्षा 3 से ही मिलने लगता है। हिंदी भाषा में इन पक्षों और हिंदी की अपनी भाषागत विशिष्टताओं की चर्चा पाठ्यपुस्तक और अन्य शिक्षण-सामग्री के समृद्ध संदर्भ में की जानी चाहिए। नीचे कक्षा 6 व 10के लिए कुछ व्याकरणिक बिंदु दिए गए हैं जिन्हें कक्षा या विभिन्न चरणों के क्रम में नहीं रखा गया है।

संरचना और अर्थ के स्तर पर भाषा की विशिष्टताओं की परिधि इन व्याकरिणक बिंदुओं से कहीं अधिक विस्तृत है। वे बिंदु इन विशिष्टताओं का संकेत भर हैं जिनकी चर्चा पाठ के सहज संदर्भ में और बच्चों के आसपास उपलब्ध भाषायी परिवेश को ध्यान में रखते हुए की जानी चाहिए।

कक्षा 6 से 10 तक के लिए कुछ व्याकरण बिंदु

- संज्ञा, सर्वनाम, विशेषण, क्रिया, क्रियाविशेषण
- लिंग, वचन, काल
- पदबंध में लिंग और वचन का विशेषण पर प्रभाव
- वाक्य में कर्ता और कर्म के लिंग और वचन का क्रिया पर प्रभाव
- परसर्ग 'ने' का क्रिया पर प्रभाव
- अकर्मक, सकर्मक, द्विकर्मक, प्रेरणार्थक क्रिया
- सरल, संयुक्त, मिश्र वाक्य
- कर्तृवाच्य, कर्मवाच्य
- समुच्चयबोधक शब्द और अन्य-अविकारी शब्द
- पर्यायवाची, विलोम, समास, अनेकार्थी, श्रुतिसमभिन्नार्थक शब्द, मुहावरे

फॉरमैटिव सुनने व बोलने की योग्यताएँ

श्रवण (सुनना)

- वर्णित या पठित सामग्री, वार्ता, भाषण, परिचर्चा, अथवा वार्तालाप, वाद-विवाद, कविता-पाठ आदि का सुनकर अर्थ ग्रहण करना, मूल्यांकन करना और अभिव्यक्ति के ढंग को जानना।
- वक्तव्य के भाव, विनोद, व उसमें निहित संदेश, व्यंग आदि को समझना
- वैचारिक मतभेद होने पर भी वक्ता की बात को ध्यानपूर्वक, धैर्यपूर्वक व शिष्टाचारानुकल प्रकार से सुनना व वक्ता के दृष्टिकोण को समझना
- ज्ञार्नाजन, मनोरंजन व प्रेरणा ग्रहण करने हेतु सुनना
- वक्तव्य का आलोचनात्मक विश्लेषण कर सुनकर उसका सार ग्रहण करना

श्रवण (सुनना) का मूल्यांकन

परीक्षक किसी प्रासंगिक विषय पर एक अनुच्छेद का स्पष्ट वाचन करेगा। अनुच्छेद तथ्यात्मक या सुझावात्मक हो सकता है। अनुच्छेद लगभग 150 शब्दों का होना चाहिए। परीक्षक को सुनते–सुनते परीक्षार्थी अलग कागज़ पर दिए हुए श्रवण बोधन के अभ्यासों को हल कर सकेंगे। अभ्यास रिक्त स्थान पूर्ति, बहुविकल्पी अथवा सत्य /असत्य का चुनाव आदि विधाओं में हो सकते हैं।

वाचन (बोलना)

- बोलते समय भली प्रकार उच्चारण करना गित, लय, आरोह-अवरोह उचित बलाघात व अनुतान सिहत बोलना, सस्वर किवता-वाचन, कथा-कहानी अथवा घटना सुनाना
- आत्मिवश्वास, सहजता व धारा प्रवाह बोलना, कार्यक्रम-प्रस्तुति
- भावों का सिम्मिश्रण जैसे हर्ष, विषाद, विस्मय, आदर आदि को प्रभावशाली रूप से व्यक्त करना भावानुकूल संवाद-वाचन
- औपचारिक व अनौपचारिक भाषा में भेद कर सकने में कुशल होना व प्रतिक्रियाओं को नियंत्रित व शिष्ट भाषा में प्रकट करना
- मौखिक अभिव्यक्ति को क्रमबद्ध, प्रकरण की एकता सिहत व यथासंभव संक्षिप्त रखना
- स्वागत करना, पिरचय करना धन्यवाद देना, भाषण, वाद-विवाद, कृतज्ञता ज्ञापन, संवेदना व बधाई इत्यादि मौखिक कौशलों का उपयोग
- मंच भय से मुक्त होकर प्रभावशाली ढंग से 5, 10 मिनट तक भाषण देना

वाचन (बोलना) का परीक्षण

- चित्रों के क्रम पर आधारित वर्णन : इस भाग में अपेक्षा की जाएगी कि परीक्षार्थी विवरणात्मक भाषा का प्रयोग करें।
- **किसी चित्र का वर्णन :** (चित्र लोगों या स्थानों के हो सकते हैं)।
- िकसी निर्धारित विषय पर बोलना, जिससे वह अपने व्यक्तिगत अनुभव का प्रत्यास्मरण कर सके।
- कोई कहानी सुनाना या किसी घटना का वर्णन करना।

यहाँ इस तथ्य पर बल देना आवश्यक है कि संपूर्ण सत्र के दौरान वाचन कौशलों का मूल्यांकन एक नियमित व सतत प्रक्रिया होनी चाहिए। वार्तालाप कौशलों के मूल्यांकन के लिए एक मापक्रम नीचे दिया गया है। इसमें प्रत्येक कौशल के लिए छात्रों को शून्य से दस के मध्य अंक प्रदान किये जाते हैं परंतु 1,3,5,7,तथा 9 पिट्टकाओं हेतु ही विनिर्दिष्टताएँ स्पष्ट की गई हैं इस मापक्रम का उपयोग करते हुए शिक्षक अपने छात्रों को किसी विशिष्ट पिट्टका में रख सकता है उदाहरणार्थ यदि किसी छात्र के कौशल पिट्टका संख्या 3 व 5 के मध्य स्थित हैं तो उसे 4 अंक प्रदान किये जा सकते हैं विशिष्ट योग्यता वाले छात्रों को 10 अंक भी प्रदान किये जा सकते हैं। छात्रों को वर्ष के प्रारम्भ में ही यह सूचित कर दिया जाना चाहिए कि उनका कक्षा में सहभागिता का मूल्यांकन इस प्रकार किया जाना है।

कौशलों के अंतरण का मूल्यांकन के लिए मापक्रम

	श्रवण (सुनना)	वाचन (बोलना)
1.	विद्यार्थी में परिचित संदर्भों में प्रयुक्त शब्दों और पदों को समझने की सामान्य योग्यता है, किन्तु सुसंबद्ध आशय को नहीं समझ पाता।	शिक्षार्थी केवल अलग-अलग शब्दों और पदों के प्रयोग की योग्यता प्रदर्शित करता है किन्तु एक सुसंबद्ध स्तर पर नहीं बोल सकता।
3.	छोटे सुसंबद्ध कथनों को परिचित संदर्भों में समझने की योग्यता है।	परिचित संदर्भो में केवल छोटे सुसंबद्ध कथनों का सीमित शुद्धता से प्रयोग करता है।
5.	परिचित या अपरिचित दोनों संदर्भो में कथित सूचना को स्पष्ट समझने की योग्यता है। अशुद्धियाँ करता है जिससे प्रेषण में रुकावट आती है।	अपेक्षा.त दीर्घ भाषण में अधिक जटिल कथनों के प्रयोग की योग्यता प्रदर्शित करता है अभी भी कुछ अशुद्धियाँ करता है। जिससे प्रेषण में रुकावट आती है।
7.	दीर्घ कथनों की श्रृंखला को पर्याप्त शुद्धता से समझता है और निष्कर्ष निकाल सकता है।	अपरिचित स्थितियों में विचारों को तार्किक ढंग से संगठित कर धारा प्रवाह रूप में प्रस्तुत कर सकता है। ऐसी गलतियाँ करता है जिनसे प्रेषण में रुकावट नहीं आती।
9.	जटिल कथनों के विचार-बिंदुओं को समझने की योग्यता प्रदर्शित करता है, उद्देश्य के अनुकूल सुनने की कुशलता प्रदर्शित करता है।	उद्देश्य और श्रोता के लिए उपयुक्त शैली को अपना सकता है, केवल मामूली गलतियाँ करता है।

टिप्पणी:

- परीक्षण से पूर्व परीक्षार्थी को तैयारी के लिए कुछ समय दिया जाए।
- विवरणात्मक भाषा में वर्तमान काल का प्रयोग अपेक्षित है।
- निर्धारित विषय परीक्षार्थी के अनुभव संसार के हों, जैसे : कोई चुटकुला या हास्य-प्रसंग सुनाना, हाल में पढ़ी पुस्तक या देखे गए सिनेमा की कहानी सुनाना।
- जब परीक्षार्थी बोलना प्रारंभ कर दे तो परीक्षक कम से कम हस्तक्षेप करें।

पठन

पठन क्षमता का मुख्य उद्देश्य ऐसे व्यक्तियों का निर्माण करने में निहित है जो स्वतंत्र रूप से चिन्तन कर सकें तथा जिनमें न केवल अपने स्वयं के ज्ञान का निर्माण की क्षमता हो अपितु वे इसका आत्मावलोकन भी कर सकें।

- सरसरी दृष्टि से पढ़ पाठ का केन्द्रीय विचार ग्रहण कर लेना
- एकाग्र चित्त हो एक अभीष्ट गति के साथ मौन पठन करना
- पठित सामग्री पर अपनी प्रतिक्रिया प्रकट कर सकना।

- भाषा, विचार एवं शैली की सराहना कर सकना।
- साहित्य के प्रति अभिरुचि का विकास करना।
- संदर्भ के अनुसार शब्दों के अर्थ-भेदों को पहचान लेना।
- किसी विशिष्ट उद्देश्य को ध्यान में रखते हुए तत्सम्बन्धी विशेष स्थल को पहचान लेना
- पठित सामग्री के विभिन्न अंशों का परस्पर संबंध समझना।
- पठित अनुच्छेदों के शीर्षक एवं उपशीर्षक देना
- कविता के प्रमुख उपादान तुक, लय, यित आदि से परिचित होना।

टिप्पणी:- पठन के लिए सामाजिक, सांस्कृतिक, प्राकृतिक, कलात्मक मनोवैज्ञानिक, वैज्ञानिक तथा खेल-कूद और मनोरंजन संबंधी साहित्य के सरल अंश चुने जाएँ।

लिखने की योग्यताएँ

- लिपि के मानक रूप का ही व्यवहार करना।
- विराम-चिन्हों का सही प्रयोग करना।
- लेखन के लिए सिक्रय (व्यवहारोपयोगी) शब्द भण्डार की वृद्धि करना।
- प्रभावपूर्ण भाषा तथा लेखन-शैली का स्वाभाविक रूप से प्रयोग करना।
- उपयुक्त अनुच्छेदों में बाँटकर लिखना।
- प्रार्थना पत्र, निमंत्रण पत्र, बधाई पत्र, संवेदना पत्र, आदेश पत्र, आदि लिखना, तार लिखना और विविध प्रपत्रों को भरना ।
- विविध स्रोतों से आवश्यक सामग्री एकत्र कर अभीष्ट विषय पर निबन्ध लिखना।
- देखी हुई घटनाओं का वर्णन करना और उन पर अपनी प्रतिक्रिया प्रकट करना।
- पढ़ी हुई कहानी को संवाद में पिरवर्तित करना और संवाद को कहानी में।
- समारोहों और गोष्ठियों की सूचना और प्रतिवेदन तैयार करना।
- सार, संक्षेपीकरण, भावार्थ लिखना।
- गद्य एवं पद्य अवतरणों की व्याख्या लिखना।
- स्वानुभूत विचारों और भावनाओं का स्पष्ट, सहज और प्रभावशाली ढंग से अभिव्यक्त करना।
- क्रमबद्धता और प्रकरण की एकता बनाए रखना।
- अभिव्यक्ति में सौष्ठव एवं संक्षिप्तता का ध्यान रखना।
- लिखने में मौलिकता और सर्जनात्मकता लाना।

रचनात्मक अभिव्यक्ति

• वाद-विवाद

विषय - शिक्षक विषय का चुनाव स्वयं करें।

आधार बिंदु – तार्किकता, भाषण कला, अपनी बात अधिकारपूर्वक कहना।

• **कवि सम्मेलन** पाठ्यपुस्तक में संकलित कविताओं के आधार पर कविता पाठ

या

मौलिक कविताओं की रचना कर कवि सम्मेलन या अंत्याक्षर

आधार बिंदु:-

- अभिव्यक्ति
- गति, लय, आरोह-अवरोह सहित कविता वाचन
- मंच पर बोलने का अभ्यास / या मंच भय से मुक्ति
- कहानी सुनाना/कहानी लिखना या घटना का वर्णन / लेखन
 - संवाद भावानुकूल, पात्रानुकूल
 - घटनाओं का क्रमिक विवरण
 - प्रस्तुतीकरण
 - उच्चारण
- परिचय देना और परिचय लेना पाठ्य पुस्तक के पाठों से प्रेरणा लेते हुए आधुनिक तरीके से किसी नए मित्र से संवाद स्थापित करते हुए अपना परिचय सरल शब्दों में देना तथा उसके विषय में जानकारी प्राप्त करना।
- अभिनय कला पाठों के आधार पर विद्यार्थी अपनी अभिनय प्रतिभा का प्रदर्शन कर भाषा में संवादों की अदायगी का प्रभावशाली प्रयोग कर सकते हैं, नाटक एक सामूहिक क्रिया है । अत: नाटक के लेखन, निर्देशन संवाद, अभिनय, भाषा व उद्देश्य इत्यादि को देखते हुए शिक्षक स्वयं अंकों का निर्धारण कर सकता है ।
- आशुभाषण- छात्रों की अनुभव परिधि से संबंधित विषय।
- सामृहिक चर्चा- छात्रों की अनुभव परिधि से संबंधित विषय।

मूल्यांकन के संकेत बिंदुओं का विवरण

प्रस्तुतीकरण

- आत्मविश्वास
- हाव भाव के साथ
- प्रभावशाली
- तार्किकता
- स्पष्टता

विषय वस्तु

- विषय की सही अवधारणा
- तर्क सम्मत

भाषा

शब्द चयन व स्पष्टता स्तर और अवसर के अनुकूल हों ।

उच्चारण

- स्पष्ट उच्चारण, सही अनुतान, आरोह अवरोह अधिक बल देना चाहिए ।
 इस अवस्था पर बल दिए जाने योग्य कुछ जीवन मूल्य
 - सच्चाई, आत्म-अनुशासन
 - सहकारिता, सहानुभूति
 - न्याय, समानता
 - पहल, नेतृत्व
 - ईमानदारी, निष्ठा
 - जनतांत्रिकता, देशभक्ति
 - उत्तरदायित्व की भावना

 हिंदी पाठ्यक्रम - 'ए' (कोड सं. - 002) कक्षा-9

संकलित परीक्षा 1 (एस 1) हेतु भार विभाजन (अ	प्रैल-सितम्बर)	कुल भार %
विषयवस्तु	अंक	
अपठित बोध	20	30%
व्याकरण	20	
पाठ्यपुस्तक व पूरकपाठ्यपुस्तक	40	
लेखन	10	
फॉरमैटिव परीक्षा(एफ-1 व एफ 2)		20%
कुल भार		50%

संकलित परीक्षा 2 (एस 2) हेतु भार विभाजन	(अक्टूबर– मार्च)	कुल भार %
विषयवस्तु	अंक	
अपठित बोध	20	30%
व्याकरण	20	
पाठ्यपुस्तक व पूरकपाठ्यपुस्तक	40	
लेखन	10	
फॉरमैटिव परीक्षा(एफ-3 व एफ 4)		20%
कुल भार		50%

टिप्पणी:

1. संकलित परीक्षाओं का कुल भार 60 प्रतिशत तथा फॉरमैटिव परीक्षाओं का कुल भार 40 प्रतिशत होगा। फॉरमैटिव परीक्षाओं के 40 प्रतिशत में से प्रत्येक सत्र में 5 प्रतिशत भाग(संपूर्ण वर्ष में 10 प्रतिशत) श्रवण व वाचन कौशलों के परीक्षण हेतु आरक्षित होगा। शेष 30 प्रतिशत फॉरमैटिव मूल्यांकन, पाठ्यचर्या के अन्य अंगों जैसे पठन, लेखन, व्याकरण, पाठ्यपुस्तक व पूरक पाठ्यपुस्तक, पर आधारित होगा। इसमें बोलने, सुनने, लिखने व बोध पर आधारित मौखिक, लिखित अथवा कार्यकलापों पर आधारित परीक्षण किया जा सकता है।

2. संकलित परीक्षा एक (एस-1) 90 अंकों की होगी। 90 अंकों को मूल्यांकन के पश्चात 30 अंकों में से परिवर्तित कर लिया जाएगा तदुपरांत ग्रेड का निर्धारण किया जाएगा तथा संकलित परीक्षा दो (एस-2) 90 अंकों की होगी व 90 अंकों को मूल्यांकन के पश्चात 30 अंकों में से परिवर्तित करने के उपरांत ग्रेड का निर्धारण किया जाएगा।

संकलित परीक्षाओं हेतु विभाजन

खण्ड	विभाग	अंक	कुल अंक
क.	1. अपठित गद्यांश—बोध	5 X 2=10	20
	2. अपठित पद्यांश—बोध	5 X 2=10	
ख.	व्याकरण	5 X 4=20	20
ग.	पाठ्यपुस्तक – क्षितिज भाग–1	30	40
	पूरकपाठ्यपुस्तक – कृतिका भाग–1	10	
ঘ.	लेखन	10	10

कक्षा नौवीं हिन्दी 'अ'- संकलित परीक्षाओं हेतु परीक्षा विनिर्देशन 2010-2011

खण्ड क - अपठित बोध

प्रश्न संख्या 1-4

20

- 1. दो अपठित गद्यांश (100 से 150 शब्द)
- 2. दो अपठित काव्यांश (100 से 150 शब्द)

उपर्युक्त गद्यांश व पद्यांश पर शीर्षक का चुनाव, विषय-वस्तु का बोध, भाषिक बिंदु/संरचना आदि पर **चार** प्रश्न पूछे जाएँगे प्रत्येक प्रश्न के **पाँच** बहुविकल्पी भाग होंगे तथा प्रत्येक भाग का **एक अंक** होगा ।

खण्ड-ख: व्यावहारिक व्याकरण

प्रश्न संख्या 5-9

20

व्याकरण के लिए निर्धारित विषयों पर विषय-वस्तु का बोध, भाषिक बिंदु/संरचना आदि पर **पाँच** प्रश्न पूछे जाएँगे। प्रत्येक प्रश्न **4 अंक** का होगा।

खण्ड-ग : पाठ्यपुस्तक व पूरक पाठ्यपुस्तक क्षितिज भाग-1 व कृतिका भाग-1

प्रश्न संख्या 10-13

प्रश्न संख्या 10

क्षितिज से निर्धारित पाठों में से कोई एक गद्यांश दिया जाएगा (विकल्प सिंहत) तथा इस पर शीर्षक का चुनाव, विषय-वस्तु का बोध, भाषिक बिंदु/संरचना आदि पर एक प्रश्न पूछा जाएगा तथा इस प्रश्न के पाँच बहुविकल्पी भाग होंगे तथा प्रत्येक भाग का एक अंक होगा।

प्रश्न संख्या 11

इस प्रश्न के **पाँच** भाग होंगे। प्रत्येक भाग **लघुउत्तरीय** प्रकार का होगा तथा प्रत्येक **भाग दो अंक** का होगा। सभी प्रश्न क्षितिज से निर्धारित गद्य पाठों के आधार पर होंगे तथा यह छात्रों की उच्च चिंतन व मनन क्षमताओं का आकलन करने हेतु पूछे जाएँगे। इन प्रश्नों का कुल भार **दस अंक** होगा (2**X**5)

प्रश्न संख्या 12

क्षितिज से निर्धारित कविताओं में से **कोई एक** काव्यांश दिया जाएगा (विकल्प सिंहत) तथा इस पर पाँच अति लघुउत्तरीय प्रश्न अथवा तीन लघुउत्तरीय प्रश्न पूछे जाएँगे। इन प्रश्नों का कुल भार पाँच अंक होगा। यह छात्रों की काव्य के बोध व उनकी काव्य पर स्वयं की सोच की परख करने हेतु पूछे जाएँगे। (5)

प्रश्न संख्या 13

इस प्रश्न के पाँच भाग होंगे/क्षितिज से निर्धारित कविताओं के आधार पर लघुउत्तरीय / अतिलघुउत्तरीय प्रश्न पूछे जाएँगे। प्रत्येक भाग दो अंक का होगा। प्रश्नों का आधार छात्रों का काव्य बोध परखने पर होगा। इस प्रश्न के कुल अंक **दस** होंगे। (2**X**5= 10 अंक)

प्रश्न संख्या 14

पूरक पुस्तक 'कृतिका' के निर्धारित पाठों पर आधारित दो में से एक निबंधात्मक प्रश्न पूछा जाएगा। इस प्रश्न का कुल भार **चार** अंक होगा । ये प्रश्न छात्रों के पाठ पर आधारित अनुभवों व उनकी संवेदनशीलता को परखने के लिए होंगे । (4 अंक)

प्रश्न संख्या 15

पूरक पुस्तक 'कृतिका' के निर्धारित पाठों पर आधारित चार में से तीन लघूत्तरात्मक प्रश्न पूछे जाऐगें। इन प्रश्नों का कुल भार **छ: अंक** होगा। यह प्रश्न पाठ की समझ व उनकी सहज अभिव्यक्ति की क्षमता पर आधारित होगा। (2**X**3=6 अंक)

खण्ड-घ : लेखन

प्रश्न संख्या 16-17 (10)

प्रश्न संख्या 16

इस प्रश्न में संकेत बिन्दुओं पर आधारित समसामियक एवं व्यावहारिक जीवन से जुड़े हुए विषयों पर **80 से 100** शब्दों में तीन में से किसी **एक** विषय पर अनुच्छेद लिखने के लिए कहा जाएगा । यह अनुच्छेद विभिन्न विषयों और संदर्भों पर छात्रों के तर्कसंगत विचार **प्रकट** करने की क्षमता को परखने के लिए होंगे । (5 अंक)

प्रश्न संख्या 17

इस प्रश्न में **औपचारिक/अनौपचारिक** विषयों में से किसी एक विषय पर पत्र लिखने के लिए कहा जाएगा। यह प्रश्न अभिव्यक्ति की क्षमता पर केन्द्रित होगा।

कक्षा नौवीं हिन्दी 'अ'- संकलित एवं फॉरमैटिव परीक्षाओं हेतु पाठ्यक्रम का विभाजन

क्रम॰ स॰	क्रम० पाठ्य पुस्तक स०		प्रथम सत्र ल से सित	म्बर)	द्वितीय सत्र (अक्तूबर से मार्च)		
क्षिति ज गद्य	। भाग-1 खण्ड	FA 1 10	FA2 10	SA I 20	FA3 10	FA4 10	SA II 40
1	प्रेमचंद-दो बैलों की कथा	1		1			
2	राहुल सांकृत्यायन –ल्हासा की ओर	1		1			
3	श्यामचरण दुबे-उपभोक्तावाद की संस्कृति		1	1			
4	जाबिर हुसैन–साँवले सपनों की याद		1	1			
5	चपला देवी-नाना साहब की पुत्री देवी मैना को भस्म कर दिया गया				✓		✓
6	हरिशंकर परसाई- प्रेमचंद के फटे जूते				1		1
7	महादेवी वर्मा-मेरे बचपन के दिन					1	1
8	हजा़री प्रसाद द्विवेदी–एक कुत्ता और एक मैना					1	1
	काव्य खंड	FA 1 10	FA2 10	SA I 20	FA3 10	FA4 10	SA II 40
9	कबीर-साखियाँ एवं सबद	1		1			
10	ललह्मद-वाख	1		1			
11	रसखान-सवैये		1	1			

		FA 1 10	FA2 10	SA I 20	FA3 10	FA4 10	SA II 40
12	माखनलाल चतुर्वेदी-कैदी और कोकिला		1	1			
13	सुमित्रानंदन पंत-ग्राम श्री		1	1			1
14	केदारनाथ अग्रवाल-चंद्र गहना से लौटती बेर				/		1
15	सर्वेश्वर दयाल सक्सेना-मेघ आए				1		1
16	चंद्रकांत देवताले- यमराज की दिशा					1	✓
17	राजेश जोशी-बच्चे काम पर जा रहे हैं					\	1
कृतिव	न	FA 1 10	FA2 10	SA I 20	FA3 10	FA4 10	SA II 40
1	इस जल प्रलय में -फणीश्वरनाथ रेणु	1		1			
2	मेरे संग की औरतें-मृदुला गर्ग		1	1			
3	रीढ़ की हड्डी- जगदीश चन्द्र माथुर				✓		✓
4	माटी वाली-विद्या सागर नौटियाल					1	1
5	किस तरह आखिरकार मैं हिन्दी में आया- शमशेर बहादुर सिंह					1	1

1	पाठ्य पुस्तक	प्रथम सत्र		द्वितीय सत्र			
स०		(अप्रै	ल से सित	म्बर)	(अक्तूबर से मार्च)		र्चि)
	व्याकरण	FA 1 10	FA2 10	SA I 20	FA3 10	FA4 10	SA II 40
1	शब्द निर्माण–	✓		✓	✓		✓
	उपसर्ग (2 अंक)						
	प्रत्यय (2 अंक)						
	समास (4 अंक)						
	(एस.ए में 2 अंक)						
2	संज्ञा		1	1	✓		1
	(एस-1-3 अंक)						
	(एस-2-2 अंक)						
	कारक- 2 अंक		✓	1			
3	सर्वनाम		1	1		1	✓
	(एस-1-3 अंक)						
	(एस-2-2 अंक)						
4	मुहावरे		1	1			
	(4 अंक)						
6	लिंग और वचन का विशेषण पर				✓		1
	प्रभाव (2 अंक)						
	परसर्ग 'ने' का						
	क्रिया पर प्रभाव						
	(2 अंक)						
7	विलोम शब्द (2 अंक)					✓	✓
	श्रुतिसमभिन्नार्थक (2 अंक)						
	(४ अक्र) पर्यायवाची शब्द						
	(2 अंक)						

पुस्तकें

- 1. पाठ्य पुस्तक क्षितिज भाग-1
- 2. पूरक पुस्तक कृतिका-भाग-1

टिप्पणी:

- 1. फॉरमैटिव मूल्यांकन का अभिप्राय अधिगम के मूल्यांकन से है। इसलिए विद्यालय उपर्युक्त विभाजन का अपनी सुविधानुसार उपयोग कर सकते हैं।
- 2. फॉरमैटिव मूल्यांकन से संबंधित सभी कार्यकलाप जैसे विभिन्न प्रकार के शैक्षिक खेल, पहेली, प्रतियोगिता, परियोजना (Project), भूमिका निर्वहन (Roleplay), कहानी लेखन, नाट्य रचनांतरण (Dramatisation), आदि **कक्षा में** अथवा विद्यालय में करवाये जाने वाले कार्यकलाप हैं। यदि कोई ऐसा कार्यकलाप है जिसमें विद्यालय से बाहर जाकर कार्य करने की आवश्यकता पड़ती है तो ऐसी स्थिति में यह कार्य शिक्षक के पर्यवेक्षण व मार्गदर्शन में होना चाहिए।

हिन्दी पाठ्यक्रम - 'ए' (कोड सं. - 002) कक्षा - 10

संकलित परीक्षा 1 (एस 1) हेतु भार विभाजन (कुल भार %	
विषयवस्तु	अंक	
अपठित बोध	20	30%
व्याकरण	20	
पाठ्यपुस्तक व पूरकपाठ्यपुस्तक	40	
लेखन	10	
फॉरमैटिव परीक्षा(एफ-1 व एफ 2)		20%
कुल भार		50%

संकलित परीक्षा 2 (एस 2) हेतु भार विभाजन (कुल भार %	
विषयवस्तु	अंक	
अपठित बोध	20	30%
व्याकरण	20	
पाट्यपुस्तक व पूरकपाट्यपुस्तक	40	
लेखन	10	
फॉरमैटिव परीक्षा(एफ-3 व एफ 4)		20%
कुल भार		50%

टिप्पणी:

1. संकलित परीक्षाओं का कुल भार 60 प्रतिशत तथा फॉरमैटिव परीक्षाओं का कुल भार 40 प्रतिशत होगा। फॉरमैटिव परीक्षाओं के 40 प्रतिशत में से प्रत्येक सत्र में 5 प्रतिशत भाग(संपूर्ण वर्ष में 10 प्रतिशत) श्रवण व वाचन कौशलों के परीक्षण हेतु आरक्षित होगा। शेष 30 प्रतिशत फॉरमैटिव मूल्यांकन, पाठ्यचर्या के अन्य अंगों जैसे पठन, लेखन, व्याकरण, पाठ्यपुस्तक व पूरक पाठ्यपुस्तक, पर आधारित होगा। इसमें बोलने, सुनने, लिखने व बोध पर आधारित मौखिक, लिखित अथवा कार्यकलापों पर आधारित परीक्षण किया जा सकता है।

2. संकलित परीक्षा एक (एस-1) 90 अंकों की होगी। 90 अंकों को मूल्यांकन के पश्चात 30 अंकों में से परिवर्तित कर लिया जाएगा तदुपरांत ग्रेड का निर्धारण किया जाएगा तथा संकलित परीक्षा दो (एस-2) 90 अंकों की होगी व 90 अंकों को मूल्यांकन के पश्चात 30 अंकों में से परिवर्तित करने के उपरांत ग्रेड का निर्धारण किया जाएगा।

संकलित परीक्षाओं हेतु विभाजन

खण्ड	विभाग	अंक	कुल अंक
क.	1.अपठित गद्यांश—बोध	5 X 2=10	20
	2.अपठित पद्यांश—बोध	5 X 2=10	
ख.	व्याकरण	5 X 4=20	20
ग.	पाठ्यपुस्तक क्षितिज भाग-2	30	40
	पूरकपाठ्यपुस्तक कृतिका भाग–2	10	
घ.	लेखन	10	10

कक्षा दसवीं हिन्दी 'अ'- संकलित परीक्षाओं हेतु परीक्षा विनिर्देशन 2010-2011

खण्ड-क: अपठित बोध

प्रश्न संख्या 1-4

20

- 1. दो अपठित गद्यांश (100 से 150 शब्दों के)
- 2. दो अपठित काव्यांश (100 से 150 शब्दों के)

उपर्युक्त गद्यांश व पद्यांश पर शीर्षक का चुनाव, विषय-वस्तु का बोध, भाषिक बिंदु/संरचना आदि पर **बहुविकल्पी** प्रकार के **चार** प्रश्न पृछे जाएँगे प्रत्येक प्रश्न के **पाँच** भाग होंगे तथा प्रत्येक भाग का **एक अंक** होगा ।

खण्ड-ख : व्यावहारिक व्याकरण

प्रश्न संख्या 5-9

व्याकरण के लिए निर्धारित विषयों पर विषय-वस्तु का बोध, भाषिक बिंदु/संरचना आदि पर **पाँच** प्रश्न पूछे जाएँगे। प्रत्येक प्रश्न **4 अंक** का होगा।

खण्ड-ग : पाठ्यपुस्तक व पूरक पाठ्यपुस्तक क्षितिज भाग-2 व कृतिका भाग-2

प्रश्न संख्या 10-13

प्रश्न संख्या 10

क्षितिज से निर्धारित पाठों में से कोई एक गद्यांश दिया जाएगा (विकल्प सिंहत) तथा इस पर शीर्षक का चुनाव, विषय-वस्तु का बोध, भाषिक बिंदु/संरचना आदि पर एक प्रश्न पूछा जाएगा तथा इस प्रश्न के पाँच बहुविकल्पी भाग होंगे तथा प्रत्येक भाग का एक अंक होगा।

प्रश्न संख्या 11

इस प्रश्न के **पाँच** भाग होंगे। प्रत्येक भाग **लघुउत्तरीय** प्रकार का होगा तथा प्रत्येक **भाग दो अंक** का होगा। सभी प्रश्न क्षितिज से निर्धारित गद्य पाठों के आधार पर होंगे तथा यह छात्रों की उच्च चिंतन व मनन क्षमताओं का आकलन करने हेतु पूछे जाएँगे। इन प्रश्नों का कुल भार **दस अंक** होगा (2X5)

प्रश्न संख्या 12

क्षितिज से निर्धारित कविताओं में से **कोई एक** काव्यांश दिया जाएगा (विकल्प सिहत) तथा इस पर पाँच अति लघुउत्तरीय प्रश्न अथवा तीन लघुउत्तरीय प्रश्न पूछे जाएँगे। इन प्रश्नों का कुल भार पाँच अंक होगा। यह छात्रों की काव्य के बोध व उनकी काव्य पर स्वयं की सोच की परख करने हेतु पूछे जाएँगे। (5)

प्रश्न संख्या 13

इस प्रश्न के पाँच भाग होंगे क्षितिज से निर्धारित कविताओं के आधार पर लघुउत्तरीय / अतिलघुउत्तरीय प्रश्न पूछे जाएँगे। प्रत्येक भाग दो अंक का होगा। प्रश्नों का आधार छात्रों का काव्य बोध परखने पर होगा । इस प्रश्न के कुल अंक **दस** होंगे। (2**X**5=10)

प्रश्न संख्या 14

पूरक पुस्तक 'कृतिका' के निर्धारित पाठों पर आधारित दो में से एक निबंधात्मक प्रश्न पूछा जाएगा। इस प्रश्न का कुल भार **चार** अंक होगा । यह प्रश्न छात्रों के पाठ पर आधारित अनुभवों व उनकी संवेदनशीलता को परखने के लिए होंगे । (4 अंक)

प्रश्न संख्या 15

पूरक पुस्तक 'कृतिका' के निर्धारित पाठों पर आधारित चार में से तीन लघूत्तरात्मक प्रश्न पूछे जाएँगे। इस प्रश्न का कुल भार **छ:** अंक होगा। यह प्रश्न पाठ की समझ व उनकी सहज अभिव्यक्ति की क्षमता पर आधारित होगा। (2**X**3=6 अंक)

खण्ड-घ : लेखन

प्रश्न संख्या 16-17 (10)

प्रश्न संख्या 16

इस प्रश्न में संकेत बिन्दुओं पर आधारित समसामयिक एवं व्यावहारिक जीवन से जुड़े हुए विषयों पर **80 से 100** शब्दों में **तीन** में से किसी **एक** विषय पर अनुच्छेद लिखने के लिए कहा जाएगा । यह अनुच्छेद विभिन्न विषयों और संदर्भों पर छात्रों के तर्कसंगत विचार प्रकट करने की क्षमता को परखने के लिए होंगे । (5 अंक)

प्रश्न संख्या 17

इस प्रश्न में **औपचारिक/अनौपचारिक** विषयों में से किसी एक विषय पर पत्र लिखने के लिए कहा जाएगा। यह प्रश्न अभिव्यक्ति की क्षमता पर केन्द्रित होगा।

कक्षा दसवीं हिन्दी 'अ'- संकलित एवं फॉरमैटिव परीक्षाओं हेतु पाठ्यक्रम का विभाजन

क्रम॰ पाठ्य पुस्तक स॰		प्रथम सत्र (अप्रैल से सितम्बर)			द्वितीय सत्र (अक्तूबर से मार्च)		
	ज भाग−2 खण्ड	FA 1 10	FA2 10	SA I 20	FA3 10	FA4 10	SA II 40
10	स्वयं प्रकाश– नेताजी का चश्मा	1		1			
11	रामवृक्ष बेनीपुरी- बालगोबिन भगत	✓		1			
12	यशपाल-लखनवी अंदाज		1	1			
13	सर्वेश्वर दयाल सक्सेना-मानवीय करूणा की दिव्य चमक		√	✓			
14	मन्नू भंडारी-एक कहानी यह भी				1		✓
15	महावीर प्रसाद द्विवेदी-स्त्री-शिक्षा के विरोधी कुतर्कों का खंडन				1		✓
16	यतींद्र मिश्र-नौबत खाने में इबादत					1	1
17	भदंत आनंद कौसल्यायन- संस्कृति					1	1
	काव्य खंड	FA 1 10	FA2 10	SA I 20	FA3 10	FA4 10	SA II 40
1	सूरदास-ऊधौ, तुम हौ अति बड़भागी	√		✓			
		FA 1 10	FA2 10	SA I 20	FA3 10	FA4 10	SA II 40

2	तुलसी दास- राम-लक्ष्मण- परशुराम संवाद				✓		1
3	देव-पाँयनि नुपुर मंजू बजै	1		1			
4	जयशंकर प्रसाद –आत्मकथ्य		1	✓			
5	सूर्यकांत त्रिपाठी 'निराला'-उत्साह अट नहीं रही है		1	√			
6	नागार्जुन–यह दंतुरित मुसकान, फसल		✓	✓			
7	गिरिजा कुमार माथुर- छाया मत छूना मन				✓		✓
8	ऋतु राज – कन्यादान					1	✓
9	मंगलेश डबराल- संगतकार					/	✓
	कृतिका	FA 1 10	FA2 10	SA I 20	FA3 10	FA4 10	SA II 40
1	शिवपूजन सहाय- माता का आँचल	1		✓			
2	कमलेश्वर-जॉर्ज पंचम की नाक		/	✓			
3	साना-साना हाथ जोड़ि- मधु कांकरिया				1		1
		FA 1 10	FA2 10	SA I 20	FA3 10	FA4 10	SA II 40

					 	,	
4	एही ढैयाँ झुलनी					✓	✓
	हेरानी हो रामा -						
	शिव प्रसाद मिश्र 'रुद्र'						
_							
5	मैं क्यों लिखता					✓	✓
	हूँ-अज्ञेय						
क्रम०	पाठ्य पुस्तक		प्रथम सत्र			द्वितीय सत्र	
स०	, ,	(अर्	ौल से सित	म्बर)	(अ	क्तूबर से म	ार्च)
	व्याकरण	FA 1 10	FA2 10	SA I 20	FA3 10	FA4 10	SA II 40
1	क्रिया-भेद,	✓		✓			
	अकर्मक/सकर्मक,						
	मुख्य क्रिया,						
	सहायक क्रिया,						
	संयुक्त क्रिया						
2	विशेषण (6 अंक)		✓	✓			
	क्रिया विशेषण						
	(6 अंक)						
3	पद-परिचय (5 अंक)				✓		✓
4	वाक्य भेद: रचना				✓		1
	के अनुसार,						
	रचनान्तरण (5 अंक)						
6	वाच्य परिवर्तन					1	✓
	(5 अंक)						
7	अलंकार :					1	✓
	अनुप्रास, यमक,						
	श्लेष, उपमा,						
	रूपक, उत्प्रेक्षा,						
	तथा मानवीकरण						
	(5 अंक)						

पुस्तकें

- 1. पाठ्य पुस्तक क्षितिज भाग-2
- 2. पूरक पुस्तक कृतिका-भाग-2

टिप्पणी:

- 1. फॉरमैटिव मूल्यांकन का अभिप्राय अधिगम के मूल्यांकन से है। इसलिए विद्यालय उपर्युक्त विभाजन का अपनी सुविधानुसार उपयोग कर सकते हैं
- 2. फॉरमैटिव मूल्यांकन से संबंधित सभी कार्यकलाप जैसे विभिन्न प्रकार के शैक्षिक खेल, पहेली, प्रतियोगिता, परियोजना (Project), भूमिका निर्वहन (Roleplay),ए कहानी लेखन, नाट्य रचनांतरण (Dramatisation), आदि **कक्षा** में अथवा विद्यालय में करवाये जाने वाले कार्यकलाप हैं। यदि कोई ऐसा कार्यकलाप है जिसमें विद्यालय से बाहर जाकर कार्य करने की आवश्यकता पड़ती है तो ऐसी स्थिति में यह कार्य शिक्षक के पर्यवेक्षण व मार्गदर्शन में होने चाहिए।

द्वितीय भाषा के रूप में हिंदी

कक्षा IX-X

भारत एक बहुभाषी देश है जिसमें बहुत-सी क्षेत्रीय भाषाएँ रची-बसी हैं। भाषिक और सांस्कृतिक दृष्टि से भिन्न होनेके बावजूद भारतीय परंपरा में बहुत कुछ ऐसा है जो एक दूसरे को जोड़ता है। यही कारण है कि मातृभाषा के रूप में अलग भाषा को पढ़ने वाला विद्यार्थी जब दूसरी भाषा के रूप में हिंदी का चुनाव करता है तो उसके पास अभिव्यक्ति का एक दृढ़ आधार पहली भाषा के रूप में पहले से ही मौजूद होता है। इसीलिए छठी से आठवीं कक्षा में सीखी हुई हिंदी का विकास भी वह तेज़ी से करने लगता है। आठवीं कक्षा तक वह हिंदी भाषा में सुनने, पढ़ने, लिखने और कुछ-कुछ बोलने का अभ्यास कर चुका होता है। हिंदी की बाल पत्रिकाएँ और छिटपुट रचनाएँ पढ़ना भी अब उसे आ गया है। इसीलिए जब वह नवीं, दसवीं कक्षा में हिंदी पढ़ेगा तो जहाँ एक ओर हिंदी भाषा के माध्यम से सारे देश से जुड़ेगा वहीं दूसरी ओर अपने क्षेत्र और परिवेश को हिंदी भाषा के माध्यम से जानने की कोशिश भी करेगा क्योंकि किशोर वय के इन बच्चों के मानसिक धरातल का विकास विश्व-स्तर तक पहुँच चुका होता है।

शिक्षण उद्देश्य

- दैनिक जीवन में हिंदी में समझने-बोलने के साथ-साथ लिखने की क्षमता का विकास करना।
- हिंदी के किशोर-साहित्य, अखबार व पत्रिकाओं को पढ़कर समझ पाना और उसका आनंद उठाने की क्षमता का विकास करना।
- औपचारिक विषयों और संदर्भों में बातचीत में भाग ले पाने की क्षमता का विकास करना।
- हिंदी के जिरये अपने अनुभव संसार को लिखकर सहज अभिव्यक्ति कर पाने में सक्षम बनाना।
- संचार के विभिन्न माध्यमों (प्रिंट और इलेक्ट्रॉनिक) में प्रयुक्त हिंदी के विभिन्न रूपों को समझने की योग्यता का विकास करना।
- कक्षा में बहुभाषिक, बहुसांस्कृतिक संदर्भों के प्रति संवेदनशील सकारात्मक सोच बनाना।
- अपनी मातृभाषा और पिरवेशगत भाषा को साथ रखकर हिंदी की संरचनाओं की समझ बनाना।

शिक्षण युक्तियाँ :

• द्वितीय भाषा के रूप में पढ़ाई जा रही हिंदी भाषा का स्तर पढ़ने और पढ़ाने दोनों ही दृष्टियों से मातृभाषा सीखने की तुलना में कुछ मंथर गित से चलेगा। यह गित धीरे-धीरे बढ़ सके, इसके लिए हिंदी अध्यापकों को बड़े धीरज से अपने अध्यापन कार्यक्रमों को नियोजित करना होगा। किसी भी द्वितीय भाषा में निपुणता प्राप्त करने-कराने का एक ही उपाय है- उस भाषा का लगातार रोचक अभ्यास करना-कराना। ये अभ्यास जितने अधिक रोचक, सिक्रय एवं प्रासंगिक होंगे विद्यार्थियों की भाषिक उपलब्धि भी उतनी ही तेज़ी से हो सकेगी।

मुखर भाषिक अभ्यास के लिए वार्तालाप, रोचक कहानी सुनना-सुनाना, घटना वर्णन, चित्र-वर्णन, संवाद, वाद-विवाद, अभिनय, भाषण प्रतियोगिताएँ, कविता पाठ और अंत्याक्षरी जैसी गतिविधियों का सहारा लिया जा सकता है।

- मध्यकालीन काव्य की भाषा के मर्म से विद्यार्थी का पिरचय कराने के लिए ज़रूरी होगा कि किताबों में आए काव्यांशों की संगीतबद्ध प्रस्तुतियों के ऑडियो-वीडियो कैसेट तैयार किए जाएँ। अगर आसानी से कोई गायक/गायिका मिले तो कक्षा में मध्यकालीन साहित्य के अध्यापन-शिक्षण में उससे मदद ली जानी चाहिए।
- वृत्तचित्रों और फ़ीचर फ़िल्मों को शिक्षण-सामग्री के तौर पर इस्तेमाल करने की ज़रूरत है। इनके प्रदर्शन के क्रम में इन पर लगातार बातचीत के ज़िरए सिनेमा के माध्यम से भाषा के प्रयोग की विशिष्टता की पहचान कराई जा सकती है और हिंदी की अलग-अलग छटा दिखाई जा सकती है।
- कक्षा में सिर्फ एक पाठ्यपुस्तक की भौतिक उपस्थिति से बेहतर यह है शिक्षक के हाथ में तरह-तरह की पाठ्यसामग्री को विद्यार्थी देख सकें और शिक्षक उनका कक्षा में अलग-अलग मौकों पर इस्तेमाल कर सकें।
- भाषा लगातार ग्रहण करने की क्रिया में बनती है, इसे प्रदर्शित करने का एक तरीका यह भी है कि शिक्षक खुद यह सिखा सकें कि वे भी शब्दकोश, साहित्यकोश, संदर्भग्रंथ की लगातार मदद ले रहे हैं। इससे विद्यार्थियों में इनके इस्तेमाल करने को लेकर तत्परता बढ़ेगी। अनुमान के आधार पर निकटतम अर्थ तक पहुँचकर संतुष्ट होने की जगह वे अधिकतम अर्थ की खोज करने का अर्थ समझ जाएँगे। इससे शब्दों की अलग-अलग रंगत का पता चलेगा और उनमें संवेदनशीलता भी बढ़ेगी। वे शब्दों के बारीक अंतर के प्रति और सजग हो पाएँगे।

व्याकरण के बिंदु

कक्षा IX

- वर्ण-विच्छेद, वर्तनी : 🐧 के विभिन्न रूप, बिंदु-चंद्रबिंदु, अर्धचंद्राकार, नुक्ता
- तरह-तरह के पाठों के संदर्भ में शब्दों के अवलोकन द्वारा उपसर्ग, प्रत्यय और समास शब्दों की पहचान।
- वाक्य के स्तर पर पर्यायवाची, विलोम और अनेकार्थी शब्दों का सुचिंतित प्रयोग
- मुहावरों का वाक्यों में प्रयोग और उनके लिए उचित संदर्भ स्थितियों का वर्णन

कक्षा X

- शब्द. पद और पदबंध में अंतर
- मिश्र और संयुक्त वाक्यों की संरचना और अर्थ, वाक्य रूपांतरण
- शब्दों के अवलोकन द्वारा संधि की पहचान, कुछ और उपसर्गों, प्रत्ययों और समास शब्दों की पहचान और उनके अर्थ का अनुमान

- मुहावरों और लोकोक्तियों का अंतर और उनका प्रयोग
- वाक्य के स्तर पर पर्यायवाची, विलोम और अनेकार्थी शब्दों का सुचिंतित प्रयोग

फॉरमैटिव मूल्यांकन

श्रवण (सुनना) सुनने और बोलने की योग्यताएँ

- प्रवाह के साथ बोली जाती हुई हिन्दी को अर्थबोध के साथ समझना। वार्ताओं या संवादों को समझ सकना।
- हिन्दी शब्दों का ठीक उच्चारण कर सकना तथा हिन्दी के स्वाभाविक अनुतान का प्रयोग करना।
- सामान्य विषयों पर बातचीत कर सकना और परिचर्चा में भाग ले सकना।
- हिन्दी कविताओं को उचित लय, आरोह-अवरोह और भाव के साथ पढ़ सकना।
- सरल विषयों पर कुछ तैयारी के साथ दो-चार मिनट का भाषण दे सकना।
- हिन्दी में स्वागत कर सकना, परिचय दे सकना और धन्यवाद दे सकना।
- हिन्दी अभिनय में भाग ले सकना।

श्रवण (सुनना) का मूल्यांकन:- परीक्षक किसी प्रासंगिक विषय पर एक अनुच्छेद का स्पष्ट वाचन करेगा। अनुच्छेद तथ्यात्मक या सुझावात्मक हो सकता है। अनुच्छेद लगभग 150 शब्दों का होना चाहिए। परीक्षक को सुनते-सुनते परीक्षार्थी अलग कागज़ पर दिए हुए श्रवण बोधन के अभ्यासों को हल कर सकेंगे। अभ्यास रिक्त स्थान पूर्ति, बहुविकल्पी अथवा सत्य /असत्य का चुनाव आदि विधाओं में हो सकते हैं।

वाचन (बोलना) का परीक्षण

- चित्रों के क्रम पर आधारित वर्णन : इस भाग में अपेक्षा की जाएगी कि परीक्षार्थी विवरणात्मक भाषा का प्रयोग करें।
- किसी चित्र का वर्णन
 : (चित्र लोगों या स्थानों के हो सकते हैं)।
- िकसी निर्धारित विषय पर बोलना, जिससे वह अपने व्यक्तिगत अनुभव का प्रत्यास्मरण कर सके।
- कोई कहानी सुनाना या किसी घटना का वर्णन करना। यहाँ इस तथ्य पर बल देना आवश्यक है कि संपूर्ण सत्र के दौरान वाचन कौशलों का मूल्यांकन एक नियमित व सतत प्रक्रिया होनी चाहिए। वार्तालाप कौशलों के मूल्यांकन के लिए एक मापक्रम नीचे दिया गया है। इसमें प्रत्येक कौशल के लिए छात्रों को शून्य से दस के मध्य अंक प्रदान किये जाते हैं परंतु 1,3,5,7,तथा 9 पिट्टकाओं हेतु ही विनिर्दिष्टताएँ स्पष्ट की गई है। इस मापक्रम का उपयोग करते हुए शिक्षक अपने छात्रों को किसी विशिष्ट पिट्टका में रख सकता है उदाहरणार्थ यदि किसी छात्र के कौशल पिट्टका संख्या 3 व 5 के मध्य स्थित हैं तो उसे 4 अंक प्रदान किये जा सकते हैं। विशिष्ट योग्यता वाले छात्रों को 10 अंक भी प्रदान किये जा सकते हैं। छात्रों को वर्ष के प्रारम्भ में ही यह सुचित कर दिया जाना चाहिए कि उनका कक्षा में सहभागिता का मूल्यांकन इस प्रकार किया जाना है।

कौशलों के अंतरण के मूल्यांकन के लिए मापक्रम

	श्रवण (सुनना)		वाचन (बोलना)
1.	विद्यार्थी में परिचित संदर्भो में प्रयुक्त शब्दों और पदों को समझने की सामान्य योग्यता है, किन्तु सुसंबद्ध आशय को नहीं समझ पाता।	1.	शिक्षार्थी केवल अलग-अलग शब्दों और पदों के प्रयोग की योग्यता प्रदर्शित करता है किन्तु एक सुसंबद्ध स्तर पर नहीं बोल सकता।
3.	छोटे सुसंबद्ध कथनों को परिचित संदर्भो में समझने की योग्यता है।	3.	परिचित संदर्भो में केवल छोटे सुसंबद्ध कथनों का सीमित शुद्धता से प्रयोग करता है।
5.	परिचित या अपरिचित दोनों संदर्भों में कथित सूचना को स्पष्ट समझने की योग्यता है। अशुद्धियाँ करता है जिससे प्रेषण में रुकावट आती है।	5.	अपेक्षा.त दीर्घ भाषण में अधिक जटिल कथनों के प्रयोग की योग्यता प्रदर्शित करता है अभी भी कुछ अशुद्धियाँ करता है। जिससे प्रेषण में रुकावट आती है।
7.	दीर्घ कथनों की श्रृंखला को पर्याप्त शुद्धता से समझता है और निष्कर्ष निकाल सकता है।	7.	अपरिचित स्थितियों में विचारों को तार्किक ढंग से संगठित कर धारा प्रवाह रूप में प्रस्तुत कर सकता है। ऐसी गलतियाँ करता है जिनसे प्रेषण में रुकावट नहीं आती।
9.	जटिल कथनों के विचार-बिंदुओं को समझने की योग्यता प्रदर्शित करता है, उद्देश्य के अनुकूल सुनने की कुशलता प्रदर्शित करता है।	9.	उद्देश्य और श्रोता के लिए उपयुक्त शैली को अपना सकता है, केवल मामूली गलतियाँ करता है।

टिप्पणी:

- परीक्षण से पूर्व परीक्षार्थी को तैयारी के लिए कुछ समय दिया जाए।
- विवरणात्मक भाषा में वर्तमान काल का प्रयोग अपेक्षित है।
- निर्धारित विषय परीक्षार्थी के अनुभव संसार के हों, जैसे : कोई चुटकुला या हास्य-प्रसंग सुनाना, हाल में पढ़ी पुस्तक या देखे गए सिनेमा की कहानी सुनाना।
- जब परीक्षार्थी बोलना प्रारंभ कर दे तो परीक्षक कम से कम हस्तक्षेप करें।

पठन

पठन क्षमता का मुख्य उद्देश्य ऐसे व्यक्तियों का निर्माण करने में निहित है जो स्वतंत्र रूप से चिन्तन कर सकें तथा जिनमें न केवल अपने स्वयं के ज्ञान का निर्माण की क्षमता हो अपितु वे इसका आत्मावलोकन भी कर सकें।

पढ्ने की योग्यताएँ

- हिन्दी में कहानी, निबंध, यात्रा-वर्णन, जीवनी, पत्र, डायरी आदि को अर्थबोध के साथ पढ़ सकना।
- पाठ्यवस्तु के संबंध में विचार कर सकना और अपना मत व्यक्त कर सकना।

- संदर्भ साहित्य को पढ़कर अपने काम के लायक सूचना एकत्र कर सकना।
- पठित वस्तु का सारांश तैयार कर सकना।

लिखने की योग्यताएँ

- हिन्दी के परिचित और अपरिचित शब्दों की सही वर्तनी लिखना।
- विराम चिह्नों का समुचित प्रयोग कर सकना।
- लिखते हुए व्याकरण- सम्मत भाषा का प्रयोग करना।
- हिन्दी में पत्र, निबंध, संकेतों के आधार पर कहानियाँ, वर्णन, सारांश आदि लिखना।
- हिन्दी से मातृभाषा में और मातृभाषा से हिन्दी में अनुवाद कर सकना।

रचनात्मक अभिव्यक्ति

• वाद-विवाद

विषय - शिक्षक विषय का चुनाव स्वयं करें

आधार बिंदु - तार्किकता, भाषण कला, अपनी बात अधिकारपूर्वक कहना

• कवि सम्मेलन - पाठ्यपुस्तक में संकलित कविताओं के आधार पर कविता पाठ

या

मौलिक कविताओं की रचना कर कवि सम्मेलन या अंत्याक्षरी

आधार बिंदु:-

- अभिव्यक्ति
- गति, लय, आरोह-अवरोह सहित कविता वाचन
- मंच पर बोलने का अभ्यास / या मंच भय से मुक्ति
- कहानी सुनाना/कहानी लिखना या घटना का वर्णन / लेखन
 - संवाद भावानुकूल, पात्रानुकूल
 - घटनाओं का क्रमिक विवरण
 - प्रस्तुतीकरण
 - उच्चारण
- परिचय देना और परिचय लेना पाठ्य पुस्तक के पाठों से प्रेरणा लेते हुए आधुनिक तरीके से किसी नए मित्र से संवाद स्थापित करते हुए अपना परिचय सरल शब्दों में देना तथा उसके विषय में जानकारी प्राप्त करना ।

- अभिनय कला पाठों के आधार पर विद्यार्थी अपनी अभिनय प्रतिभा का प्रदर्शन कर भाषा में संवादों की अदायगी का प्रभावशाली प्रयोग कर सकते हैं, नाटक एक सामूहिक क्रिया है। अत: नाटक के लेखन, निर्देशन संवाद, अभिनय, भाषा व उद्देश्य इत्यादि को देखते हुए शिक्षक स्वयं अंकों का निर्धारण कर सकता है।
- आशुभाषण छात्रों की अनुव्रव परिधि से संबंधित विषय
- सामूहिक चर्चा- छात्रों की अनुग्रव परिधि से संबंधित विषय

मूल्यांकन के संकेत बिंदुओं का विवरण

प्रस्तुतीकरण

- आत्मविश्वास
- हाव भाव के साथ
- प्रभावशाली
- तार्किकता
- स्पष्टता

विषय वस्तु

- विषय की सही अवधारणा
- तर्क सम्मत

भाषा

• अवसर के अनुकूल शब्द चयन व स्पष्टता ।

उच्चारण

• स्पष्ट उच्चारण, सही अनुतान, आरोह अवरोह ।

हिंदी पाठ्यक्रम - 'बी' (कोड सं. - 085) कक्षा - 9

संकलित परीक्षा 1 (एस 1) हेतु भार विभाजन	कुल भार %	
विषयवस्तु	अंक	
अपठित बोध	20	30%
व्याकरण	20	
पाठ्यपुस्तक व पूरकपाठ्यपुस्तक	40	
लेखन	10	
फॉरमैटिव परीक्षा(एफ-1 व एफ 2)		20%
कुल भार		50%

संकलित परीक्षा 2 (एस 2) हेतु भार विभाजन	(अक्टूबर– मार्च)	कुल भार %
विषयवस्तु	अंक	
अपठित बोध	20	30%
व्याकरण	20	
पाठ्यपुस्तक व पूरकपाठ्यपुस्तक	30	
लेखन	10	
फॉरमैटिव परीक्षा (एफ-3 व एफ 4)		20%
कुल भार		50%

टिप्पणी:

1. संकलित परीक्षाओं का कुल भार 60 प्रतिशत तथा फॉरमैटिव परीक्षाओं का कुल भार 40 प्रतिशत होगा। फॉरमैटिव परीक्षाओं के 40 प्रतिशत में से प्रत्येक सत्र में 5 प्रतिशत भाग(संपूर्ण वर्ष में 10 प्रतिशत) श्रवण व वाचन कौशलों के परीक्षण हेतु आरक्षित होगा। शेष 30 प्रतिशत फॉरमैटिव मूल्यांकन, पाठ्यचर्या के अन्य अंगों जैसे पठन, लेखन, व्याकरण, पाठ्यपुस्तक व पूरक पाठ्यपुस्तक, पर आधारित होगा। इसमें बोलने, सुनने, लिखने व बोध पर आधारित मौखिक, लिखित अथवा कार्यकलापों पर आधारित परीक्षण किया जा सकता है।

2. संकलित परीक्षा एक (एस-1) 90 अंकों की होगी। 90 अंकों को मूल्यांकन के पश्चात 30 अंकों में से परिवर्तित कर लिया जाएगा तदुपरांत ग्रेड का निर्धारण किया जाएगा तथा संकलित परीक्षा दो (एस-2) 90 अंकों की होगी व 90 अंकों को मूल्यांकन के पश्चात 30 अंकों में से परिवर्तित करने के उपरांत ग्रेड का निर्धारण किया जाएगा।

संकलित परीक्षाओं हेतु विभाजन

खण्ड	विभाग	अंक	कुल अंक
क.	1. अपठित गद्यांश—बोध	2 X 5=10	20
	2. अपठित पद्यांश—बोध	2 X 5=10	
ख.	व्याकरण	5 X 4=20	20
ग.	पाठ्यपुस्तक स्पर्श भाग-1	30	40
	पूरकपाठ्यपुस्तक संचयन भाग-1	10	
घ.	लेखन	10	10

कक्षा नौवीं हिन्दी 'ब'- संकलित परीक्षाओं हेतु परीक्षा विनिर्देशन 2010-2011

खण्ड क - अपिटत गद्यांश

प्रश्न संख्या 1-4 (20 अंक)

- दो अपठित गद्यांश 100 से 150 शब्द
- दो अपठित काव्यांश 100 से 150 शब्द

उपर्युक्त गद्यांश व पद्यांश पर शीर्षक का चुनाव, विषय-वस्तु का बोध, भाषिक बिंदु/संरचना आदि पर **चार प्रश्न** पूछे जाएँगे प्रत्येक प्रश्न के **पाँच बहुवैकल्पिक** भाग होंगे तथा प्रत्येक भाग का **एक अंक** होगा ।

खण्ड-ख : व्यावहारिक व्याकरण

प्रश्न संख्या 5-9 (20 अंक)

निर्धारित विषयों पर विषय-वस्तु का बोध, भाषिक बिंदु/संरचना आदि पर **पाँच प्रश्न** पूछे जाएँगे। प्रत्येक प्रश्न 4 अंक का होगा।

खण्ड-ग : पाठ्यपुस्तक स्पर्श भाग-1 व पूरक पाठ्यपुस्तक संचयन भाग-1

प्रश्न संख्या 10-16 (40 अंक)

प्रश्न संख्या 10

पाठ्यपुस्तक 'स्पर्श' के निर्धारित पाठों में से कोई **दो** पद्यांश दिए जाएँगे तथा इन पर विषय-वस्तु का बोध, भाषिक बिंदु/संरचना आदि पर बहुवैकित्पिक **पाँच** प्रश्न पूछे जाएँगे तथा इस प्रत्येक प्रश्न के **चार विकल्प** होंगे तथा प्रत्येक भाग का **एक अंक** होगा। छात्रों को कोई **एक** पद्यांश करना होगा। (5 अंक)

प्रश्न संख्या 11

पाठ्यपुस्तक 'स्पर्श' के गद्य पाठों के आधार पर **तीन लघुउत्तरीय** प्रश्न पूछे जाएँगे। इन प्रश्नों का कुल भार नौ अंक होगा (3+3)। छात्रों को कोई **दो प्रश्न** करने होंगे। ये प्रश्न छात्रों की साहित्य को पढ़कर समझ पाने की क्षमता के आकलन पर आधारित होंगे। (6 अंक)

प्रश्न संख्या 12

पाठ्यपुस्तक 'स्पर्श' के निर्धारित पाठों (गद्य) पर **पाँच अंक** का **एक** निबंधात्मक प्रश्न पूछा जाएगा **(विकल्प सहित)**। यह प्रश्न छात्रों की हिंदी के माध्यम से अपने अनुभव को लिखकर सहज अभिव्यक्ति कर पाने की क्षमता का आकलन करने पर आधारित होगा।

प्रश्न संख्या 13

पाठ्यपुस्तक 'स्पर्श' के निर्धारित पाठों (गद्य) में से **दो गद्यांश** दिए जाएँगे तथा इस में से छात्रों को कोई **एक करना होगा**। इस पर **तीन या चार लघुउत्तरीय प्रश्न** पूछे जाएँगे । इन प्रश्नों का कुल भार **पाँच** अंक होगा । यह प्रश्न हिंदी गद्य के संदर्भ में विषय तथा अर्थबोध की क्षमता का आकलन करने पर केंद्रित होंगे। (5 अंक)

प्रश्न संख्या 14

पाठ्यपुस्तक 'स्पर्श' के पद्य पाठों के आधार पर **चार लघुउत्तरीय** प्रश्न पूछे जाएँगे । इन प्रश्नों का कुल भार नौ अंक होगा (3+3+3)। छात्रों को कोई **तीन प्रश्न** करने होंगे । ये प्रश्न किवताओं के विषय , काव्य बोध, अर्थ बोध व सराहना को सरल शब्दों में अभिव्यक्त करने की क्षमता पर आधारित होंगे। **(9 अंक)**

प्रश्न संख्या 15

पूरक पुस्तक 'संचयन' के निर्धारित पाठों में से **तीन** प्रश्न देकर किन्हीं **दो** के उत्तर पूछे जाँऐगे । इन प्रश्नों का कुल भार **छ:** (3+3) अंक होगा । ये प्रश्न पाठ की समझ व उनकी सहज अभिव्यक्ति की क्षमता पर आधारित होंगे।**(6 अंक)**

प्रश्न संख्या 16

पूरक पुस्तक 'संचयन' के निर्धारित पाठों में से **दो** प्रश्न देकर किसी एक का उत्तर पूछा जाएगा । इस प्रश्न का कुल भार **चार** अंक होगा ये छात्रों के अपने अनुभवों व उनकी संवेदनशीलता को परखने के लिए होगा। (4 अंक)

खण्ड-घ : लेखन

प्रश्न संख्या 17-18 (10 अंक)

प्रश्न संख्या 17

इस प्रश्न में संकेत बिन्दुओं पर आधारित समसामियक एवं व्यावहारिक जीवन से जुड़े हुए विषयों पर **80 से 100** शब्दों में तीन में से किसी **एक** विषय पर अनुच्छेद लिखने के लिए कहा जाएगा । यह अनुच्छेद विभिन्न विषयों और संदर्भों पर छात्रों के तर्कसंगत विचार प्रकट करने की क्षमता को परखने के लिए होंगे। (5 अंक)

प्रश्न संख्या 18

इस प्रश्न में **किन्हीं दो अनौपचारिक** विषयों में से किसी एक विषय पर पत्र लिखने के लिए कहा जाएगा। यह प्रश्न अभिव्यक्ति की क्षमता पर केन्द्रित होगा। (5 **अंक**)

कक्षा नौवीं हिन्दी 'ब'- संकलित एवं फॉरमैटिव परीक्षाओं हेतु पाठ्यक्रम का विभाजन

क्रम॰ स॰	पाट्य पुस्तक	प्रथम सत्र (अप्रैल से सितम्बर)		द्वितीय सत्र (अक्तूबर से मार्च)			
पुस्तक	स्पर्श (गद्य)	FA 1 10	FA2 10	SA I 20	FA3 10	FA4 10	SA II 40
1	धूल	✓		✓			
2	दुख का अधिकार		1	1			
3	एवरेस्ट मेरी शिखर यात्रा		1	1			
4	तुम कब जाओगे अतिथि				1		1
5	वैज्ञानिक चेतना के वाहक				1		✓
6	कोचड़ का काव्य				1		1
7	धर्म की आड़					✓	✓
8	शुक्रतारे के समान					1	1
	पुस्तक स्पर्श (पद्य)	FA 1 10	FA2 10	SA I 20	FA3 10	FA4 10	SA II 40
1	रैदास के पद	✓		1			
2	रहीम के पद		1	1			
3	आदमी नामा		1	✓			

4	एक फूल की चाह				√		√
5	गीत-अगीत				1		1
6	अग्निपथ					1	1
7	नए इलाके में, खुशबू रचते है हाथ					1	1
	पुस्तक संचयन	FA 1 10	FA2 10	SA I 20	FA3 10	FA4 10	SA II 40
1	गिल्लू	✓		1			
2	स्मृति		✓	✓			
3	कल्लू कुम्हार की उनाकोटी		✓	✓			
4	मेरा छोटा सा निजी पुस्तकालय				1		1
5	हामिद खां					1	1
6	दिए जल उठे					1	1
क्रम ० स०	पाठ्य पुस्तक	(अ	प्रथम सत्र ौल से सितर	म्बर)	द्वितीय सत्र (अक्तूबर से मार्च)		
	व्याकरण	FA 1 10	FA2 10	SA I 20	FA3 10	FA4 10	SA II 40
1	वर्ण विच्छेद (3 अंक) (एस-2 में 2 अंक)	1		1			1
2							
	र् के विभिन्न रूप (1 अंक)	✓		✓			
3	`	<i>J</i>		<i>J</i>			
3	(1 अंक)			-			
	(1 अंक) अनुस्वार (11अंक)	✓		√			

विलो अनेक वाक्य लिए	वाची(2 अंक), म (2 अंक), गर्थी शब्द (2 अंक), ांशों के एक शब्द (2 अंक) ों के आधार पर)		1	•			•
	के अंग(2 अंक), त वाक्य (2 अंक),				>		✓
विराम	। चिह्नों का प्रयोग				1		✓
1	रे-वाक्य प्रयोग(2 अंक), ां के आधार पर)	1		1		1	1
अपिट	उत गद्यांश			1			✓
अपिट	उत पद्यांश			1			1
पत्र त	नेखन	1		1	√		1
अनुच	छेद लेखन		1	1		1	1

पुस्तकें

- 1. पाठ्य पुस्तक स्पर्श भाग-1
- 2. पूरक पुस्तक संचयन-भाग-1

टिप्पणी:

- 1. फॉरमैटिव मूल्यांकन का अभिप्राय अधिगम के मूल्यांकन से हैं। इसलिए विद्यालय उपर्युक्त विभाजन का अपनी सुविधानुसार उपयोग कर सकते हैं।
- 2. फॉरमैटिव मूल्यांकन से संबंधित सभी कार्यकलाप जैसे विभिन्न प्रकार के शैक्षिक खेल, पहेली, प्रतियोगिता, परियोजना (Project), भूमिका निर्वहन (Roleplay), कहानी लेखन, नाट्य रचनांतरण (Dramatisation), आदि **कक्षा में** अथवा विद्यालय में करवाये जाने वाले कार्यकलाप हैं। यदि कोई ऐसा कार्यकलाप है जिसमें विद्यालय से बाहर जाकर कार्य करने की आवश्यकता पडती है तो ऐसी स्थिति में यह कार्य शिक्षक के पर्यवेक्षण व मार्गदर्शन में होने चाहिए।

हिंदी पाठ्यक्रम - 'बी' (कोड सं. - 085) कक्षा - 10

संकलित परीक्षा 1 (एस 1) हेतु भार विभाजन (कुल भार %	
विषयवस्तु	अंक	
अपठित बोध	20	30%
व्याकरण	20	
पाठ्यपुस्तक व पूरकपाठ्यपुस्तक	40	
लेखन	10	
फॉरमैटिव परीक्षा(एफ-1 व एफ 2)		20%
कुल भार		50%

संकलित परीक्षा 2 (एस 2) हेतु भार विभाजन (कुल भार %	
विषयवस्तु	अंक	
अपठित बोध	20	30%
व्याकरण	20	
पाठ्यपुस्तक व पूरकपाठ्यपुस्तक	40	
लेखन	10	
फॉरमैटिव परीक्षा (एफ-3 व एफ 4)		20%
कुल भार		50%

टिप्पणी:

1. संकलित परीक्षाओं का कुल भार 60 प्रतिशत तथा फॉरमैटिव परीक्षाओं का कुल भार 40 प्रतिशत होगा। फॉरमैटिव परीक्षाओं के 40 प्रतिशत में से प्रत्येक सत्र में 5 प्रतिशत भाग(संपूर्ण वर्ष में 10 प्रतिशत) श्रवण व वाचन कौशलों के परीक्षण हेतु आरक्षित होगा। शेष 30 प्रतिशत फॉरमैटिव मूल्यांकन, पाठ्यचर्या के अन्य अंगों जैसे पठन, लेखन, व्याकरण, पाठ्यपुस्तक व पूरक पाठ्यपुस्तक, पर आधारित होगा। इसमें बोलने, सुनने, लिखने व बोध पर आधारित मौखिक, लिखित अथवा कार्यकलापों पर आधारित परीक्षण किया जा सकता है।

2. संकलित परीक्षा एक (एस-1) 90 अंकों की होगी। 90 अंकों को मूल्यांकन के पश्चात 30 अंकों में से परिवर्तित कर लिया जाएगा तदुपरांत ग्रेड का निर्धारण किया जाएगा तथा संकलित परीक्षा दो (एस-2) 90 अंकों की होगी व 90 अंकों को मूल्यांकन के पश्चात 30 अंकों में से परिवर्तित करने के उपरांत ग्रेड का निर्धारण किया जाएगा।

संकलित परीक्षाओं हेतु विभाजन

खण्ड	विभाग	अंक	कुल अंक
क.	1. अपठित गद्यांश—बोध	2 X 5=10	20
	2. अपठित पद्यांश—बोध	2 X 5=10	
ख.	व्याकरण	5 X 4=20	20
ग.	पाठ्यपुस्तक स्पर्श भाग-1	30	40
	पूरकपाठ्यपुस्तक संचयन भाग-1	10	
ਬ.	लेखन	10	10

कक्षा दसवीं - हिन्दी 'ब'- संकलित परीक्षाओं हेतु परीक्षा विनिर्देशन 2010-2011

खण्ड-क : अपिठत बोध

प्रश्न संख्या 1-4 (20 अंक)

- दो अपठित गद्यांश 100 से 150 शब्दों के
- दो अपठित काव्यांश 100 से 150 शब्दों के

उपर्युक्त गद्यांश व पद्यांश पर शीर्षक का चुनाव, विषय-वस्तु का बोध, भाषिक बिंदु/संरचना आदि पर **चार प्रश्न** पूछे जाएँगे प्रत्येक प्रश्न के **पाँच बहुवैकल्पिक** भाग होंगे तथा प्रत्येक भाग का **एक अंक** होगा।

खण्ड-ख: व्यावहारिक व्याकरण

प्रश्न संख्या 5-9 (20 अंक)

निर्धारित विषयों पर विषय-वस्तु का बोध, भाषिक बिंदु/संरचना आदि पर **पाँच प्रश्न** पूछे जाएँगे। प्रत्येक प्रश्न **4 अंक** का होगा।

खण्ड-ग : पाठ्यपुस्तक स्पर्श भाग-2 व पूरक पाठ्यपुस्तक संचयन भाग-2

प्रश्न संख्या 10 से 16 (40 अंक)

प्रश्न संख्या 10

पाठ्यपुस्तक 'स्पर्श' के निर्धारित पाठों में से कोई **दो** पद्यांश दिए जाएँगे तथा इन पर विषय-वस्तु का बोध, भाषिक बिंदु/संरचना आदि पर **पाँच** बहुवैकिल्पिक प्रश्न पूछे जाएँगे तथा प्रत्येक प्रश्न के **चार विकल्प** होंगे तथा प्रत्येक प्रश्न का **एक अंक** होगा। **(5 अंक)**

प्रश्न संख्या 11

पाठ्यपुस्तक 'स्पर्श' के गद्य पाठों के आधार पर **तीन लघुउत्तरीय** प्रश्न पूछे जाएँगे । इन प्रश्नों का कुल भार नौ **अंक** होगा (3+3)। छात्रों को कोई **दो प्रश्न** करने होंगे । ये प्रश्न छात्रों की साहित्य को पढ़कर समझ पाने की क्षमता के आकलन पर आधारित होंगे। (6 अंक)

प्रश्न संख्या 12

पाठ्यपुस्तक 'स्पर्श' के निर्धारित पाठों (गद्य) पर **पाँच अंक** का **एक** निबंधात्मक प्रश्न पूछा जाएगा **(विकल्प सहित)**। यह प्रश्न छात्रों की हिंदी के माध्यम से अपने अनुभव को लिखकर सहज अभिव्यक्ति कर पाने की क्षमता का आकलन करने पर आधारित होगा। **(5 अंक)**

प्रश्न संख्या 13

पाठ्यपुस्तक 'स्पर्श' के निर्धारित पाठों (गद्य) में से **दो गद्यांश** दिए जाएँगे तथा इस में से छात्रों को कोई **एक करना होगा।** इस पर **तीन या चार लघुउत्तरीय प्रश्न** पूछे जाएँगे । इन प्रश्नों का कुल भार **पाँच** अंक होगा । यह प्रश्न हिंदी गद्य के संदर्भ में विषय तथा अर्थबोध की क्षमता का आकलन करने पर केंद्रित होंगे। (5 अंक)

प्रश्न संख्या 14

पाठ्यपुस्तक 'स्पर्श' के पद्य पाठों के आधार पर **चार लघुउत्तरीय** प्रश्न पूछे जाएँगे । इन प्रश्नों का कुल भार नौ अंक होगा (3+3+3)। छात्रों को कोई **तीन प्रश्न** करने होंगे । ये प्रश्न किवताओं के विषय , काव्य बोध, अर्थ बोध व सराहना को सरल शब्दों में अभिव्यक्त करने की क्षमता पर आधारित होंगे। **(9 अंक)**

प्रश्न संख्या 15

पूरक पुस्तक 'संचयन' के निर्धारित पाठों में से **तीन** प्रश्न देकर किन्हीं **दो** के उत्तर पूछे जाँऐंगे । इन प्रश्नों का कुल भार **छ:** (3+3) अंक होगा । ये प्रश्न पाठ की समझ व उनकी सहज अभिव्यक्ति की क्षमता पर आधारित होंगे।**(6 अंक)**

प्रश्न संख्या 16

पूरक पुस्तक 'संचयन' के निर्धारित पाठों में से **दो** प्रश्न देकर किसी एक का उत्तर पूछा जाएगा । इस प्रश्न का कुल भार **चार** अंक होगा ये छात्रों के अपने अनुभवों व उनकी संवेदनशीलता को परखने के लिए होगा। (4 अंक)

खण्ड-घ : लेखन

प्रश्न संख्या 17 से 18 (10 अंक)

प्रश्न संख्या 17

इस प्रश्न में संकेत बिन्दुओं पर आधारित समसामयिक विषयों एवं व्यावहारिक जीवन से जुड़े हुए विषयों पर **80 से 100** शब्दों में के **तीन** में से किसी **एक** विषय पर अनुच्छेद लिखने के लिए कहा जाऐगा। यह अनुच्छेद विभिन्न विषयों और संदर्भों पर छात्रों के तर्कसंगत विचार प्रकट करने की क्षमता को परखने के लिए होंगे। (5 अंक)

प्रश्न संख्या 18

इस प्रश्न में किन्हीं दो औपचारिक विषयों में से किसी एक विषय पर पत्र लिखने के लिए कहा जाऐगा। यह प्रश्न अभिव्यक्ति की क्षमता पर केन्द्रित होगा। (5 अंक)

कक्षा दसवीं हिन्दी 'ब'- संकलित एवं फॉरमैटिव परीक्षाओं हेतु पाठ्यक्रम का विभाजन

क्रम ० स ०	पाठ्य पुस्तक	प्रथम सत्र (अप्रैल से सितम्बर)			द्वितीय सत्र (अक्तूबर से मार्च)		
	स्पर्श (गद्य)	FA 1 10	FA2 10	SA I 20	FA3 10	FA4 10	SA II 40
1	बड़े भाई साहब	1		1			
2	डायरी का एक पन्ना	1		1			
3	तताँरा वामीरो कथा		1	1			
4	तीसरी कसम के शिल्पकार		1	1			
5	गिरगिट				1		1
6	अब कहाँ दूसरों के दुख में दुखी होने वाले				/		1
7	पतझड़ में टूटी पत्तियाँ					1	✓
8	कारतूस					1	1
	स्पर्श (पद्य)	FA 1 10	FA2 10	SA I 20	FA3 10	FA4 10	SA II 40
1	कबीर (साखी)	1		1			
2	मीरा के पद	1		1			
3	पर्वत प्रदेश में पावस		1	1			
4	तोप		1	1			
5	बिहारी के दोहे				/		1
6	मनुष्यता				1		1
7	मधुर-मधुर मेरे दीपक जल				1		✓

8	कर चले हम			1		/	/
o	फिदा					•	
9	आत्मत्राण					1	1
	संचय	FA 1 10	FA2 10	SA I 20	FA3 10	FA4 10	SA II 40
1	हरिहर काका	✓		✓			
2	सपनों के से दिन				✓		✓
3	टोपी शुक्ला					√	✓
क्रम०	पाठ्य पुस्तक		प्रथम सत्र			द्वितीय सत्र	
स०		(अर्	ौल से सितग	बर)	(अ	क्तूबर से म	ार्च)
	व्याकरण	FA 1 10	FA2 10	SA I 20	FA3 10	FA4 10	SA II 40
1	शब्द पद (2 अंक)	✓		✓			
2	पदबंध (2 अंक)	✓		✓	✓		1
3	पदपरिचय (3 अंक)	✓		✓		✓	✓
4	मिश्र व संयुक्त		✓	1	✓		✓
	वाक्यः वाक्यों						
	का रूपांतरण (3 अंक)						
5	स्वर संधि (3 अंक)		✓	✓		✓	✓
6	तत्पुरुष व कर्मधारय		✓	✓	✓		✓
	समास						
	(एस-1में 3अंक) (एस-2 में 2 अंक)						
7	पुहावरे व		/	/	/	1	/
'	लोकोक्तियों का	V	"			V	•
	वाक्य प्रयोग						
	(पाठ्यपुस्तक के						
	आधार पर)(4 अंक)						
8	अशुद्ध वाक्यों			_		1	✓
	का शोधन (3 अंक)						
9	पत्र लेखन		✓	✓	✓		✓
10	अनुच्छेद लेखन		✓	✓		>	✓
11	अपठित गद्यांश			✓			✓
12	अपठित काव्यांश			1			✓

पुस्तकें

- 1. पाठ्य पुस्तक स्पर्श भाग-2
- 2. पूरक पुस्तक संचयन-भाग-2

टिप्पणी:

- 1. फॉरमैटिव मूल्यांकन का अभिप्राय अधिगम के मूल्यांकन से है। इसलिए विद्यालय उपर्युक्त विभाजन का अपनी सुविधानुसार उपयोग कर सकते हैं।
- 2. फॉरमैटिव मूल्यांकन से संबंधित सभी कार्यकलाप जैसे विभिन्न प्रकार के शैक्षिक खेल, पहेली, प्रतियोगिता, परियोजना (Project), भूमिका निर्वहन (Roleplay), कहानी लेखन, नाट्य रचनांतरण (Dramatisation), आदि कक्षा में अथवा विद्यालय में करवाये जाने वाले कार्यकलाप हैं। यदि कोई ऐसा कार्यकलाप है जिसमें विद्यालय से बाहर जाकर कार्य करने की आवश्यकता पड़ती है तो ऐसी स्थिति में यह कार्य शिक्षक के पर्यवेक्षण व मार्गदर्शन में होने चाहिए।

2. ENGLISH-COMMUNICATIVE

CODE NO. 101

This is a two-year syllabus for classes IX and X. The CBSE has prepared a package for this syllabus called **Interact in English.** It includes the following:

For Students

- 1 Main Course Book
- 2 Literature Reader
- 3 Work Book

Interact in English has been designed to develop the student's communicative competence in English. Therefore, content selection is determined by the student's present and future academic, social and professional needs.

The overall aims of the course are:

- (a) to enable the learner to communicate effectively and appropriately in real-life situations.
- (b) to use English effectively for study purposes across the curriculum.
- (c) to develop and integrate the use of the four language skills, i.e. listening, speaking, reading and writing.
- (d) to develop interest in and appreciation of literature.
- (e) to revise and reinforce structures already learnt.

Teachers may kindly keep the following in mind to develop these competencies:

Creativity

Students should be encouraged to think on their own and express their ideas using their experience, knowledge and imagination, rather than being text or teacher dependent.

Self-monitoring:

Students should be encouraged to monitor their progress, space out their learning, so students should be encouraged to see language not just as a functional tool, but as an important part of personal development and inculcation of values.

Teaching/Testing Objectives READING

By the end of the course, students should be able to:

- 1 read silently at varying speeds depending on the purpose of reading;*
- 2 adopt different strategies for different types of text, both literary and non-literary;
- 3 recognise the organization of a text;
- 4 identify the main points of a text;
- 5 understand relations between different parts of a text through lexical and grammatical cohesion devices.
- 6 anticipate and predict what will come next in a text;*
- 7 deduce the meaning of unfamiliar lexical items in a given context;

^{*} Objectives which will not be tested in a formal examination

- 8 consult a dictionary to obtain information on the meaning and use of lexical items;*
- 9 analyse, interpret, infer (and evaluate*) the ideas in the text;
- select and extract from a text information required for a specific purpose (and record it in note form*)
- 11 transcode information from verbal to diagrammatic form;
- retrieve and synthesise information from a range of reference material using study skills such as skimming and scanning;*
- interpret texts by relating them to other material on the same theme (and to their own experience and knowledge*); and
- 14 read extensively on their own.

WRITING

By the end of the course, students should be able to:

- 1 express ideas in clear and grammatically correct English, using appropriate punctuation and cohesion devices;
- 2 write in a style appropriate for communicative purposes;
- 3 plan, organise and present ideas coherently by introducing, developing and concluding a topic;
- 4 write a clear description (e.g. of a place, a person, an object or a system);
- 5 write a clear account of events (e.g. a process, a narrative, a trend or a cause-effect relationship);
- 6 compare and contrast ideas and arrive at conclusions;
- 7 present an argument, supporting it with appropriate examples;
- 8 use an appropriate style and format to write letters (formal and informal), biographical sketches, dialogues, speeches, reports, articles, e-mails and diary entries;
- 9 monitor, check and revise written work:
- 10 expand notes into a piece of writing;
- 11 summarise or make notes from a given text; and
- recode information from one text type to another (e.g. diary entry to letter, advertisement to report, diagram to verbal form)

**LISTENING

By the end of the course, the students should be able to:

- adopt different strategies according to the purpose of listening (e.g. for pleasure, for general interest, for specific information);
- 2 use linguistic and non-linguistic features of the context as clues to understanding and interpreting what is heard (e.g. cohesion devices, key words, intonation, gesture, background noises);
- 3 listen to a talk or conversation and understand the topic and main points;
- 4 listen for information required for a specific purpose, e.g. in radio broadcast, commentaries, airport and railway station announcements;

^{*} Objectives which will **not be tested** in a formal examination.

^{**} These objectives will **not be tested** in a formal examination, but will be included for Continuous Assessment in Class IX.

- 5 distinguish main points from supporting details, and relevant from irrelevant information;
- 6 understand and interpret messages conveyed in person or by telephone;
- 7 understand and respond appropriately to directive language, e.g. instruction, advice, requests and warning; and
- 8 understand and interpret spontaneous spoken discourse in familiar social situations.

**SPEAKING

By the end of the course, students should be able to:

- speak intelligibly using appropriate word stress, sentence stress and intonation patterns;
- adopt different strategies to convey ideas effectively according to purpose, topic and audience (including the appropriate use of polite expressions);
- 3 narrate incidents and events, real or imaginary in a logical sequence;
- 4 present oral reports or summaries; make announcements clearly and confidently;
- 5 express and argue a point of view clearly and effectively;
- take active part in group discussions, showing ability to express agreement or disagreement, to summarise ideas, to elicit the views of others, and to present own ideas;
- 7 express and respond to personal feelings, opinions and attitudes;
- 8 convey messages effectively in person or by telephone;
- 9 frame questions so as to elicit the desired response, and respond appropriately to questions; and
- 10 participate in spontaneous spoken discourse in familiar social situations.

GRAMMAR

By the end of the course, students should be able to use the following accurately and appropriately in context

1. Verbs

Tenses:

present/past forms simple/continuous forms perfect forms future time reference

ruture time reference

Modals

Active and Passive voice

Subject-verb concord

*non-finite verb forms (infinitives and participles)

2. Sentence Structure

Connectors

Types of sentences:

affirmative/interrogative sentences

negation

^{*} Objective which will not be tested at Class IX level. They will, however, form a part of testing in Class X.

^{**} These objectives will not be tested in a formal examination, but will be included for Continuous Assessment in Class IX.

exclamations

*types of phrases and clauses

finite and non-finite subordinate clauses:

noun clauses and phrases

adjective clauses and phrases

adverb clauses and phrases

Indirect speech

- *Comparison
- * Nominalisation

3. Other Areas

Determiners

Pronouns

Prepositions

LITERATURE

By the end of the course, students should be able to understand, interpret, evaluate and respond to the following features in a literary text:

1 **Character,** as revealed through

appearance and distinguishing features,

socio-economic background

action/events,

expression of feelings,

speech and dialogues

2 **Plot/Story/Theme,** emerging through main events,

progression of events and links between them;

sequence of events denoting theme.

3 **Setting**, as seen through time and place, socio-economic and cultural background, people, beliefs and attitudes.

4 Form

rhyme

rhythm

simile

metaphor,

alliteration

pun

repetition

 $^{* \}textit{Objectives which will not be tested at Class IX level. They will, however, form a part of testing in \textit{Class X}.}$

^{**} These objectives will not be tested in a formal examination, but will be included for Continuous Assessment in Class IX.

Assessment in class IX and X

The English curriculum aims at the harmonious development of the four language skills, and thus of the learners' communicative capacity. Teaching/testing objectives have been set for each of these skills, indicating the level of achievement expected of the learners. However, although it is possible to assess these skills and sub-skills, it is not possible to test all of them through a formal, time-bound examination. It is, therefore, essential to measure the level of attainment in these skills through Formative assessment, in addition to the Summative assessment. The overall pattern of the two modes of assessment at Class IX and X is as follows:

The academic year will be divided into two assessment periods:

Summative I- from April - September - 30 % weightage

Formative II- 10 %
Formative II- 10%

Summative II - from October - March 30 % weightage

Formative III - 10%
Formative IV- 10%

Formative Assessment is a tool used by the teacher to continuously monitor student progress in a non-threatening, supportive environment. It involves regular descriptive feedback, a chance for the student to reflect on the performance, take advice and improve upon it. It involves students being an essential part of assessment from designing criteria to assessing self or peers. If used effectively it can improve student performance tremendously while raising the self esteem of the child and reducing the work load of the teacher.

Features of Formative Assessment

- is diagnostic and remedial
- makes the provision for effective feedback
- provides the platform for the active involvement of students in their own learning.
- enables teachers to adjust teaching to take account of the results of assessment
- recognizes the profound influence assessment has on the motivation and self-esteem of students, both of which are crucial influences on learning
- recognizes the need for students to be able to assess themselves and understand how to improve
- builds on students' prior knowledge and experience in designing what is taught.
- incorporates varied learning styles into deciding how and what to teach.
- encourages students to understand the criteria that will be used to judge their work
- offers an opportunity to students to improve their work after feedback,
- helps students to support their peers, and expect to be supported by them.

Formative Assessment is thus carried out during a course of instruction for providing continuous feedback to both the teachers and the learners for taking decisions regarding appropriate modifications in the transactional procedures and learning activities.

Continuous assessment refers to the assessment of student's achievement throughout the year, through a variety of activities field trips and visits outside the schools are also carried out within the school. Such activities may be formal or informal, but in order to assess listening and speaking skills, it is important that a large proportion of the marks allotted should be derived from informal procedures.

Conversation skills (Listening and Speaking)-Assessment in this area relates to the teaching/testing objectives for these two skills. In the skill-based approach to language learning, the importance of conversation skills cannot be underestimated.

At the end of each term, the teacher should be able to assess the level of each student's conversation skills, based on observation of their participation in the English classes. Whenever in the coursework the students are required to discuss role play, simulate, express a point of view etc., the teacher should monitor the activities and critically observe each student's participation. It is important to stress that informal assessment for conversation skills should be a regular, ongoing activity throughout the term. A Conversation Skill Assessment Scale is given below. For each skill, students may be awarded marks from 0 to 10, but specifications are given only for bands 1,3,5,7 and 9. Using this scale, a teacher can place a student at a particular band; for example, a student falling between bands 3 and 5 would be awarded 4 marks, and particularly deserving students could be awarded 10 marks. Students should be informed at the beginning of the year that their class participation will be assessed in this way.

Conversation Skills Assessment Scale

	Listening	Speaking
The	Learner	The Learner
1.	shows general ability to understand words and phrases in a familiar context but cannot follow connected speech;	shows ability to use only isolated words and phrases but cannot operate at connected speech level;
3	has ability to follow short connected utterances in a familiar context;	in familiar situation, uses only short connected utterances with limited accuracy;
5	has ability to understand explicitly stated in- formation in both familiar and unfamiliar con- texts;	5 shows ability to use more complex utterances with some fluency in longer discourse; still makes some errors which impede commu-
7	understands a range of longer spoken texts with reasonable accuracy, and is able to draw inferences;	nication; 7 organises and presents thoughts in a reasonably logical and fluent manner in unfamiliar situations; makes errors which do not interfere with communication;
9	shows ability to interpret complex discourse in terms of points of view; adapts listening strategies to suit different purposes	9 can spontaneously adopt style, appropriate to purpose and audience; makes only negligible errors.

The overall assessment policy for Class IX seeks to measure the four skills. Speaking has been covered under conversation skills, and is clearly not assessable through a written assignment. Listening and reading, however, can be assessed in this way, through activities which lead to a written product such as notes, a table or a summary. This type of assessment however should not be a test of writing skills. Students should be awarded marks as objectively as possible according to the extent to which they have understood, whether through reading or through listening. They should not be penalised in such assignments for errors in punctuation, spelling or grammar.

Other assignments, however, will focus on writing skills and involve extended writing. This takes place through writing skills activities in the Main Course Book, and via certain activities in the Literature Reader. Assessment of written work forms an important and integral part of the overall assessment of the student's ability in the use of the English language. It is in this area very often that subjectivity creeps in and mars the judgment in evaluation because of a lack of clear-cut guidelines for the teachers.

In the new curriculum for English, each student's written work has to be assessed throughout the year in an informal manner. For this, it becomes essential to provide a rating scale to help teachers to make formative assessment objective and uniform. The assignments should vary each year. Throughout the year, the teacher should keep a record of marks awarded for assignments and activities carried out as part of formative assessment.

Reading Project

Inculcating good reading habits in children has always been a concern for all stakeholders in education. The purpose is to create independent thinking individuals with the ability to not only create their own knowledge but also critically interpret, analyse and evaluate it with objectivity and fairness. This will also help students in learning and acquiring better language skills.

Creating learners for the 21st century involves making them independent learners who can 'learn, unlearn and relearn' and if our children are in the habit of reading they will learn to reinvent themselves and deal with the many challenges that lie ahead of them.

Reading is not merely decoding information or pronouncing words correctly, it is an interactive dialogue between the author and the reader in which the reader and author share their experiences and knowledge with each other which helps them to understand the text and impart meaning to the text other than what the author himself may have implied. Good readers are critical readers with an ability to arrive at a deeper understanding of not only the world presented in the book but also of the real world around them. They not only recall what they read but comprehend it too. Their critical reading and understanding of the text helps them create new understanding, solve problems, infer and make connections to other texts and experiences. Reading does not mean reading for leisure only but also for information, analysis and synthesis of knowledge. The child may be encouraged to read on topics as diverse as science and technology, politics and history. This will improve his/her critical thinking skills and also help in improving his/her concentration.

Reading any text should be done with the purpose of:-

- 1. reading silently at varying speeds depending on the purpose of reading;
- 2. adopting different strategies for different types of texts, both literary and non-literary;
- 3. recognising the organisation of a text;
- 4. identifying the main points of a text;
- 5. understanding relations between different parts of a text through lexical and grammatical cohesion devices:
- 6. anticipating and predicting what will come next.;
- 7. deducing the meaning of unfamiliar lexical items in a given context;
- 8. consulting a dictionary to obtain information on the meaning and use of lexical items;
- 9. analysing, interpreting, inferring (and evaluating) the ideas in the text;
- 10. selecting and extracting from text information required for a specific purpose;
- 11. retrieving and synthesising information from a range of reference material using study skills such as skimming and scanning;
- 12. interpreting texts by relating them to other material on the same theme (and to their own experience and knowledge); and
- 13. reading extensively on their own for pleasure;

A good reader is most often an independent learner and consequently an independent thinker capable of taking his/her own decisions in life rationally. Such a learner will most assuredly also be capable of critical thinking.

Reading a book should lead to creative and individual response to the author's ideas presented in the book in the form of:-

- short review
- dramatisation of the story
- commentary on the characters
- critical evaluation of the plot, story line and characters
- comparing and contrasting the characters within the story and with other characters in stories by the same author or by the other authors
- extrapolating about the story's ending or life of characters after the story ends
- defending characters' actions in the story.
- making an audio story out of the novel/text to be read out to younger children.
- Interacting with the author
- Holding a literature fest where various characters interact with each other
- Acting like authors/poets/dramatists, to defend their works and characters.
- Symposiums and seminars for introducing a book, an author, or a theme
- Finding similar text in other languages, native or otherwise and looking at differences and similarities.
- Creating graphic novels out of novels/short stories read
- Dramatising incidents from a novel or a story
- Creating their own stories
- 1. A Reading Project of 10 marks has been introduced in class IX & X.
- 2. Schools may use books of their own choice.
- 3. Schools can vary the level but at least one book per term is to be read by every child.

Teachers may opt for:-

- One book:
- Books by one author; or
- Books of one genre; to be read by the whole class.

Teacher may select books suitable to he age and level of the learners. Care ought to be taken to choose books that are appropriate in terms of language, theme and content and which do not hurt the sensibilities of any child.

Teachers may later suggest books from other languages but dealing with the same themes as an extended activity.

The Project should lead to independent learning/ reading skills and hence the chosen book/selection should not be taught in class, but may be introduced through activities and be left for the students to read at their own pace. Teachers may, however, choose to assess a child's progress or success in reading the book by asking for verbal or written progress reports, looking at the diary entries of students, engaging in a discussion about the book, giving a short quiz or a worksheet about the book/ short story. The mode of intermittent assessment may be decided by the teacher as she/he sees fit.

These may be used for Formative Assessment (F1, F2, F3 and F4) only. Various modes of assessment such as conducting Reviews, Discussions, Open Houses, Exchanges, Interact with the Author, writing scripts for plays can be considered.

EXAMINATION SPECIFICATIONS

English Communicative Code No. 101 CLASS-IX

Division of Syllabus for Term I (April-S	Total Weightage Assigned	
Summative Assessment I	30%	
Section	Marks	
Reading	20	
Writing	25	
Grammar	20	
Literature	25	
Formative Assessment		20%
TOTAL	90 marks	50%

Division of Syllabus for Term II (Octob	Total Weightage Assigned	
Summative Assessment II	30%	
Section	Marks	
Reading	20	
Writing	25	
Grammar	20	
Literature	25	
Formative Assessment		20%
TOTAL	90 marks	50%

- 1. The total weightage assigned to Summative Assessment (SA I&II) is 60%. The total weightagwe assigned to Formative Assessment (FA1, 2, 3, &4) is 40%. Out of the 40% assigned to Formative Assessment, 10% weightage is assigned to conversation skills (5% each in Term I&II) and 10% weightage to the Reading Project (at least 1 Book is to be read in each term and the Project will carry a weightage of 5% in each term)
- 2. The Summative Assessment I and Summative Assessment II is for ninety marks each. The weightage assigned to Summative Assessment II is 30% and the weightage assigned to Summative Assessment II is 30%.

SECTION A: READING

Qs 1-3 The reading section will have three unseen texts as shown below:

Text Number	Text Type	Length	Marks	Type of Questions.
Text 1	Factual/Discursive/ Literary	450 - 500 words	10 marks	Supply Type (Gap filling, sentence completion, Table completion, word attack questions, Reference and Short Answer Questions)
Text 2	Factual/Discursive/ Literary	200 - 300 words	5 marks	Multiple Choice Questions.
Text 3	Factual/Discursive/ Literary	200 - 300 words In case of a poem, it may be shorter than 200 words.	5 marks	Multiple Choice Questions

20 Marks

The total length of the three passages will be between 850 - 1100 words. There will be at least 5 marks for assessing vocabulary. All questions on vocabulary will not be from the same passage.

Care should be taken to cover all the three text types, ie factual, discursive and literary while selecting the passages. A poem may or may not be used as one of the three texts. Apart from a poem, prose literary texts may include excerpts from authentic literature such as short story, autobiography, biography, travelogue, novel etc.

Whenever a poem or a prose literary text is used, the other two texts should be discursive and factual, thus covering all the three text types.

SECTION B: WRITING 25 Marks

The writing section comprises four writing tasks as indicated below.

- Q. 4 A short composition of upto 50 words in the form of a **Notice**, **Message or Diary Entry**. 4 Marks
- Q. 5 A composition of upto 100 words in the form of **Biographical sketch**, **Data Interpretation**, **Dialogue** writing or **Description** (people, Objects or Events) 6 Marks

Questions 4 & 5 will assess students' skill of expressing ideas in clear and grammatically correct English, presenting ideas coherently and concisely, writing a clear description, a clear account of events, expanding notes into a piece of writing, transcoding information from one form to another or using a style appropriate for a notice, message or diary entry.

Q. 6 An extended writing task of length upto 120 words in the form of a **Formal/Informal Letter or Email**. The long piece of writing will assess the use of appropriate style, language, content and expression. **7 Marks**

Q. 7 An extended writing task of length upto 150 words in the form of an Article, Speech, Report or Story. 8 Marks

Students' skill in expressing ideas in clear and grammatically correct English, planning, organising and presenting ideas coherently by introducing, developing and concluding a topic, comparing and contrasting ideas and arriving at a conclusion, presenting an argument with supporting examples, using an appropriate style and format and expanding notes into longer pieces of writing and creative expression of ideas will be assessed.

Qs 6 & 7 will make use of a visual/verbal stimulus.

Important Note on Format and Word Limit:

- Format will not carry any separate marks and in most cases, format will be given in the question paper.
- The word limit given is the suggested minimum word limit. No candidate may be penalised for writing more or less than the suggested word limit provided the topic is covered adequately. Stress should be on content, expression, coherence and relevance of the content presented.

SECTION C: GRAMMAR

20 Marks

This section will assess Grammar items in context for 20 Marks. It will carry 5 questions of 4 marks each.

Questions 8 & 9 will have Multiple Choice Questions. The test types for MCQs include the following:

- Gap filling
- Sentence completion
- Dialogue completion

Questions 10,11 & 12 will be based on response supplied by students (Supply Type). The test types will include the following:

- Sentence reordering
- Editing
- Omission
- Sentence transformation

Questions 8 to 12 will test grammar items which have been dealt with in class IX. Different structures such as verb forms, sentence structure, connectors, determiners, pronouns, prepositions, clauses, phrases etc., can be tested through formative assessment over a period of time. As far as the summative assessment is concerned, it will recycle grammar items learnt over a period of time and will test them in context.

Tests types used will include gap-filling, cloze (gap filling exercise with blanks at regular intervals), sentence completion, recording word groups into sentences, editing, dialogue-completion and sentence-transformation.

The grammar syllabus will be sampled each year, with marks allotted for:

Verbs forms

Sentence structures

Other areas

Note: Jumbled words in reordering exercise to test syntax will involve sentences in a context. Each sentence will be split into sense groups (not necessarily into single words) and jumbled up.

Section D: LITERATURE

25 Marks

- **Q 13** will have the following arrangement:
 - 13 A: An extract from poetry with three Multiple Choice Questions based on reference to context.

3 Marks

- 13 B: An extract from a short story with three reference to context questions requiring the students to supply the answers. (Word limit: 20-30 words)

 3 Marks
- 13 C: An extract from a play with three reference to context questions requiring the students to supply the answers. (Word limit: 20-30 words)

 3 Marks
- Q 14 Four out of Five short answer type questions based on prose, poetry and play of 2 marks each. The questions will not test recall but inference and evaluation. (Word limit: 30-40 words each) 8 Marks
- Q 15 One out of two long answer type questions to assess personal response to text (story, poem or play) by going beyond the text/ poem/story or extract. Creativity, imagination and extrapolation beyond the text and across two texts will also be assessed. (Word limit: 150 words)
 8 Marks

Prescribed Books/Materials

- 1. Interact in English IX Main Course Book Revised edition
- 2. Interact in English IX Literature Reader Revised edition Published by CBSE
- 3. Interact in English IX Workbook Revised edition Delhi-110092

Reading Section:

Reading for comprehension, critical evaluation, inference and analysis is a skill to be tested formatively as well as summatively. There will be no division of passages for this section, however, for reading purpose. The Interact in English Main Course Book will be read in two terms i.e. Term I (April-September) and Term II (October-March).

Writing Section:

All types of short and extended writing tasks will be dealt with in both I and II Term Summative as well as in Formative Assessment. For purpose of assessment all themes dealt with in Main Course Book and other themes may be used.

Note on assessing Writing Tasks.

Q. 4 Content : 2 marks

Expression : 2 marks (Accuracy & Fluency)

Total : 4 marks

Upto one mark may be deducted for spelling, punctuation and grammar errors.

Q. 5 Content : 3 marks

Fluency : 2 marks

Accuracy : 1 mark

Total : 6 marks

Upto one mark may be deducted for spelling, punctuation and grammar errors.

Q.6: Content : 3 marks

Accuracy : 2 marks
Fluency : 2 marks
Total : 7 marks

Upto two marks may be deducted for spelling punctuation and grammar errors.

Q. 7: Content : 4 marks

Accuracy : 2 marks
Fluency : 2 marks
Total : 8 marks

Upto two marks may be deducted for spelling, punctuation and grammar errors.

Though marks have been allotted specifically for Content, they should not be awarded in a mechanical manner. For instance, if a student has merely mentioned the value points (content) as per the marking scheme, the examiner should assess whether the content has been expressed/communicated in a **coherent** and **cohesive** manner. It means content and expression are perceived as **interlinked** aspects of writing.

Similarly in all the writing tasks credit should be given to creativity in the realm of ideas and language use. What it means for the examiner is that students who think differently and are able to use the language with felicity in terms of structures as well as vocabulary should be given due weightage. This need not necessarily be seen as leaning towards subjectivity in marking. **A proper balance of content, expression (accuracy, fluency, cohesion and coherence)** and creativity would encourage students to aim for higher standards in written communication. Errors in spelling, punctuation and grammar should be penalised to the extent of marks allotted for Accuracy.

Grammar:

Grammar items mentioned in the syllabus will be taught and assessed summatively as well as formatively over a period of time. There will be no division of syllabus for Grammar in the summative of formative assessments for the terms. However a suggested split - up of the Work Book for the two terms is given to help teachers in planning their classroom teaching.

Syllabus for Terms

S.N	o. Text Books	First Term (April - September)			Second Ter ctober - Ma		
		FA 1 10	FA2 10	SA I 30	FA3 10	FA4 10	SA II 30
Lite	erature Reader						
PR	OSE						
1.	How I Taught My Grandmother to Read	1		1			
2.	A Dog Named Duke		✓	✓			
3.	The Man Who Knew too Much				1		1
4.	Keeping it from Harold				1		✓
5.	Best Seller					1	✓
PO	ETRY						
1.	The Brook	✓		✓			
2.	The Road Not Taken	1		✓			
3.	The Solitary Reaper		✓	✓			
4.	Lord Ullin's Daughter		1	✓			
5.	The Seven Ages				1		1
6.	Oh, I Wish I'd Looked After Me Teeth				1		1
7.	Song of the Rain					1	✓

DR	AMA						
1.	Villa for Sale		1	✓			
2.	The Bishop's Candlesticks					✓	✓
Ma	in Course Book						
1.	People	1		✓			
2.	Adventure	1		✓			
3.	Environment		✓	✓			
4.	The Class IX Radio and Video Show		/	1			
5.	Mystery				1		✓
6.	Children					✓	✓
7.	Sports and Games					✓	1

WORK BOOK* - Suggested Break-up of Units for the Purpose of Classroom Teaching only-NOT FOR TESTING (see the note below)

Term I

- 1. Verb Forms
- 2. Determiners
- 3. Future Time Reference
- 4. Modals

Term II

- 5. Connectors
- 6. The Passive
- 7. Reported Speech
- 8. Prepositions

*NOTE ON WORKBOOK

The suggested split up of the units of the Workbook reflects a distribution for the purpose of classroom teaching only. Since grammar and usage is not to be tested discreetly, but in an integrated manner, the split up as shown above will not restrict questions in the grammar section of SA I and SA II question papers to the specific units shown in the split up of Workbook units. Grammar will be tested recycling grammar items learnt over a period of time in a comprehensive manner. Teachers may adapt this suggested distribution for classroom teaching making modifications according to their specific needs. Similarly Formative Assessment of grammar items may also be carried out in an integrated manner along with the skills of Reading, Writing, Speaking and Listening as well as Literature.

- 1. Formative Assessment is **assessment 'for' learning**. Thus schools may adapt the above break-up as per their convenience.
- 2. All activities related to Formative Assessment such as Language games, quizzes, projects, role plays, dramatization, script writing etc must be done as 'in class' and 'in school' activities. In case, a field survey or visit is taken up it must be under the direct supervision of the teacher.

EXAMINATION SPECIFICATIONS

English Communicative

Code No. 101 CLASS-X

Division of Syllabus for Term I (April-Sep	Total Weightage Assigned		
Summative Assessment I	Summative Assessment I		
Section	Marks		
Reading	20		
Writing	25		
Grammar	20		
Literature	25		
Formative Assessment		20%	
TOTAL	90% marks	50%	

Division of Syllabus for Term II (October	Total Weightage Assigned	
Summative Assessment II	30%	
Section	Marks	
Reading	20	
Writing	25	
Grammar	20	
Literature	25	
Formative Assessment		20%
TOTAL	90 marks	50%

- 1. The total weightage assigned to Summative Assessment (SA I&II) is 60%. The total weightage assigned to Formative Assessment (FA1, 2, 3, &4) is 40%. Out of the 40% assigned to Formative Assessment, 10% weightage is assigned to conversation skills (5% each in Term I&II) and 10% weightage to the Reading Project (at least 1 Book is to be read in each term and the Project will carry a weightage of 5% in each term)
- 2. The Summative Assessment I and Summative Assessment II is for ninety marks each. The weightige assigned to Summative Assessment II is 30% and the weightage assigned to Summative Assessment II is 30%.

SECTION A: READING

Qs 1-3 The reading section will have three unseen texts as shown below:

Text Number	Text Type	Length	Marks	Type of Questions.
Text 1	Factual/Discursive/ Literary	450 - 500 words	10 marks	Supply Type (Gap filling, sentence completion, Table completion, word attack questions, short answer questions and Reference questions)
Text 2	Factual/Discursive/ Literary	200 - 300 words	5 marks	Multiple Choice Questions.
Text 3	Factual/Discursive/ Literary	200 - 300 words In case of a poem, it may be shorter than 200 words.	5 marks	Multiple Choice Questions

20 Marks

The total length of the three passages will be between 850 - 1100 words. There will be at least 5 marks for assessing vocabulary. All questions on vocabulary will not be from the same passage.

Care should be taken to cover all the three text types, ie factual, discursive and literary while selecting the passages. A poem may or may not be used as one of the three texts. Text I will be either factual or discursive. Apart from a poem, prose literary texts may include excerpts from authentic literature such as short story, autobiography, biography, travelogue, novel etc.

Whenever a poem or a prose literary text is used, the other two texts should be discursive and factual, thus covering all the three text types.

SECTION B: WRITING 25 Marks

The writing section comprises four writing tasks as indicated below.

Q. 4 A short composition of upto 50 words in the form of a Notice, Message or Diary Entry. 4 Marks

Questions 4 & 5 will assess students' skill of expressing ideas in clear and grammatically correct English, presenting ideas coherently and concisely, writing a clear description, a clear account of events, expanding notes into a piece of writing, transcoding information from one form to another or using a style appropriate for a notice, message or diary entry.

- Q. 5 A composition of upto 100 words in the form of **Biographical sketch**, **Data Interpretation**, **Dialogue** writing or **Description** (people, Objects or Events) 6 Mark
- Q. 6 An extended writing task of length upto 120 words in the form of a Formal/Informal Letter or Email. The long piece of writing will assess the use of appropriate style, language, content and expression. 7 Marks

Q. 7 An extended writing task of length upto 150 words in the form of an Article, Speech, Report or Story.

8 Marks

Students' skill in expressing ideas in clear and grammatically correct English, planning, organising an presenting ideas coherently by introducing, developing and concluding a topic, comparing and contrasting ideas and arriving at a conclusion, presenting an argument with supporting examples, using an appropriate style and format and expanding notes into longer pieces of writing and creative expression of ideas will be assessed.

Qs 6 & 7 will make use of a visual/verbal stimulus.

Important Note on Format and Word Limit:

- Format will not carry any separate marks and in most cases, format will be given in the questions paper.
- The word limit given is the suggested minimum word limit. No candidate may be penalised for writing more or less than the suggested word limit provided the topic is covered and adequately. Stress should be on content, expression, coherence and relevance of the content presented.

SECTION C: GRAMMAR

20 Marks

This section will assess Grammar items in context for 20 Marks. It will carry 5 questions of 4 marks each.

Questions 8 & 9 will have Multiple Choice Questions. The test types for MCQs include the following:

- Gap filling
- Sentence completion
- Dialogue completion

Questions 10,11 & 12 will be based on response supplied by students (Supply Type). The test types will include the following:

- Sentence reordering
- Editing
- Omission
- Sentence transformation

Questions 8 to 12 will test grammar items which have been dealt with in class IX. Different structures such as verb forms, sentence structure, connectors, determiners, pronouns, prepositions, clauses, phrases etc., can be tested through formative assessment over a period of time. As far as the summative assessment is concerned, it will recycle grammar items learnt over a period of time and will test them in context.

Tests types used will include gap-filling, cloze (gap filling exercise with blanks at regular intervals), sentence completion, recording word groups into sentences, editing, dialogue-completion and sentence-transformation.

The grammar syllabus will be sampled each year, with marks allotted for:

Verbs forms

Sentence structures

Other areas

Note: Jumbled words in reordering exercise to test syntax will involve sentences in a context. Each sentence will be split into sense groups (not necessarily into single words) and jumbled up.

Section D: LITERATURE

25 Marks

- **Q 13** will have the following arrangement:
 - 13 A: An extract from poetry with three Multiple Choice Questions based on reference to context.

 (Word limit: 20-30 words)

 3 Marks
 - 13 B: An extract from a short story with three reference to context questions requiring the students to supply the answers. (Word limit: 20-30 words)

 3 Marks
 - 13 C: An extract from a play with three reference to context questions requiring the students to supply the answers. (Word limit: 20-30 words)

 3 Marks
- **Q 14** Four out of Five short answer type questions based on prose, poetry and play of **2 marks each**. The questions will not test recall but inference and evaluation. (Word limit: 30 40 words each)**8 Marks**
- Q 15 One out of two long answer type questions to assess personal response to text (story, poem or play) by going beyond the text/ poem/story or extract. Creativity, imagination and extrapolation beyond the text and across two texts will also be assessed. (Word limit: 150 words)

 8 Marks

Prescribed Books/Materials

- 1. Interact in English X Main Course Book Revised edition
- 2. Interact in English X Literature Reader Revised edition Published by CBSE
- 3. Interact in English X Workbook Revised edition Delhi-110092

Reading Section:

Reading for comprehension, critical evaluation, inference and analysis is a skill to be tested formatively as well as summatively. There will be no division of passages for this section, however, for reading purpose. The Interact in English Main Course Book will be read in two terms i.e. Term I (April-September) and Term II (October-March).

Writing Section:

All types of short and extended writing tasks will be dealt with in both I and II Term Summative as well as in Formative Assessment. For purpose of assessment all themes dealt with in Main Course Book and other themes may be used.

Note on assessing Writing Tasks.

Q. 4 Content : 2 marks

Expression : 2 marks (Accuracy & Fluency)

Total : 4 marks

Upto one mark may be deducted for spelling, punctuation and grammar errors.

Q. 5 Content : 3 marks

Fluency: 2 marks

Accuracy : 1 mark

Total : 6 marks

Upto one mark may be deducted for spelling, punctuation and grammar errors.

Q.6 Content : 3 marks

Fluency : 2 marks

Accuracy : 2 marks

Total : 7 marks

Upto two marks may be deducted for spelling punctuation and grammar errors.

Q. 7: Content : 4 marks

Fluency : 2 marks
Accuracy : 2 marks

Total : 8 marks

Upto two marks may be deducted for spelling, punctuation and grammar errors.

Though marks have been allotted specifically for Content, they should not be awarded in a mechanical manner. For instance, if a student has merely mentioned the value points (content) as per the marking scheme, the examiner should assess whether the content has been expressed/communicated in a **coherent** and **cohesive** manner. It means content and expression are perceived as **interlinked** aspects of writing.

Similarly in all the writing tasks credit should be given to creativity in the realm of ideas and language use. What it means for the examiner is that students who think differently and are able to use the language with felicity in terms of structures as well as vocabulary should be given due weightage. This need not necessarily be seen as leaning towards subjectivity in marking. **A proper balance of content, expression (accuracy, fluency, cohesion and coherence) and creativity** would encourage students to aim for higher standards in written communication. Errors in spelling, punctuation and grammar should be penalised to the extent of marks allotted for Accuracy.

Grammar:

Grammar items mentioned in the syllabus will be taught and assessed summatively as well as formatively over a period of time. There will be no division of syllabus for Grammar in the summative of formative assessments for the terms. However a suggested split - up of the Work Book for the two terms is given to help teachers in planning their classroom teaching.

Syllabus for Terms

S.N	o. Text Books	First Term (April - September)			Second Term (October - March)		
		FA 1 10	FA2 10	SA I 30	FA3 10	FA4 10	SA II 30
Lite	erature Reader						
PR	OSE						
1.	Two Gentlemen of Verona	✓		1			
2	Mrs Packletide's Tiger	✓		1			
3	The Letter		1	1			
4.	A Shady Plot				1		1
5	Patol Babu, Film Star				1		1
6.	Virtually True					1	1
PO	ETRY						
1.	The Frog and the Nightingale	✓		1			
2.	Mirror	✓		1			
3.	Not Marble, nor the Gilded Monuments		1	1			
4.	Ozymandias				1		1
5.	The Rime of the Ancient Mariner				1		1
6.	Snake					1	1

DR	AMA						
1.	The Dear Departed	✓		✓			
2.	Julius Caesar					1	✓
Ma	in Course Book						
1.	Health and Medicine	✓		1			
2.	Education		1	1			
3.	Science		1	1			
4.	Environment				✓		✓
5.	Travel and Tourism				1		✓
6.	National Integration					1	✓

$WORK\ BOOK^*\ -\ Suggested\ Break-up\ of\ Units\ for\ the\ Purpose\ of\ Classroom\ Teaching\ only\ -\ NOT\ FOR\ TESTING\ (see\ the\ note\ below).$

Term I

- 1. Determiners
- 2. Tenses
- 3. Subject-Verb Agreement
- 4. Non-Finites
- 5. Relatives
- 6. Connectors
- 7. Conditionals

Term II

- 8. Comparison
- 9. Avoiding Repetition
- 10. Nominalisation
- 11. Modals
- 12. Active and Passive
- 13. Reported Speech
- 14. Prepositions

* NOTE ON WORKBOOK

The suggested split up of the units of the Workbook reflects a distribution for the purpose of classroom teaching only. Since grammar and usage is not to be tested discreetly, but in an integrated manner, the split up as shown above will not restrict questions in the grammar section of SA I and SA II question papers to the specific units shown in the split up of Workbook units. Grammar will be tested recycling grammar items learnt over a period of time in a comprehensive manner. Teachers may adapt this suggested distribution for classroom teaching making modifications according to their specific needs. Similarly Formative Assessment of grammar items may also be carried out in an integrated manner along with the skills of Reading, Writing, Speaking and Listening as well as Literature.

- 1. Formative Assessment is **assessment 'for' learning.** Thus schools may adapt the above break-up as per their convenience.
- 2. All activities related to Formative Assessment such as Language games, quizzes, projects, role plays, dramatization, script writing etc must be done as 'in class' and 'in school' activities. In case, a field survey or visit is taken up it must be under the direct supervision of the teacher.

ENGLISH - LANGUAGE AND LITERATURE

Code No. 184

CLASSES IX-X

Background

Traditionally, language-learning materials beyond the initial stages have been sourced from literature: prose, fiction and poetry. While there is a trend for inclusion of a wider range of contemporary and authentic texts, accessible and culturally appropriate pieces of literature should play a pivotal role at the secondary stage of education. The English class should not be seen as a place merely to read poems and stories in, but an area of activities to develop the learner's imagination as a major aim of language study, and to equip the learner with communicative skills to perform various language functions through speech and writing.

Objectives

The general objectives at this stage are:

- to build greater confidence and proficiency in oral and written communication
- to develop the ability and knowledge required in order to engage in independent reflection and inquiry
- to use appropriate English to communicate in various social settings
- equip learners with essential language skills to question and to articulate their point of view.
- to build competence in the different registers of English
- to develop sensitivity to, and appreciation of, other varieties of English, Indian English, and the culture they reflect
- to enable the learner to access knowledge and information through reference skills (consulting a dictionary / thesaurus, library, internet etc.)
- to develop curiosity and creativity through extensive reading
- to facilitate self-learning to enable them to become independent learners
- to review, organise and edit their own work and work done by peers

At the end of this stage learners will be able to do the following:

- give a brief oral description of events / incidents of topical interest
- retell the contents of authentic audio texts (weather reports, public announcements, simple advertisements, short interviews, etc.)
- participate in conversations, discussions, etc. on topics of mutual interest in non-classroom situations
- narrate the story depicted pictorially or in any other non-verbal mode

- respond in writing to business letters, official communications
- read and identify the main points / significant details of texts like scripts of audio-video interviews, discussions, debates etc.
- write without prior preparation on a given topic and be able to defend or explain the position taken / views expressed in the form of article, speech, or a debate.
- write a summary of short lectures on familiar topics by making / taking notes
- write an assessment of different points of view expressed in a discussion / debate
- read poems effectively (with proper rhythm and intonation)
- to transcode information from a graph / chart to a description / report and write a dialogue, short story or report.

Language Items

In addition to consolidating the grammatical items practiced earlier, the courses at secondary level seek to reinforce the following explicitly:

- sequence of tenses
- reported speech in extended texts
- modal auxiliaries (those not covered at upper primary)
- non-finites (infinitives, gerunds, participles)
- conditional clauses
- complex and compound sentences
- phrasal verbs and prepositional phrases
- cohesive devices
- punctuation (semicolon, colon, dash, hyphen, parenthesis or use of brackets and exclamation mark)

Methods and Techniques

The methodology is based on a multi-skill, activity based, learner centred approach. Care is taken to fulfil the functional (communicative), literary (aesthetic) and cultural (sociological) needs of the learner. In this situation the teacher is the facilitator of learning, s(he) presents language items, contrives situations which motivates the child

to use English for the purposes of communication and expression. Aural-oral teaching and testing is an integral feature of the teaching-learning process. The electronic and print media could be used extensively. The evaluation procedure should be continuous and comprehensive. A few suggested activities are :

- Role playing
- Simulating real-to-life situations

- Dramatising and miming
- Problem solving and decision making
- Interpreting information given in tabular form and schedule
- Using newspaper clippings
- Borrowing situations from the world around the learners, from books and from other disciplines
- Using language games, riddles, puzzles and jokes
- Interpreting pictures / sketches / cartoons
- Debating and discussing
- Narrating and discussing stories, anecdotes, etc.
- Reciting poems
- Working in pairs and groups
- Using media inputs computer, television, video cassettes, tapes, software packages.

Assessment in class IX and X

The English curriculum aims at the harmonious development of the four language skills, and thus of the learners' communicative capacity. Teaching/testing objectives have been set for each of these skills, indicating the level of achievement expected of the learners. However, although it is possible to assess these skills and sub-skills, it is not possible to test all of them through a formal, time-bound examination. It is, therefore, essential to measure the level of attainment in these skills through Formative assessment, in addition to the Summative assessment. The overall pattern of the two modes of assessment at Class IX and X is as follows:

The academic year will be divided into two assessment periods:

Summative I- from April - September - 30 % weightage

Formative I - 10 %

Formative II-

Summative II - from October - March - 30 % weightage

Formative IV- 10%

Formative Assessment is a tool used by the teacher to continuously monitor student progress in a non-threatening, supportive environment. It involves regular descriptive feedback, a chance for the student to reflect on the performance, take advice and improve upon it. It involves students being an essential part of assessment from designing criteria to assessing self or peers. If used effectively it can improve student performance tremendously while raising the self esteem of the child and reducing the work load of the teacher.

Features of Formative Assessment

- is diagnostic and remedial
- makes the provision for effective feedback
- provides the platform for the active involvement of students in their own learning.
- enables teachers to adjust teaching to take account of the results of assessment
- recognizes the profound influence assessment has on the motivation and self-esteem of students, both of which are crucial influences on learning
- recognizes the need for students to be able to assess themselves and understand how to improve
- builds on students' prior knowledge and experience in designing what is taught.
- incorporates varied learning styles into deciding how and what to teach.
- encourages students to understand the criteria that will be used to judge their work
- offers an opportunity to students to improve their work after feedback,
- helps students to support their peers, and expect to be supported by them.

Formative Assessment is thus carried out during a course of instruction for providing continuous feedback to both the teachers and the learners for taking decisions regarding appropriate modifications in the transactional procedures and learning activities.

Continuous assessment refers to the assessment of student's achievement throughout the year, through a variety of activities field trips and visits outside the schools are also carried out within the school. Such activities may be formal or informal, but in order to assess listening and speaking skills, it is important that a large proportion of the marks allotted should be derived from informal procedures.

Conversation skills (Listening and Speaking)-Assessment in this area relates to the teaching/testing objectives for these two skills. In the skill-based approach to language learning, the importance of conversation skills cannot be underestimated.

At the end of each term, the teacher should be able to assess the level of each student's conversation skills, based on observation of their participation in the English classes. Whenever in the coursework the students are required to discuss role play, simulate, express a point of view etc., the teacher should monitor the activities and critically observe each student's participation. It is important to stress that informal assessment for conversation skills should be a regular, ongoing activity throughout the term. A Conversation Skill Assessment Scale is given below. For each skill, students may be awarded marks from 0 to 10, but specifications are given only for bands 1,3,5,7 and 9. Using this scale, a teacher can place a student at a particular band; for example, a student falling between bands 3 and 5 would be awarded 4 marks, and particularly deserving students could be awarded 10 marks. Students should be informed at the beginning of the year that their class participation will be assessed in this way.

Conversation Skills Assessment Scale

	Listening	Speaking			
Tł	ne Learner	Th	ne Learner		
3	shows general ability to understand words and phrases in a familiar context but cannot follow connected speech; has ability to follow short connected utterances in a familiar context;	1 3 5	shows ability to use only isolated words and phrases but cannot operate at connected speech level; in familiar situation, uses only short connected utter- ances with limited accuracy; shows ability to use more complex utterances with		
5	has ability to understand explicitly stated information in both familiar and unfamiliar contexts;		some fluency in longer discourse; still makes some errors which impede communication;		
7	understands a range of longer spoken texts with reasonable accuracy, and is able to draw inferences;	7	organises and presents thoughts in a reasonably logi- cal and fluent manner in unfamiliar situations; makes errors which do not interfere with communication;		
9	shows ability to interpret complex discourse in terms of points of view; adapts listening strat- egies to suit different purposes	9	can spontaneously adopt style, appropriate to purpose and audience; makes only negligible errors.		

The overall assessment policy for Class IX seeks to measure the four skills. Speaking has been covered under conversation skills, and is clearly not assessable through a written assignment. Listening and reading, however, can be assessed in this way, through activities which lead to a written product such as notes, a table or a summary. This type of assessment however should not be a test of writing skills. Students should be awarded marks as objectively as possible according to the extent to which they have understood, whether through reading or through listening. They should not be penalised in such assignments for errors in punctuation, spelling or grammar?

Other assignments, however, will focus on writing skills and involve extended writing. This takes place through writing skills activities in the Main Course Book, and via certain activities in the Literature Reader. Assessment of written work forms an important and integral part of the overall assessment of the student's ability in the use of the English language. It is in this area very often that subjectivity creeps in and mars the judgment in evaluation because of a lack of clear-cut guidelines for the teachers.

In the new curriculum for English, each student's written work has to be assessed throughout the year in an informal manner. For this, it becomes essential to provide a rating scale to help teachers to make formative assessment objective and uniform. The assignments should vary each year. Throughout the year, the teacher should keep a record of marks awarded for assignments and activities carried out as part of formative assessment.

Reading Project

Inculcating good reading habits in children has always been a concern for all stakeholders in education. The purpose is to create independent thinking individuals with the ability to not only create their own knowledge but also critically interpret, analyse and evaluate it with objectivity and fairness. This will also help students in learning and acquiring better language skills.

Creating learners for the 21st century involves making them independent learners who can 'learn, unlearn and relearn' and if our children are in the habit of reading they will learn to reinvent themselves and deal with the many challenges that lie ahead of them.

Reading is not merely decoding information or pronouncing words correctly, it is an interactive dialogue between the author and the reader in which the reader and author share their experiences and knowledge with each other which helps them to understand the text and impart meaning to the text other than what the author himself may have implied. Good readers are critical readers with an ability to arrive at a deeper understanding of not only the world presented in the book but also of the real world around them. They not only recall what they read but comprehend it too. Their critical reading and understanding of the text helps them create new understanding, solve problems, infer and make connections to other texts and experiences. Reading does not mean reading for leisure only but also for information, analysis and synthesis of knowledge. The child may be encouraged to read on topics as diverse as science and technology, politics and history. This will improve his/her critical thinking skills and also help in improving his/her concentration.

Reading any text should be done with the purpose of:-

- 1. reading silently at varying speeds depending on the purpose of reading;
- 2. adopting different strategies for different types of texts, both literary and non-literary;

- 3. recognising the organisation of a text;
- 4. identifying the main points of a text;
- 5. understanding relations between different parts of a text through lexical and grammatical cohesion devices;
- 6. anticipating and predicting what will come next.;
- 7. deducing the meaning of unfamiliar lexical items in a given context;
- 8. consulting a dictionary to obtain information on the meaning and use of lexical items;
- 9. analysing, interpreting, inferring (and evaluating) the ideas in the text;
- 10. selecting and extracting from text information required for a specific purpose;
- 11. retrieving and synthesising information from a range of reference material using study skills such as skimming and scanning;
- 12. interpreting texts by relating them to other material on the same theme (and to their own experience and knowledge); and
- 13. reading extensively on their own for pleasure;

A good reader is most often an independent learner and consequently an independent thinker capable of taking his/her own decisions in life rationally. Such a learner will most assuredly also be capable of critical thinking.

Reading a book should lead to creative and individual response to the author's ideas presented in the book in the form of:-

- short review
- dramatisation of the story
- commentary on the characters
- critical evaluation of the plot, story line and characters
- comparing and contrasting the characters within the story and with other characters in stories by the same author or by the other authors
- extrapolating about the story's ending or life of characters after the story ends
- defending characters' actions in the story.
- making an audio story out of the novel/text to be read out to younger children.
- Interacting with the author
- Holding a literature fest where various characters interact with each other
- Acting like authors/poets/dramatists, to defend their works and characters.
- Symposiums and seminars for introducing a book, an author, or a theme

- Finding similar text in other languages, native or otherwise and looking at differences and similarities.
- Creating graphic novels out of novels/short stories read
- Dramatising incidents from a novel or a story
- Creating their own stories
- 1. A Reading Project of 10 marks has been introduced in class IX & X.
- 2. Schools may use books of their own choice.
- 3. Schools can vary the level but at least one book per term is to be read by every child.

Teachers may opt for:-

- One book;
- Books by one author; or
- Books of one genre; to be read by the whole class.

Teacher may select books suitable to he age and level of the learners. Care ought to be taken to choose books that are appropriate in terms of language, theme and content and which do not hurt the sensibilities of any child.

Teachers may later suggest books from other languages but dealing with the same themes as an extended activity.

The Project should lead to independent learning/ reading skills and hence the chosen book/selection should not be taught in class, but may be introduced through activities and be left for the students to read at their own pace. Teachers may, however, choose to assess a child's progress or success in reading the book by asking for verbal or written progress reports, looking at the diary entries of students, engaging in a discussion about the book, giving a short quiz or a worksheet about the book/ short story. The mode of intermittent assessment may be decided by the teacher as she/he sees fit.

These may be used for Formative Assessment (F1, F2, F3 and F4) only. Various modes of assessment such as conducting Reviews, Discussions, Open Houses, Exchanges, Interact with the Author, writing scripts for plays can be considered.

ENGLISH - LANGUAGE AND LITERATURE

Code No. 184

Examination Specifications CLASS IX

Division of Syllabus for Term I (April-Sep	Total Weightage Assigned		
Summative Assessment I	Summative Assessment I		
Section	Marks		
Reading	20		
Writing	20		
Grammar	15		
Literature	35		
Formative Assessment		20%	
TOTAL	90	50%	

Division of Syllabus for Term II (Octobe	Total Weightage Assigned		
Summative Assessment II		30%	
Section	Marks		
Reading	20		
Writing	20		
Grammar	15		
Literature	35		
Formative Assessment		20%	
TOTAL	90	50%	

- 1. The total weightage assigned to Summative Assessment (SA I&II) IS 60%. The total weightagwe assigned to Formative Assessment (FA1, 2, 3, &4) is 40%. Out of the 40% assigned to Formative Assessment, 10% weightage is assigned to conversation skills (5% each in Term I&II) and 10% weightage to the Reading Project (at least 1 Book is to be read in each term and the Project will carry a weightage of 5% in each term)
- 2. The Summative Assessment I and Summative Assessment II is for ninety marks each. The weightige assigned to Summative Assessment II is 30% and the weightage assigned to Summative Assessment II is 30%.

SECTION A: READING 20 Marks

30 periods

- **Qs 1-4 This section will have four unseen passages** of a total length of 800 words. The arrangement within the reading section is as follows:
- Q 1&2: Five Multiple Choice Questions on each passage carrying 5 marks for each passage.
- Q 3&4: Five Supply Type Questions carrying 5 marks on each passage.

Out of the 20 marks, **4 marks will be for vocabulary**. The questions will test inference, evaluation and analysis. The passages may be extracts from poetry/factual/literary/discursive texts.

At least one passage will be an extract from a poem.

SECTION B: WRITING 20 Marks

40 periods

Q 5 Letter Writing: One out of two letters (formal/informal/email) in not more than 120-150 words based on verbal stimulus and context provided.

Types of letter: Informal - personal, such as to family and friends.

Formal - letters to the editor / the principal of a school.

Email - formal letters to the principal of the school or to the editor of a Newspaper or a Magazine. **8** Marks

Q 6 Writing an article, speech or debate based on a visual or verbal stimulus in not more than 120 words (One out of two).

8 Marks

SECTION C: GRAMMAR

Q 7 Writing a short composition in the form of **dialogue writing or story or report** of minimum **80 words (One out of two).**

15 Marks 45 Periods

- This section will assess Grammar items in context for 15 marks.
- This section will carry five questions of three marks each
- Out of five questions two questions (question 8 and 9) carrying 6 marks will have MCQs of three marks each .The test types for MCQs include:
 - Gap filling

- Sentence completion
- Dialogue Completion
- Questions 10, 11 and 12(carrying 3 marks each ie total 9 marks) will be based on response supplied by students. (Supply Type Questions)

These test types which will not be tested as MCQs include

- Sentence reordering
- Editing
- Omission
- Sentence transformation (including combining sentences)

The Grammar syllabus will include the following areas in class IX:

- 1. Tenses
- 2. Modals (have to/had to, must, should, need, ought to and their negative forms)
- 3. Use of passive voice
- 4. Subject verb concord
- 5. Reporting
 - (i). Commands and requests
 - (ii). Statements
 - (iii). Questions
- 6. Clauses:
 - (i) Noun clauses
 - (ii) Adverb clauses of condition and time
 - (iii) Relative clauses
- 7. Determiners, and
- 8. Prepositions

Note: No separate marks are allotted for any of the grammar items listed above since grammar will be tested in an integrated manner.

SECTION D: TEXT BOOKS

35 Marks 95 periods

Beehive - NCERT Text Book for Class IX

Q13 a) and b) Two extracts for reference to context (based on prose or play). These extracts would require effort on the part of the students to supply the responses.

Up to one mark in each extract will be for vocabulary. At least one question will be used for testing local and global comprehension and one question will be on interpretation. (20-30 words)

The extracts will carry 4 marks each.

8 Marks

- Q 14 Two out of three reference to context stanzas (based on poetry) followed by 3 MCQs to test local and global comprehension of the set text . The extracts will carry 3 marks each. (20-30 words) 6 Marks
- Q15. Three out of four short answer type questions based on prose or play to test local and global comprehension of theme and ideas -- 2 marks each. (30-40 words each)

 6 Marks
- Q16. One out of two long answer type questions extrapolative in nature based on prose or play. (Upto 80 words).

 5 Marks

Moments: NCERT Supplementary Reader for Class IX

10 Marks

- Q 17 One out of two long questions from supplementary reader to interpret, evaluate and analyze character, plot or situations occurring in the lessons to be answered in about 80 words.
 4 Marks
- Q 18 Two out of three short answer type questions based on factual aspects, interpretation and evaluation of a lesson. (40-50 words each) 3x2 = 6 Marks

NOTE: Teachers are advised to:

- i. encourage classroom interaction among peers, students and teachers through activities such as role play, group work etc,
- ii. reduce teacher-talking time and keep it to the minimum,
- iii. take up questions for discussion to encourage pupils to participate and to marshal their ideas and express and defend their views, and
- iv. use the scale of assessment for conversation skills to test the students for continuous assessment.

Besides measuring attainment, texts serve the dual purpose of diagnosing mistakes and areas of non-learning. To make evaluation a true index of learners' attainment, each language skill is to be assessed through a judicious mixture of different types of questions. In addition to the summative tests, formative assessment is essential to measure the level of attainment in the four language skills and the learners' communicative competence. Formative assessment should be done through 'in class' activities throughout the year.

Prescribed Books

1. **Beehive** - Textbook for Class IX Published by NCERT

2. **Moments** - Supplementary Reader for Class IX Sri Aurobindo Marg, New Delhi.

Reading Section:

Reading for comprehension, critical evaluation, inference and analysis is a skill to be tested formatively as well as summatively.

Writing Section:

All types of short and extended writing tasks will be dealt with in both I and II Term Summative as well as in Formative Assessment.

Grammar:

Grammar items mentioned in the syllabus will be taught and assessed formatively over a period of time. There will be no division of syllabus for Grammar in the summative assessments for the two terms.

Syllabus for Terms

S.No. Text Books	First Term (April - September)			Second Term (October - March)		
	FA 1 10	FA2 10	SA I 30	FA3 10	FA4 10	SA II 30
TEXT BOOK (Beehive)						
PROSE						
1. The fun they had	1		1			
2. The Sound of Music	1		1			
3. The little girl	1		✓			
4. ATruly Beautiful mind		✓	✓			
5. The Snake and the Mirror		1	✓			
6. My Childhood		✓	✓			
7. Packing				1		1
8. Reach for the Top				1		1
9. The Bond of Love					1	1
10. Kathmandu					1	1
11. If I were You					1	1

PO	ETRY						
1.	The Road not Taken	✓		1			
2.	Wind	✓		1			
3.	Rain on the Roof	✓		1			
4.	The Lake Isle of Innisfree		1	1			
5.	A Legend of the Northland		1	1			
6.	No Men are Foreign				1		1
7.	The Duck and the Kangaroo				1		1
8.	On Killing a Tree				✓		1
9.	The Snake Trying					1	1
10.	A Slumber did My Spirit Seal					✓	<
I	oplementary Reader oments)						
1.	The Lost Child	✓		✓			
2.	The Adventure of Toto	✓		✓			
3.	Ishwaran the Story Teller	✓		✓			
4.	In the Kingdom of Fools		✓	✓			
5.	The Happy Prince		✓	✓			
6.	Weathering the Storm in Ersama				1		✓
7.	The Last Leaf				1		1
8.	A House is Not a Home				1		✓
9.	The Accidental Tourist					1	✓
10.	The Beggar					1	1

- 1. Formative Assessment is **assessment 'for' learning.** Thus schools may adapt the above break-up as per their convenience.
- 2. All activities related to Formative Assessment such as language games, quizzes, projects, role plays, dramatisation, script writing etc must be done as 'in school' activities. In case, a field survey or visit is taken up, it must be under the direct supervision of the teacher.

ENGLISH - LANGUAGE AND LITERATURE

Code No. 184 Examination Specifications CLASS X

Division of Syllabus for Term I(April-	Total Weightage Assigned		
Summative Assessment I		30%	
Section	Marks		
Reading	20		
Writing	20	_	
Grammar	15		
Literature	35		
Formative Assessment		20%	
TOTAL	90	50%	

Division of Syllabus for Term II(Octob	Total Weightage Assigned		
Summative Assessment II		30%	
Section	Marks		
Reading	15		
Writing	15	1	
Grammar	15		
Literature	35		
Formative Assessment		20%	
TOTAL	90	50%	

- 1. The total weightage assigned to Summative Assessment (SA I&II) IS 60%. The total weightagwe assigned to Formative Assessment (FA1, 2, 3, &4) is 40%. Out of the 40% assigned to Formative Assessment, 10% weightage is assigned to conversation skills (5% each in Term I&II) and 10% weightage to the Reading Project (at least 1 Book is to be read in each term and the Project will carry a weightage of 5% in each term)
- 2. The Summative Assessment I and Summative Assessment II is for ninety marks each. The weightige assigned to Summative Assessment II is 30% and the weightage assigned to Summative Assessment II is 30%.

SECTION A: READING 20 Marks

30 periods

Qs 1-4 This section will have four unseen passages of a total length of 800 words. The arrangement within the reading section is as follows:

- Q 1&2: Five Multiple Choice Questions on each passage carrying 5 marks for each question.
- Q 3&4: Five Supply Type Questions carrying 5 marks on each passage.

Out of the 20 marks, 4 marks will be for vocabulary.

The questions will test inference, evaluation and analysis. The passages may be extracts from poetry/factual/literary/discursive texts.

At least one passage will be an extract from a poem.

SECTION B: WRITING

20 Marks 40 periods

Q 5 Letter Writing: One out of two letters (formal/informal/email) in not more than 120-150 words based on verbal stimulus and context provided.

Types of letter: Informal - personal, such as to family and friends.

Formal - letters to the editor / the principal of a school.

Email - formal letters to principal of the school or to the editor of a Newspaper or a Magazine. 8 Marks

- Q 6 Writing an article, speech or debate based on a visual or verbal stimulus in not more than 120 words (One out of two).8 Marks
- Q 7 Writing a short composition in the form of dialogue writing or story or report of minimum 80 words (One out of two).

 4 Marks

SECTION C: GRAMMAR

15 Marks 45 Periods

This section will assess Grammar items in context for 15 marks.

- This section will carry five questions of three marks each
- Out of five questions two questions (question 8 and 9) carrying 6 marks will have MCQs of three marks each .The test types for MCQs include:
 - Gap filling
 - Sentence completion
 - Dialogue Completion

• Questions 10, 11 and 12(carrying 3 marks each ie total 9 marks) will be based on response supplied by students. (Supply Type Questions)

These test types which will not be tested as MCQs include

- Sentence reordering
- Editing
- Omission
- Sentence transformation (including combining sentences)

The Grammar syllabus will include the following areas in class X:

- 1. Tenses
- 2. Modals (have to/had to, must, should, need, ought to and their negative forms)
- 3. Use of passive voice
- 4. Subject verb concord
- 5. Reporting
 - (i) Commands and requests
 - (ii) Statements
 - (iii) Questions
- 6. Clauses:
 - (i) Noun clauses
 - (ii) Adverb clauses of condition and time
 - (iii) Relative clauses
- 7. Determiners, and
- 8. Prepositions

Note: No separate marks are allotted for any of the grammar items listed above since grammar will be tested in an integrated manner.

SECTION D: TEXT BOOKS

35 Marks 95 Periods

First Flight-NCERT Text Book for Class X

Q13 a) and b) Two extracts for reference to context (based on prose or play). These extracts would require effort on the part of the students to supply the responses.

Up to one mark in each extract will be for vocabulary. At least one question will be used for testing local and global comprehension and one question will be on interpretation. (20-30 words)

The extracts will carry 4 marks each.

8 Marks

- Q 14 Two out of three reference to context stanzas (based on poetry) followed by 3 MCQs to test local and global comprehension of the set text .The extracts will carry 3 marks each.

 (20-30 words)

 6 Marks
- Q15. Three out of four short answer type questions based on prose or play to test local and global comprehension of theme and ideas -- 2 marks each. (30-40 words each)

 6 Marks
- Q16. One out of two long answer type questions extrapolative in nature based on prose or play. (Upto 80 words).

 5 Marks

Footprints without Feet: NCERT Supplementary Reader for Class X

10 Marks

- Q 17. One out of two long questions from supplementary reader to interpret, evaluate and analyze character, plot or situations occurring in the lessons to be answered in about 80 words.4 Marks
- Q 18. Two out of three short answer type questions based on factual aspects, interpretation and evaluation of a lesson. (40-50 words each)

 3x2 =6 Marks

NOTE: Teachers are advised to:

- i. encourage classroom interaction among peers, students and teachers through activities such as role play, group work etc,
- ii. reduce teacher-talking time and keep it to the minimum,
- iii. take up questions for discussion to encourage pupils to participate and to marshal their ideas and express and defend their views, and
- iv. use the scale of assessment for conversation skills to test the students for continuous assessment.

Besides measuring attainment, texts serve the dual purpose of diagnosing mistakes and areas of non-learning. To make evaluation a true index of learners' attainment, each language skill is to be assessed through a judicious mixture of different types of questions. In addition to the summative tests, formative assessment is essential to measure the level of attainment in the four language skills and the learners' communicative competence. Formative assessment should be done through 'in class' activities throughout the year.

Prescribed Books

1 **First Flight** -Textbook for Class X

Published by NCERT,

2 **Footprints without Feet -** Supplementary Reader for Class X

Sri Aurobindo Marg, New Delhi

Reading Section:

Reading for comprehension, critical evaluation, inference and analysis is a skill to be tested formatively as well as summatively.

Writing Section:

All types of short and extended writing tasks will be dealt with in both I and II Term Summative as well as in Formative Assessment.

Grammar:

Grammar items mentioned in the syllabus will be taught and assessed formatively over a period of time. There will be no division of syllabus for Grammar in the summative assessments for the two terms.

Syllabus for Terms

S.No. Text Books			First Term ril - Septen		Second Ter (October - Ma			
		FA 1 10	FA2 10	SA I 30	FA3 10	FA4 10	SA II 30	
	rature Reader st Flight)							
PRO	OSE							
1.	A Letter to God	✓		✓				
2.	Nelson Mandela: Long Walk to Freedom	✓		1				
3.	His First Flight	✓		1				
4.	Black Aeroplane		1	✓				
5.	From the Diary of Anne Frank		1	1				
6.	The Hundred Dresses-I		✓	✓				
7.	The Hundred Dresses-II		1	1				
8.	A Baker from Goa				✓		✓	
9.	Coorg				✓		1	
10.	Tea form Assam				1		1	
11.	Mijbil the otter					1	1	
12.	Madam Rides the Bus					1	1	
13.	The Sermon at Benares					1	1	
14.	The Proposal					1	1	

POF	ETRY						
1.	Dust of Snow	1		1			
2.	Fire and Ice	1		1			
3.	A Tiger in the zoo	1		1			
4.	How to tell Wild Animals	✓		1			
5.	The Ball Poem		1	1			
6.	Amanda		1	✓			
7.	Animals				1		✓
8.	The Trees				1		1
9.	Fog					1	1
10.	The Tale of Custard the Dragon					1	1
11.	For Anne Gregory					1	1
	plementary Reader otprints without Feet)						
1.	A Triumph of Surgery	1		✓			
2.	The Thief's Story	1		1			
3.	The Midnight Visitor	1		✓			
4.	A Question of Trust		1	1			
5.	Footprints without feet		1	1			
6.	The Making of a Scientist				1		1
7.	The Necklace				1		1
8.	The Hack Driver					1	1
9.	Bholi					1	1
10.	The Book that saved the Earth					1	1

Note:

- 1. Formative Assessment is assessment 'for' learning. Thus schools may adapt the above break-up as per their convenience.
- 2. All activities related to Formative Assessment such as language games, quizzes, projects, role plays dramatisation, script writing etc must be done as 'in class' and 'in school' activities. In case, a field survey or visit is taken up, it must be under the direct supervision of the teacher.

3. MATHEMATICS

(CODE NO. 041)

The Syllabus in the subject of Mathematics has undergone changes from time to time in accordance with growth of the subject and emerging needs of the society. The present revised syllabus has been designed in accordance with National Curriculum Framework 2005 and as per guidelines given in Focus Group on Teaching of Mathematics which is to meet the emerging needs of all categories of students. Motivating the topics from real life problems and other subject areas, greater emphasis has been laid on applications of various concepts.

The curriculum at Secondary stage primarily aims at enhancing the capacity of students to employ Mathematics in solving day-to-day life problems and studying the subject as a separate discipline. It is expected that students should acquire the ability to solve problems using algebraic methods and apply the knowledge of simple trigonometry to solve problems of heights and distances. Carrying out experiments with numbers and forms of geometry, framing hypothesis and verifying these with further observations form inherent part of Mathematics learning at this stage. The proposed curriculum includes the study of number system, algebra, geometry, trigonometry, mensuration, statistics, graphs and coordinate geometry etc.

The teaching of Mathematics should be imparted through activities which may involve the use of concrete materials, models, patterns, charts, pictures posters, games, puzzles and experiments.

OBJECTIVES

The broad objectives of teaching of Mathematics at secondary stage are to help the learners to:

- consolidate the Mathematical knowledge and skills acquired at the upper primary stage;
- acquire knowledge and understanding, particularly by way of motivation and visualization, of basic concepts, terms, principles and symbols and underlying processes and skills.
- develop mastery of basic algebraic skills;
- develop drawing skills;
- feel the flow of reasons while proving a result or solving a problem.
- apply the knowledge and skills acquired to solve problems and wherever possible, by more than one method.
- to develop positive ability to think, analyze and articulate logically;
- to develop awareness of the need for national integration, protection of environment, observance of small family norms, removal of social barriers, elimination of sex biases;
- to develop necessary skills to work with modern technological devices such as calculators, computers etc;

- to develop interest in Mathematics as a problem-solving tool in various fields for its beautiful structures and patterns, etc;
- to develop reverence and respect towards great Mathematicians for their contributions to the field of Mathematics.
- to develope interest in the subject by participating in related competitions.
- to acquaint students with different aspects of mathematics used in daily life.
- to develop an interest in students to study mathematics as a discipline.

General Instructions

- As per CCE guidelines, the syllabus of Mathematics for classes IX and X has been divided termwise.
- The units specified for each term shall be assessed through both formative and summative assessment.
- In each term, there will be two formative assessments, each carrying 10% weightage
- The summative assessment in term I will carry 30% weightage and the summative assessment in the II term will carry 30% weightage.
- Listed laboratory activities and projects will necessarily be assessed through formative assessments.

Course Structure Class IX

Fi	rst Term	Marks: 90	
UI	NITS	MARKS	
I.	NUMBER SYSTEM	17	
II.	ALGEBRA	25	
III	. GEOMETRY	37	
IV	CO-ORDINATE GEOMETRY	06	
V.	MENSURATION	05	
	TOTALTHEORY	90	

UNIT I: NUMBER SYSTEMS

1. REAL NUMBERS

(18) Periods

Review of representation of natural numbers, integers, rational numbers on the number line. Representation

of terminating / non-terminating recurring decimals, on the number line through successive magnification. Rational numbers as recurring/terminating decimals.

Examples of nonrecurring / non terminating decimals such as $\sqrt{2}$, $\sqrt{3}$, $\sqrt{5}$ etc. Existence of non-rational numbers (irrational numbers) such as $\sqrt{2}$, $\sqrt{3}$ and their representation on the number line. Explaining that every real number is represented by a unique point on the number line and conversely, every point on the number line represents a unique real number.

Existence of \sqrt{x} for a given positive real number x (visual proof to be emphasized).

Definition of *n*th root of a real number.

Recall of laws of exponents with integral powers. Rational exponents with positive real bases (to be done by particular cases, allowing learner to arrive at the general laws.)

Rationalization (with precise meaning) of real numbers of the type (& their combinations)

$$\frac{1}{a+b\sqrt{x}}$$
 & $\frac{1}{\sqrt{x+\sqrt{y}}}$ where x and y are natural number and a, b are integers.

UNIT II: ALGEBRA

1. POLYNOMIALS (23) Periods

Definition of a polynomial in one variable, its coefficients, with examples and counter examples, its terms, zero polynomial. Degree of a polynomial. Constant, linear, quadratic, cubic polynomials; monomials, binomials, trinomials. Factors and multiples. Zeros/roots of a polynomial / equation. State and motivate the Remainder Theorem with examples and analogy to integers. Statement and proof of the Factor Theorem. Factorization of $ax^2 + bx + c$, $a \ne 0$ where a, b, c are real numbers, and of cubic polynomials using the Factor Theorem.

Recall of algebraic expressions and identities. Further verification of identities of the type $(x+y+z)^2 = x^2 + y^2 + z^2 + 2xy + 2yz + 2zx$, $(x \pm y)^3 = x^3 \pm y^3 \pm 3xy$ $(x \pm y)$, $x^3 \pm y^3 = (x \pm y)$ $(x^2 \pm xy + y^2)$

 $x^3 + y^3 + z^3 - 3xyz = (x + y + z)(x^2 + y^2 + z^2 - xy - yz - zx)$ and their use in factorization of polymonials. Simple expressions reducible to these polynomials.

UNIT III: GEOMETRY

1. INTRODUCTION TO EUCLID'S GEOMETRY

(6) Periods

History - Geometry in India and Euclid's geometry. Euclid's method of formalizing observed phenomenon into rigorous mathematics with definitions, common/obvious notions, axioms/postulates and theorems. The five postulates of Euclid. Equivalent versions of the fifth postulate. Showing the relationship between axiom and theorem, for example.

(Axim) 1. Given two distinct points, there exists one and only one line through them.

(Theorem) 2. (Prove) two distinct lines cannot have more than one point in common.

2. LINES AND ANGLES

(10) Periods

- 1. (Motivate) If a ray stands on a line, then the sum of the two adjacent angles so formed is 180° and the converse.
- 2. (Prove) If two lines intersect, the vertically opposite angles are equal.
- 3. (Motivate) Results on corresponding angles, alternate angles, interior angles when a transversal intersects two parallel lines.
- 4. (Motivate) Lines, which are parallel to a given line, are parallel.
- 5. (Prove) The sum of the angles of a triangle is 180°.
- 6. (Motivate) If a side of a triangle is produced, the exterior angle so formed is equal to the sum of the two interiors opposite angles.

3. TRIANGLES (20) Periods

- 1. (Motivate) Two triangles are congruent if any two sides and the included angle of one triangle is equal to any two sides and the included angle of the other triangle (SAS Congruence).
- 2. (Prove) Two triangles are congruent if any two angles and the included side of one triangle is equal to any two angles and the included side of the other triangle (ASA Congruence).
- 3. (Motivate) Two triangles are congruent if the three sides of one triangle are equal to three sides of the other triangle (SSS Congruene).
- 4. (Motivate) Two right triangles are congruent if the hypotenuse and a side of one triangle are equal (respectively) to the hypotenuse and a side of the other triangle.
- 5. (Prove) The angles opposite to equal sides of a triangle are equal.
- 6. (Motivate) The sides opposite to equal angles of a triangle are equal.
- 7. (Motivate) Triangle inequalities and relation between 'angle and facing side' inequalities in triangles.

UNIT IV: COORDINATE GEOMETRY

1. COORDINATE GEOMETRY

(9) Periods

The Cartesian plane, coordinates of a point, names and terms associated with the coordinate plane, notations, plotting points in the plane, graph of linear equations as examples; focus on linear equations of the type Ax + By + C = 0 by writing it as y = mx + c.

UNIT V: MENSURATION

1. AREAS (4) Periods

Area of a triangle using Hero's formula (without proof) and its application in finding the area of a quadrilateral.

Course Structure Class IX

Se	cond Term	Marks: 90
Ul	NITS	MARKS
II.	ALGEBRA	16
III	GEOMETRY (Contd.)	38
V.	MENSU RATION (Contd.)	18
VI	. STATISTICS AND PROBABILITY	18
	TOTAL	90

UNIT II: ALGEBRA (Contd.)

2. LINEAR EQUATIONS IN TWO VARIABLES

(14) Periods

Recall of linear equations in one variable. Introduction to the equation in two variables. Prove that a linear equation in two variables has infinitely many solutions and justify their being written as ordered pairs of real numbers, plotting them and showing that they seem to lie on a line. Examples, problems from real life, including problems on Ratio and Proportion and with algebraic and graphical solutions being done simultaneously.

UNIT III: GEOMETRY (Contd.)

4. **QUADRILATERALS**

(10) Periods

- 1. (Prove) The diagonal divides a parallelogram into two congruent triangles.
- 2. (Motivate) In a parallelogram opposite sides are equal, and conversely.
- 3. (Motivate) In a parallelogram opposite angles are equal, and conversely.
- 4. (Motivate) A quadrilateral is a parallelogram if a pair of its opposite sides is parallel and equal.
- 5. (Motivate) In a parallelogram, the diagonals bisect each other and conversely.
- 6. (Motivate) In a triangle, the line segment joining the mid points of any two sides is parallel to the third side and (motivate) its converse.

5. AREA (4) Periods

Review concept of area, recall area of a rectangle.

- 1. (Prove) Parallelograms on the same base and between the same parallels have the same area.
- 2. (Motivate) Triangles on the same base and between the same parallels are equal in area and its converse.

6. CIRCLES (15) Periods

Through examples, arrive at definitions of circle related concepts, radius, circumference, diameter, chord, arc, subtended angle.

- 1. (Prove) Equal chords of a circle subtend equal angles at the center and (motivate) its converse.
- 2. (Motivate) The perpendicular from the center of a circle to a chord bisects the chord and conversely, the line drawn through the center of a circle to bisect a chord is perpendicular to the chord.
- 3. (Motivate) There is one and only one circle passing through three given non-collinear points.
- 4. (Motivate) Equal chords of a circle (or of congruent circles) are equidistant from the center(s) and conversely.
- 5. (Prove) The angle subtended by an arc at the center is double the angle subtended by it at any point on the remaining part of the circle.
- 6. (Motivate) Angles in the same segment of a circle are equal.
- 7. (Motivate) If a line segment joining two points subtendes equal angle at two other points lying on the same side of the line containing the segment, the four points lie on a circle.
- 8. (Motivate) The sum of the either pair of the opposite angles of a cyclic quadrilateral is 180° and its converse

7. CONSTRUCTIONS (10) Periods

- 1. Construction of bisectors of line segments & angles, 60°, 90°, 45° angles etc., equilateral triangles.
- 2. Construction of a triangle given its base, sum/difference of the other two sides and one base angle.
- 3. Construction of a triangle of given perimeter and base angles.

UNIT V: MENSURATION (Contd.)

2. SURFACE AREAS AND VOLUMES

(12) Periods

Surface areas and volumes of cubes, cuboids, spheres (including hemispheres) and right circular cylinders/cones.

UNIT VI: STATISTICS AND PROBABILITY

1. STATISTICS (13) Periods

Introduction to Statistics: Collection of data, presentation of data — tabular form, ungrouped / grouped, bar graphs, histograms (with varying base lengths), frequency polygons, qualitative analysis of data to choose the correct form of presentation for the collected data. Mean, median, mode of ungrouped data.

2. PROBABILITY (12) Periods

History, Repeated experiments and observed frequency approach to probability. Focus is on empirical probability. (A large amount of time to be devoted to group and to individual activities to motivate the concept; the experiments to be drawn from real - life situations, and from examples used in the chapter on statistics).

CLASS X

First Term Marks: 90

UNITS	MARKS
I. NUMBER SYSTEMS	11
II. ALGEBRA	23
III. GEOMETRY	17
IV TRIGONOMETRY	22
V STATISTICS	17
TOTAL	90

UNIT I: NUMBER SYSTEMS

1. REAL NUMBERS (15) Periods

Euclid's division lemma, Fundamental Theorem of Arithmetic - statements after reviewing work done earlier and after illustrating and motivating through examples, Proofs of results - irrationality of $\sqrt{2}$, $\sqrt{3}$, $\sqrt{5}$, decimal expansions of rational numbers in terms of terminating/non-terminating recurring decimals.

UNIT II: ALGEBRA

1. POLYNOMIALS (7) Periods

Zeros of a polynomial. Relationship between zeros and coefficients of quadratic polynomials. Statement and simple problems on division algorithm for polynomials with real coefficients.

2. PAIR OF LINEAR EQUATIONS IN TWO VARIABLES (15) Periods

Pair of linear equations in two variables and their graphical solution. Geometric representation of different possibilities of solutions/inconsistency.

Algebraic conditions for number of solutions. Solution of a pair of linear equations in two variables algebraically - by substitution, by elimination and by cross multiplication. Simple situational problems must be included. Simple problems on equations reducible to linear equations may be included.

UNIT III: GEOMETRY

1. TRIANGLES (15) Periods

Definitions, examples, counter examples of similar triangles.

- 1. **(Prove)** If a line is drawn parallel to one side of a triangle to intersect the other two sides in distinct points, the other two sides are divided in the same ratio.
- 2. (Motivate) If a line divides two sides of a triangle in the same ratio, the line is parallel to the third side.
- 3. (Motivate) If in two triangles, the corresponding angles are equal, their corresponding sides are proportional and the triangles are similar.
- 4. (Motivate) If the corresponding sides of two triangles are proportional, their corresponding angles are equal and the two triangles are similar.
- 5. (Motivate) If one angle of a triangle is equal to one angle of another triangle and the sides including these angles are proportional, the two triangles are similar.
- 6. (Motivate) If a perpendicular is drawn from the vertex of the right angle of a right triangle to the hypotenuse, the triangles on each side of the perpendicular are similar to the whole triangle and to each other.
- 7. **(Prove)** The ratio of the areas of two similar triangles is equal to the ratio of the squares on their corresponding sides.
- 8. **(Prove)** In a right triangle, the square on the hypotenuse is equal to the sum of the squares on the other two sides.
- 9. **(Prove)** In a triangle, if the square on one side is equal to sum of the squares on the other two sides, the angles opposite to the first side is a right traingle.

UNIT IV: TRIGONOMETRY

1. INTRODUCTION TO TRIGONOMETRY

(10) Periods

Trigonometric ratios of an acute angle of a right-angled triangle. Proof of their existence (well defined); motivate the ratios, whichever are defined at 0° & 90° . Values (with proofs) of the trigonometric ratios of 30° , 45° & 60° . Relationships between the ratios.

2. TRIGONOMETRIC IDENTITIES

(15) Periods

Proof and applications of the identity $\sin^2 A + \cos^2 A = 1$. Only simple identities to be given. Trigonometric ratios of complementary angles.

UNIT VII: STATISTICS AND PROBABILITY

1. STATISTICS (18) Periods

Mean, median and mode of grouped data (bimodal situation to be avoided). Cumulative frequency graph.

CLASS-X

Second Term Marks: 90

UNITS	MARKS
II. ALGEBRA (Contd.)	23
III. GEOMETRY (Contd.)	17
IV. TRIGONOMETRY (Contd.)	08
V. PROBABILITY	08
VI. COORDINATE GEOMETRY	11
VII. MENSURATION	23
TOTAL	90

UNIT II: ALGEBRA (Contd.)

3. QUADRATIC EQUATIONS

(15) Periods

Standard form of a quadratic equation $ax^2 + bx + c = 0$, $(a \ne 0)$. Solution of the quadratic equations (only real roots) by factorization, by completing the square and by using quadratic formula. Relationship between discriminant and nature of roots.

Problems related to day to day activities to be incorporated.

4. ARITHMETIC PROGRESSIONS

(8) Periods

Motivation for studying AP. Derivation of standard results of finding the n^{th} term and sum of first n terms and their application in solving daily life problems.

UNIT III : GEOMETRY (Contd.)

2. CIRCLES (8) Periods

Tangents to a circle motivated by chords drawn from points coming closer and closer to the point.

- 1. (**Prove**) The tangent at any point of a circle is perpendicular to the radius through the point of contact.
- 2. **(Prove)** The lengths of tangents drawn from an external point to circle are equal.

3. CONSTRUCTIONS

(8) Periods

- 1. Division of a line segment in a given ratio (internally)
- 2. Tangent to a circle from a point outside it.
- 3. Construction of a triangle similar to a given triangle.

UNIT IV: TRIGONOMETRY

3. HEIGHTS AND DISTANCES

(8) Periods

Simple and believable problems on heights and distances. Problems should not involve more than two right triangles. Angles of elevation / depression should be only 30° , 45° , 60° .

UNIT V: STATISTICS AND PROBABILITY

2. PROBABILITY (10) Periods

Classical definition of probability. Connection with probability as given in Class IX. Simple problems on single events, not using set notation.

UNIT VI: COORDINATE GEOMETRY

1. LINES (In two-dimensions)

(14) Periods

Review the concepts of coordinate geometry done earlier including graphs of linear equations. Awareness of geometrical representation of quadratic polynomials. Distance between two points and section formula (internal). Area of a triangle.

UNIT VII: MENSURATION

1. AREAS RELATED TO CIRCLES

(12) Periods

Motivate the area of a circle; area of sectors and segments of a circle. Problems based on areas and perimeter/circumference of the above said plane figures. (In calculating area of segment of a circle, problems should be restricted to central angle of 60° , 90° & 120° only. Plane figures involving triangles, simple quadrilaterals and circle should be taken.)

2. SURFACE AREAS AND VOLUMES

(12) Periods

- (i) Problems on finding surface areas and volumes of combinations of any two of the following: cubes, cuboids, spheres, hemispheres and right circular cylinders/cones. Frustum of a cone.
- (ii) Problems involving converting one type of metallic solid into another and other mixed problems. (Problems with combination of not more than two different solids be taken.)

RECOMMENDED BOOKS

- 1. Mathematics Textbook for class IX NCERT Publication
- 2. Mathematics Textbook for class X NCERT Publication
- 3. Guidelines for Mathematics laboratory in schools, class IX CBSE Publication
- 4. Guidelines for Mathematics laboratory in schools, class X CBSE Publication
- 5. A hand book for designing mathematics laboratory in schools NCERT Publication
- 6. Laboratory manual Mathematics, secondary stage NCERT Publication.

4. SCIENCE

(Code No. 086 / 090)

The subject of Science plays an important role in developing in children well-defined abilities in cognitive, affective and psychomotor domains. It augments the spirit of enquiry, creativity, objectivity and asthetic sensibility.

Whereas the upper primary stage demands that plentiful opportunities should be provided to the students to engage them with the processes of science like observing, recording observations, drawing, tabulation, plotting graphs etc., the secondary stage expects abstraction and quantitative reasoning to occupy a more central place in the teaching and learning of Science. Thus, the idea of atoms and molecules being the building blocks of matter makes its appearance, as does Newton's law of Gravitation.

The present syllabus has been designed around six broad themes viz. Food, Materials, The World of The Living, How Things Work, Moving Things, People and Ideas, Natural Phenomenon and Natural Resources. Special care has been taken to avoid temptation of adding too many concepts than can be comfortably learnt in the given time frame. No attempt has been made to be comprehensive.

At this stage, while science is still a common subject, the disciplines of Physics, Chemistry and Biology begin to emerge. The students should be exposed to experiences as well as modes of reasoning that are typical of the subject.

General Instructions:

General Instructions:-

- 1. The units specified for each term shall be assessed through both Formative each Summative assessments.
- 2. In each term, there will be two formative assessments each carrying 10% weightage.
- 3. The summative assessment in each term will carry 30% weightage.
- 4. Hands on practical examination will be conducted through formative assessment in every term with 20% weightage of total term marks.
- 5. Assessment of Practical Skills through MCQ will carry 20% weightage in each summative assessment.

COURSE STRUCTURE

CLASS IX

First	Term	Marks : 90		
Unit	s		Marks	
I.	Food		13	
II.	Matter - Its nature and behaviour		29	
III.	Organisation in living world		18	
IV.	Motion, Force and Work		30	
		Total	90	

Theme: Food (10 Periods)

Unit: Food

Plant and animal breeding and selection for quality improvement and management; use of fertilizers, manures; protection from pests and diseases; organic farming.

Theme: Materials (22 Periods)

Unit: Matter - Nature and behaviour

Definition of matter; solid, liquid and gas; characteristics - shape, volume, density; change of state-melting (absorption of heat), freezing, evaporation (Cooling by evaporation), condensation, sublimation.

Nature of matter: Elements, compounds and mixtures. Heterogenous and homogenous mixtures, colloids and suspensions.

Theme: The World of The Living

(22 Periods)

Unit: Organization in the living world.

Cell - Basic Unit of life: Cell as a basic unit of life; prokaryotic and eukaryotic cells, multicellular organisms; cell membrane and cell wall, cell organelles; chloroplast, mitochondria, vacuoles, endoplasmic reticulum, golgi apparatus; nucleus, chromosomes - basic structure, number.

TISSUES, Organs, Organ System, Organism

Structure and functions of animal and plant tissues (four types in animals; meristematic and permanent tissues in plants).

Theme: Moving Things, People and Ideas

(36 Periods)

Unit: Motion, force and work

Motion: Distance and displacement, velocity; uniform and non-uniform motion along a straight line; acceleration, distance-time and velocity-time graphs for uniform motion and uniformly accelerated motion, equations of motion by graphical method; elementary idea of uniform circular motion.

Force and Newton's laws: Force and motion, Newton's laws of motion, inertia of a body, inertia and mass, momentum, force and acceleration. Elementary idea of conservation of momentum, action and reaction forces.

Gravitation: Gravitation; universal law of gravitation, force of gravitation of the earth (gravity), acceleration due to gravity; mass and weight; free fall

PRACTICALS

Practical should be conducted alongside the concepts taught in theory classes

List of Experiments

1. To test (a) the presence of starch in the given food sample (b) the presence of the adulterant metanil yellow in dal

2. To prepare

- a) a true solution of common salt, sugar and alum
- b) a suspension of soil, chalk powder and fine sand in water
- c) a colloidal of starch in water and egg albumin in water and distinguish between these on the basis of
 - transparency
 - filtration criterion
 - stability

3. To prepare

- a) a mixture
- b) a compound

using iron filings and sulphur powder and distinguish between these on the basis of:

- i. appearance i.e., homogeneity and heterogeneity
- ii. behaviour towards a magnet
- iii. behaviour towards carbon disulphide as a solvent.
- iv. effect of heat.
- 4. To carry out the following reactions and classify them as physical or chemical changes.
 - a. Iron with copper sulphate solution in water.
 - b. Burning of magnesium in air.
 - c. Zinc with dilute sulphuric acid
 - d. Heating of copper sulphate
 - e. Sodium sulphate with barium chloride in the form of their solutions in water.
- 5. To prepare stained temporary mounts of (a) onion peel and (b) human cheek cells and to record observations and draw their labeled diagrams.
- 6. To identify parenchyma and sclerenchyma tissues in plants, striped muscle fibers and nerve cells in animals, from prepared slides and to draw their labeled diagrams.
- 7. To separate the components of a mixture of sand, common salt and ammonium chloride (or camphor) by sublimation.
- 8. To determine the melting point of ice and the boiling point of water.
- 9. To study the third law of motion using two spring balances.
- 10. To determine the mass percentage of water imbibed by raisins.

COURSE STRUCTURE

CLASS IX

Sec	cond Term	Ma	rks : 90
Un	its		Marks
I.	Matter - Its nature and behaviour		17
II.	Organisation in the living world		25
III.	Motion, Force and Work		36
IV	Our Environment		12
		Total	90
		_	_

Theme: Materials (28 Periods)

Unit: Matter - Nature and Behaviour

Particle nature, basic units: atoms and molecules. Law of constant proportions. Atomic and molecular masses.

Mole Concept: Relationship of mole to mass of the particles and numbers. Valency. Chemical formula of common compounds.

Structure of atom: Electrons, protons and neutrons; Isotopes and isobars.

Theme: The World of The Living

(23 Periods)

Unit: Organization in the living world.

Biological Diversity: Diversity of plants and animals - basic issues in scientific naming, basis of classification. Hierarchy of categories / groups, Major groups of plants (salient features) (Bacteria, Thalophyta, Bryo phyta, Pteridophyta, gymnosperms and Angiosperms). Major groups of animals (salient features) (Non-chordates upto phyla and chordates upto classes).

Health and diseases: Health and its failure. Infectious and Non-infectious diseases, their causes and manifestation. Diseases caused by microbes (Virus, Bacteria and protozoans) and their prevention, Principles of treatment and prevention. Pulse polio programmes.

Theme: Moving Things, People and Ideas

(24 Periods)

Unit: Motion, force and work

Floatation: Thrust and pressure. Archimedes' principle, buoyancy, elementary idea of relative density.

Work, energy and power: Work done by a force, energy, power; kinetic and potential energy; law of conservation of energy.

Sound: Nature of sound and its propagation in various media, speed of sound, range of hearing in humans; ultrasound; reflection of sound; echo and SONAR.

Structure of the human ear (auditory aspect only).

Theme: Natural Resources (15 Periods)

Unit: Our environment

Physical resources: Air, Water, Soil.

Air for respiration, for combustion, for moderating temperatures, movements of air and its role in bringing rains across India.

Air, water and soil pollution (brief introduction). Holes in ozone layer and the probable damages.

Bio-geo chemical cycles in nature: water, oxygen, carbon, nitrogen

PRACTICALS

Practical should be conducted alongside the concepts taught in theory classes

SECOND TERM

- 1. To verify laws of reflection of sound.
- 2. To determine the density of solid (denser than water) by using a spring balance and a measuring cylinder.
- 3. To establish the relation between the loss in weight of a solid when fully immersed in
 - a. tap water
 - b. strongly salty water, with the weight of water displaced by it by taking at least two different solids.
- 4. To observe and compare the pressure exerted by a solid iron cuboid on fine sand/ wheat flour while resting on its three different faces and to calculate the pressure exerted in the three different cases.
- 5. To determine the velocity of a pulse propagated through a stretched string/slinky.
- 6. To study the characteristic of spirogyra/Agaricus, Moss/Fern, Pinus (either with male or female conre) and an Angiospermic plant. Draw and give two identifying features of groups they belong to.
- 7. To observe and draw the given specimens-earthworm, cockroach, bony fish and bird. For each specimen record
 - a. one specific feature of its phylum
 - b. one adaptive feature with reference to its habitat.
- 8. To verify the law of conservation of mass in a chemical reaction.
- 9. To study the external features of root, stem, leaf and flower of monocot and dicot plants.
- 10. To study the life cycle of mosquito.

COURSE STRUCTURE

CLASS X

Marks : 90	
Marks	
33	
21	
29	
07	
Total 90	
	Marks 33 21 29 07

Theme: Materials (30 Periods)

Unit: Chemical Substances - Nature and Behaviour

Chemical reactions: Chemical Equation, Balanced chemical equation, implications of a balanced chemical equation, types of chemical reactions: combination, decomposition, displacement, double displacement, precipitation, neutralization, oxidation and reduction.

Acids, bases and salts: Their definitions in terms of furnishing of H+ and OH- ions, General properties, examples and uses, concept of pH scale(Definition relating to logarithm not required), importance of pH in everyday life; preparation and uses of sodium hydroxide, Bleaching powder, Baking soda, washing soda and Plaster of Paris.

Metals and non metals: Properties of metals and non-metals, reactivity series, formation and properties of ionic compounds, basic metallurgical processes, corrosion and its prevention

Theme: The world of The Living

(20 Periods)

Unit: World of Living

Life Processes: "living being". Basic concept of nutrition, respiration, transport and excretion in plants and animals.

Control and Co-ordination in Animals and Plants: Tropic movements in plants; Introduction to plant hormones; control and co-ordination in animals: nervous system; voluntary, involuntary and reflex action, chemical co-ordination: animal hormones.

Theme: How things work.

(32 Periods)

Unit: Effects of Current

Electric current, potential difference and electric current. Ohm's law; Resistance, Resistivity, Factors on which the resistance of a conductor depends. Series combination of resistors, parallel combination of resistors and its applications in daily life. Heating effect of Electric current and its applications in daily life. Electric Power, Inter relation between P, V, I and R.

Magnetic effects of current: Magnetic field, field lines, field due to a current carrying conductor, field due to current carrying coil or solenoid; Force on current carrying conductor, Fleming's left hand rule. Electro magnetic induction. Induced potential difference, Induced current. Fleming's Right Hand Rule, Direct current. Alternating current: frequency of AC. Advantage of AC over DC. Domestic electric circuits.

Theme: Natural Resources

(08 periods)

Sources of energy: Different forms of energy, conventional and non-conventional sources of energy: fossil fuels, solar energy; biogas; wind, water and tidal energy; nuclear energy. Renewable versus non-renewable sources.

PRACTICALS

Practical should be conducted alongside the concepts taught in theory classes

FIRST TERM

- 1. To find the pH of the following samples by using pH paper/universal indicator.
 - a. Dilute Hydrochloric acid
 - b. Dilute NaOH solution
 - c. Dilute ethanoic acid solution
 - d. Lemon juice
 - e. Water
 - f. Dilute sodium bicarbonate solution.
- 2. To study the properties of acids and bases HCl & NaOH by their reaction with
 - a. Litmus solution (Blue/Red)
 - b. Zinc metal
 - c. Solid sodium carbonate
- 3. To perform and observe the following reactions and classify them into:
 - i. Combination reaction
 - ii. Decomposition reaction
 - iii. Displacement reaction
 - iv. Double displacement reaction
 - 1) Action of water on quick lime.
 - 2) Action of heat on ferrous sulphate crystals
 - 3) Iron nails kept in copper sulphate solution
 - 4) Reaction between sodium sulphate and barium chloride solutions.

- 4. a) To observe the action of Zn, Fe, Cu and Al metals on the following salt solutions.
 - a. $ZnSO_4$ (aq.)
 - b. FeSO₄ (aq.)
 - c. CuSO₄(aq.)
 - d. $Al_2(SO_4)_3(aq.)$
- b) Arrange Zn, Fe, Cu and Al metals in the decreasing order of reactivity based on the above result.
- 5. To study the dependence of potential difference (V) across a resistor on the current (I) passing through it and determine its resistance. Also plot a graph between V and I.
- 6. To determine the equivalent resistance of two resistors when connected in series.
- 7 To determine the equivalent resistance of two resistors when connected in parallel.
- 8 To prepare a temporary mount of a leaf peel to show stomata.
- 9 To show experimentally that light is necessary for photosynthesis.
- 10 To show experimentally that carbon dioxide is given out during respiration.

SECOND TERM

CLASS X

Second Term	Marks: 90		
Units	Marks		
I. Chemical Substances -Nature and Behaviour		23	
II. World of living		30	
III. Natural Phenomena		09	
IV Natural Resources		08	
	Total	90	

Theme: Materials (25 Periods)

Unit: Chemical Substances - Nature and Behaviour

Carbon compounds: Covalent bonding in carbon compounds. Versatile nature of carbon. Homologous series Nomenclature of carbon compounds containing functional groups (halogens, alcohol, ketones, aldehydes, alkanes and alkynes), difference between saturated hydrocarbons and unsaturated hydrocarbons. Chemical properties of carbon compounds (combustion, oxidation, addition and substitution reaction). Ethanol and Ethanoic acid (only properties and uses), soaps and detergents.

Periodic classification of elements: Need for classification, Modern Periodic table, gradation in Properties, valency, Atomic number, metallic and non-metallic properties.

Theme: The world of The Living

(30 Periods)

Unit: World of living

Reproduction: Reproduction in animal and plants (asexual and sexual) reproductive health-need for and methods of family planning. safe sex vs HIV/AIDS. Child bearing and women's health.

Heridity and evolution : Heredity; Mendel's contribution- Laws for inheritance of traits: Sex determination: brief introduction; Basic concepts of evolution.

Theme: Natural Phenomena

(23 Periods)

Unit: Reflection of light at curved surfaces, Images formed by spherical mirrors, centre of curvature, principal axis, principal focus, focal length. Mirror Formula (Derivation not required), Magnification.

Refraction; laws of refraction, refractive index.

Refraction of light by spherical lens, Image formed by spherical lenses, Lens formula (Derivation not required), Magnification. Power of a lens; Functioning of a lens in human eye, defects of vision and their corrections, applications of spherical mirrors and lenses.

Refraction of light through a prism, dispersion of light, scattering of light, applications in daily life.

Theme: Natural Resources

(12 Periods)

Unit: Conservation of natural resources

Management of natural resources. Conservation and judicious use of natural resources. Forest and wild life, coal and petroleum conservation. Examples of People's participation for conservation of natural resources.

The Regional environment: Big dams: advantages and limitations; alternatives if any. Water harvesting. Sustainability of natural resources.

Our environment : Eco-system, Environmental problems, Ozone depletion, waste production and their solutions. Biodegradable and non-biodegradable, substances.

PRACTICALS

Practical should be conducted alongside the concepts taught in theory classes

SECOND TERM

- 1. To study the following properties of acetic acid (ethanoic acid):
 - i) odour
 - ii) solubility in water
 - iii) effect on litmus
 - iv) reaction with sodium bicarbonate

- 2. To study saponification reaction for preparation of soap.
- 3. To study the comparative cleaning capacity of a sample of soap in soft and hard water.
- 4. To determine the focal length of
 - i. Concave mirror
 - ii. Convex lens

by obtaining the image of a distant object.

- 5. To trace the path of a ray of light passing through a rectangular glass slab for different angles of incidence. Measure the angle of incidence, angle of refraction, angle of emergence and interpret the result.
- 6. To study (a) binary fission in Amoeba and (b) budding in yeast with the help of prepared slides.
- 7. To trace the path of the rays of light through a glass prism.
- 8. To draw the images of an object formed by a convex lens when placed at various positions.
- 9. To study homology and analogy with the help of preserved / available specimens of either animals or plants.
- 10. To identify the different parts of an embryo of a dicot seed (Pea, gram or red kidney bean).

RECOMMENDED BOOKS:

Science - Textbook for class IX - NCERT Publication

Science - Textbook for class X - NCERT Publication

Assessment of Practical Skills in Science - Class IX - CBSE Publication

Assessment of Practical Skills in Science - Class X - CBSE Publication

Laboratory Manual Science - Class IX, NCERT Publication

Laboratory Manual Science - Class X, NCERT Publication

5. SOCIAL SCIENCE

CODE NO. 087

RATIONALE

Social Science is a compulsory subject upto secondary stage of school education. It is an integral component of general education because it helps the learners in understanding the environment in its totality and developing a broader perspective and an empirical, reasonable and humane outlook. This is of crucial importance because it helps them grow into well-informed and responsible citizens with necessary attributes and skills for being able to participate and contribute effectively in the process of development and nation-building.

The social science curriculum draws its content mainly from geography, history, political science and economics. Some elements of sociology and commerce are also included. Together they provide a comprehensive view of society-over space and time, and in relation to each other. Each subject's distinct methods of enquiry help the learners understand society from different angles and form a holistic view.

OBJECTIVES

The main objectives of this syllabus are:

- to develop an understanding of the processes of change and development-both in terms of time and space, through which human societies have evolved.
- to make learners realise that the process of change is continuous and any event or phenomenon or issue cannot be viewed in isolation but in a wider context of time and space.
- to develop an understanding of contemporary India with its historical perspective, of the basic framework of the goals and policies of national development in independent India, and of the process of change with appropriate connections to world development.
- to deepen knowledge about and understanding of India's freedom struggle and of the values and ideals that it
 represented, and to develop an appreciation of the contributions made by people of all sections and regions of the
 country.
- to help learners understand and cherish the values enshrined in the Indian Constitution and to prepare them for their roles and responsibilities as effective citizens of a democratic society.
- to deepen the knowledge and understanding of India's environment in its totality, their interactive processes and effects on the future quality of people's lives
- to facilitate the learners to understand and appreciate the diversity in the land and people of the country with its underlying unity.
- to develop an appreciation of the richness and variety of India's heritage-both natural and cultural and the need for its preservation.
- to promote an understanding of the issues and challenges of contemporary India-environmental, economic and social, as part of the development process.
- to help pupils acquire knowledge, skills and understanding to face the challenges of contemporary society as individuals and groups and learn the art of living a confident and stress-free life as well as participating effectively in the community
- to develop scientific temper by promoting the spirit of enquiry and following a rational and objective approach in analysing and evaluating data and information as well as views and interpretations
- to develop academic and social skills such as critical thinking, communicating effectively both in visual and verbal forms- cooperating with others, taking initiatives and providing leadership in solving others' problems
- to develop qualities clustered around the personal, social, moral, national and spiritual values that make a person humane and socially effective.

CLASS IX

Time: 3 Hrs. Marks: 90

	UNIT	TERM 1	TERM 2	
1	India and the Contemporary World - I	23	23	
2	India -Land and the People	23	23	
3	Democratic Politics I	22	22	
4	Understanding Economic Development-I	22	22	
5	Disaster Management (Through Project & Assessments)	-	-	
	TOTAL	90	90	

The prescribed syllabus will be assessed using formative and summative assessments in the following manner:

	Term-I	Term-II	Total
Formative Assessment 1 and 2, 3 and 4	20%	20%	40%
Summative Assessment 1 and 2	30%	30%	60%
TOTAL	50%	50%	100%

The formative assessment will comprise of projects, assignments, activities and class tests/periodic tests for which Board has already issued guidelines to the schools. The Summative assessment will comprise of Theory paper as per the prescribed design of the Question Paper.

Class IX

Unit 1: India and the Contemporary World - I

40 Periods

Themes	Objectives
Term I	□ In each of the themes in this unit students would
Two themes from the first sub-unit and one each from the second and third subunits could be studied.	be made familiar with extracts of speeches, political declarations, as well as the politics of
Sub-unit 1.1: Events and processes.	caricatures, posters and engravings. Students
In this unit the focus is on three events and processes that have in major ways shaped the identity of the modern world. Each represents a different form of politics, and a specific combination of forces. One event is linked to the growth of liberalism and democracy, one with socialism, and one with a negation of both democracy and socialism.	 would learn how to interpret these kinds of historical evidences. Familiarize students with the names of people involved, the different types of ideas that inspired the revolution, the wider forces that shaped it. Show how written, oral and visual material can
Two themes of the following:	be used to recover the history of revolutions.
1. French Revolution:	□ Explore the history of socialism through a study

Themes

(a) The Ancient Regime and its crises. (b) The social forces that led to the revolution. (c) The different revolutionary groups and ideas of the time. (d) The legacy.

Compulsory (Chapter-1)

2. Russian Revolution.

(a) The crises of Tzarism. (b) The nature of social movements between 1905 and 1917. (c) The First World War and foundation of Soviet state. (d) The legacy. (Chapter 2)



(a) The growth of social democracy (b) The crises in Germany. (b) The basis of Hitler's rise to power. (c) The ideology of Nazism.(d) The impact of Nazism. (Chapter 3)

Term II

Sub-unit 1.2: Economies and Livelihoods

The themes in this section will focus on how different social groups grapple with the changes in the contemporary world and how these changes affect their lives.

Any one theme of the following:

4. Pastoralists in the modern world.

(a) Pastoralism as a way of life. (b) Different forms of pastoralism. (c) What happens to pastoralism under colonialism and modern states?

Case studies: focus on two pastoral groups, one from Africa and one from India. (Chapter 5)

5. Forest society and colonialism:

(a) Relationship between forests and livelihoods. (b) Changes in forest societies under colonialism.

Case studies: focus on two forest movements one in colonial India (Bastar) and one in Indonesia. (Chapter 4)

Objectives

of the Russian revolution.

- Familiarize students with the names of people involved, the different types of ideas that inspired the revolution.
- Discuss the critical significance of Nazism in shaping the politics of modern world.
- Familiarize students with the speeches and writings of Nazi leaders.

- Consider what happens to pastoralists and pastoralism in the modern world, with the formation of modern states, marking of boundaries, processes of sedentarization, contraction of pastures, and expansion of markets.
- Point to the varying patterns of developments within pastoral societies in different places.
- Look at the impact of colonialism on forest societies, and the implication of scientific forestry.
- Discuss the social and cultural world of forest communities through the study of specific revolts.
- Understand how oral traditions can be used to explore tribal revolts.
- Show the different processes through which agrarian transformation may occur in the modern world.

	Themes	Objectives		
6.	Farmers and peasants:			
	(a) Histories of the emergence of different forms of farming and peasant societies. (b) Changes within rural economies in the modern world.	 Understand how agricultural systems in India are different from that in other countries. 		
	Case studies: focus on contrasting forms of rural change and different forms of rural societies (expansion of large-scale wheat and cotton farming in USA, rural economy	Familiarize students with the idea that large scale farming, small scale production, shifting agriculture operate on different principles and have different histories.		
	and the Agricultural Revolution in England, and small peasant production in colonial India) (Chapter 6)	 Suggest how sports also have a history and that it is linked up with the politics of power and domination. 		
Ter	rm II	 Introduce students to some of the stories in 		
Sul	o-unit 1.3 : Culture, Identity and Society	cricket that have historical significance.		
The themes in this unit will consider how issues of culture are linked up to the making of contemporary world.		_ ~		
An	y one of the following :	Show how clothing has a history, and how it is linked to questions of cultural identity.		
7.	Sports and politics:	Discuss how clothing has been the focus of		
	The story of cricket (a) The emergence of cricket as an English sport. (b) Cricket and colonialism. (c) Cricket nationalism and de-colonialization. (Chapter 7)	intense social battles.		
8.	Clothes and cultures. (a) A short history of changes in clothing. (b) Debates over clothing in colonial India. (c) Swadeshi and the movement for Khadi. (Chapter 8)			

Unit 2: India - Land and the People

	Themes	Objectives
Te 1	India: location, relief, structure, major physiographic units. (Chapter 1&2)	To understand the major landform features and the underlying geological structure; their association with various rocks and minerals as well as nature of soil types
2.	Drainage : major rivers and tributaries, lakes and seas, role of rivers in the economy, pollution of rivers, measures to control river pollution. (Chapter 3)	To identify the various factors influencing the climate and explain the climatic variaton of our country and its impact on the life of the people. Tor explain the importance and unifying role of monsoons;
Ter	rm II	
3.	Climate: factors influencing the climate; monsoon- its characteristics, rainfall and temperature distribution; seasons; climate and human life. (Chapter 4)	To understand the river systems of the country and explain the role of rivers in the evolution of human society.
4.	Natural Vegetation: vegetation types, distribution as well as altitudinal variation, need for conservation and various measures. (Chapter 5)	To find out the nature of diverse flora and fauna as well as their distribution; To develop concern about the need to protect the bio-diversity of our country;
5.	Wildlife: major species, their distribution, need for conservation and various measures. (Chapter 5)	To analyse the uneven nature of population distribution and show concern about the large size of
6.	Population : size, distribution, age-sex composition, population change-migration as a determinant of population change, literacy, health, occupational structure and national population policy: adolescents as under-served population group with special needs. (Chapter 6)	our population; To understand the various occupations of people and explain various factors of population change; To explain various dimension of national policy and understand the needs of adolescents as underserved group.
7.	Map Work (3 marks).	

Project/Activity

Learners may identify songs, dances, festivals and special food preparations associated with certain seasons in their particular region, and whether they have some commonality with other regions of India.

Collection of material by learners on the flora and fauna of the region in which their school is situated. It should include a list of endangered species of the region and also information regarding efforts being made to save them.

Posters

River pollution

Depletion of forests and ecological imbalance.

Unit - 3: Democratic Politics I

40 Periods

	Themes	Learning Objectives		
Te: 1.	Themes Themes What is democracy? Why democracy? What are the different ways of defining democracy? Why has democracy become the most prevalent form of government in our times? What are the alternatives to democracy? Is democracy superior to its available alternatives? Must every democracy have the same institutions and values? (Chapter 1&2)	 Develop conceptual skills of defining democracy Understand how different historical processes and forces have promoted democracy. Developing a sophisticated defence of democracy against common prejudices Develop a historical sense of the choice and nature of democracy in India. 		
()	(Part 1.3 and 1.4 (pages 10-18 of prescribed NCERT Textbook) will be assessed through formative assessment only)	 Introduction to the process of Constitution making Develop respect for the Constitution and appreciation for Constitutional values 		
2.	Designing of Democracy in India How and why did India become a democracy?	Recognise that constitution is a living document that undergoes changes.		
	How was the Indian constitution framed? What are the salient features of the Constitution? How	Introduce the idea of representative democracy via competitive party politics		
	is democracy being constantly designed and redesigned in India? (Chapter 3)	Familiarise with our electoral system and reasons for choosing this		

Learning Objectives **Themes** Term II 3. Electoral politics in democracy Develop an appreciation of citizen's increased participation in electoral politics Why and how do we elect representatives? Why Recognise the significance of the Election do we have a system of competition among political parties? How has the citizens' Commission participation in electoral politics changed? What Provide an overview of central governmental are the ways to ensure free and fair elections? structures (Chapter 4) Sensitise to the key role of the Parliament and 4. Institutions of parliamentary democracy its procedures Distinguish between nominal and real executive How is the country governed? What does authorities and functions Parliament do in our democracy? What is the Understand the parliamentary system of role of the President of India, the Prime Minister executive's accountability to the legislature and the Council of Ministers? How do these relate to one another? (Chapter 5) Develop a citizens' awareness of their rights Introduction to and appreciation of the 5. Citizens' rights in democracy Fundamental Rights Why do we need rights in a constitution? What Recognition of the ways in which these rights are the Fundamental Rights enjoyed by the are exercised and denied in real life situations. citizen under the Indian constitution? How does the judiciary protect the Fundamental Rights of Introduction to judicial system and key

Unit - 4: Understanding Economic Development - I

(Chapter 6)

the citizen? How is the independence of the

judiciary ensured?

40 Periods

institutions like the Supreme Court, High Courts

and National Human Rights Commission.

	Themes	Objectives
Te	rm I	
1.	The economic story of Palampore: Economic transactions of Palampore and its interaction with the rest of the world through which the concept of production (including three factors of production (land, labour and capital) can be introduced. (Chapter 1)	Familiarising the children with some basic economic concepts through an imaginary story of a village
2.	People as Resource : Introduction of how people become resource / asset; economic activities done by men and women; unpaid work done by women; quality of human resource;	Familiarisation of a few population related concepts and sensitization of child that people as asset can participate and contribute in nation building

Themes		Objectives	
	role of health and education; unemployment as a form of nonutilisation of human resource; sociopolitical implication in simple form (Chapter 2)		
Te	rm II		
3.	Poverty as a challenge facing India: Who is poor (through two case studies: one rural one urban); indicators; absolute poverty (not as a concept but through a few simple examples) - why people are poor; unequal distribution of resources; comparison between countries; steps taken by government for poverty alleviation (Chapter 3)	Understanding of poverty as a challenge and sensitization of the learner; Appreciation of the government initiative to alleviate poverty	
4.	Food Security: Source of foodgrains- variety across the nation - famines in the past - the need for self sufficiency - role of government in food security - procurement of foodgrains - overflowing of granaries and people without food - public distribution system - role of cooperatives in food security (foodgrains, milk and vegetables ration shops, cooperative shops, two-three examples as case studies) (Chapter 4)	Exposing the child to an economic issue which is basic necessities of life; Appreciate and critically look at the role of government in ensuring food supply	

Suggested Activities / Instructions:

Theme 1: Give more examples of activities done by different workers and farmers.

Numerical problems can also be included.

Some of the ways through which description of villages are available in the writings of Prem Chand, MN Srinivas and RK Narayan. They may have to be referred.

Theme II: Discuss the impact of unemployment

Debate on whether all the activities done by women should be included or not.

Is begging an economic activity? Discuss.

Is it necessary to reduce population growth or family size? Discuss.

Theme IV: Visit a few farms in a village and collect the details of foodgrains cultivated;

Visit a nearby ration shop and collect the details of goods available;

Visit a regulated market yard and observe how goods are transacted and get the details of the places where the goods come and go.

Unit - 5 : Disaster Management

25 Periods

Term	I

1. **Introduction to Disaster Management** (Chapter 1)

2. **Common Hazards** - Prevention and Mitigation (Chapter 2)

Term II

3. **Man made disasters** - Nuclear, Biological and Chemical. (Chapter 3)

4. **Community Based Disaster Management.** (Chapter 4)

PRESCRIBED TEXTBOOKS:

- 1. India and the Contemporary World History Published by NCERT
- 2. Contemparary India Geography Published by NCERT
- 3. Democratic Politics Published by NCERT
- 4. Economics Published by NCERT
- 5. Together, Towards a Safer India Part II, a textbook on Disaster Management for Class IX Published by CBSE

Class X

Time: 3 Hours Marks: 90

	UNIT	TERM 1	TERM 2
1	India and the Contemporary World - II	23	23
2	India - Resources and their Development	23	23
3	Democratic Politics II	22	22
4	Understanding Economic Development - II	22	22
5	Disaster Management-only through project work and assignment	-	-
TOTAL		90	90

The prescribed syllabus will be assessed using formative and summative assessments with the following weightages during an Academic session:

	Term-I	Term-II	Total
Formative Assessment 1 and 2, 3 and 4	20%	20%	40%
Summative Assessment	30%	30%	60%
TOTAL	50%	50%	100%

The formative assessment will comprise of Projects, assignments, activities and Class Tests/periodic tests for which Board has already issued guidelines to the schools. The Summative assessment will comprise of Theory paper as per the prescribed design of the Question Paper.

Unit 1: India and the Contemporary world - II

45 Periods

Themes

In Sub-unit 1.1 students are required to choose any two themes. In that sub-unit, theme 3 is compulsory and for second theme students are required to choose any one from the first two themes.

In Sub Units 1.2 and 1.3 student are required to choose any one theme from each.

Thus all students are required to study four themes in all.

Term II

Sub-unit 1.1: Events and processes:

Any two of the following themes:

1. Nationalism in Europe:

(a) The growth of nationalism in Europe after the 1830s. (b) The ideas of Giuseppe Mazzini etc. (c) General characteristics of the movements in Poland, Hungary, Italy, Germany and Greece. (Chapter 1)

2. Nationalist Movement in Indo China:

Factors leading to growth of rationalism in India

- (a) French colonialism in Indochina. (b) Phases of struggle against the French. (c) The ideas of Phan Dinh Phung, Phan Boi Chau, Nguyen Ac Quoc (d) The second world war and the liberation struggle. (e) America and the second Indochina war. (Chapter 2)
- 3. Nationalism in India: Civil Disobedience Movement (a) First world war, Khilafat and Non-Cooperation. (b) Salt Satyagraha. (c) Movements of peasants, workers, tribals. (d) Activities of different political groups. (Chapter 3)
- 4. Mapwork based on theme 3 only. (2 marks)

Objectives

- ☐ The theme will discuss the forms in which nationalism developed along with the formation of nation states in Europe in the post-1830 period.
- Discuss the relationship/difference between European nationalism and anti-colonial nationalisms.
- Point to the way the idea of the nation states became generalized in Europe and elsewhere.
- Discuss the difference between French colonialism in Indochina and British colonialism in India.
- Outline the different stages of the anti-imperialist struggle in Indochina.
- □ Familiarize the students with the differences between nationalist movements in Indo China and India.
- Discuss the characteristics of Indian nationalism through a case study of Civil Disobedience Movement.
- Analyze the nature of the diverse social movements of the time.
- Familiarize students with the writings and ideals of different political groups and individuals, notably Mahatama Gandhi.

Themes Learning Objectives Term I **Sub-unit 1.2: Economies and livelihoods:** discuss two different patterns of industrialization, one in the imperial country and another within a Any one of the following themes: colony. 4. Industrialization 1850s - 1950s: (a) Contrast Show the relationship between different sectors between the form of industrialization in Britain of production. and India. (b) Relationship between handicrafts and industrial production, formal and informal Show the difference between urbanization in two sectors. (c) Livelihood of workers. Case studies different contexts. A focus on Bombay and : Britain and India. (Chapter 4) London will allow the discussions on urbanization and industrialization to complement each other. 5. **Urbanization and urban lives:** (a) Patterns of urbanization (b) Migration and the growth of towns. (c) Social change and urban life. (d) Merchants, middle classes, workers and urban (Chapter 5) poor. Show that globalizaton has a long history and Case studies: London and Bombay in the point to the shifts within the process. nineteenth and twentieth century. Analyze the implication of globalization for local 6. **Trade and Globalization:** (a) Expansion and economies. integration of the world market in the nineteenth and early twentieth century. (b) Trade and Discuss how globalization is experienced economy between the two Wars. (c) Shifts after differently by different social groups. the 1950s. (d) Implications of globalization for livelihood patterns. Discuss the link between print culture and the Case study: The post War International circulation of ideas. Economic order, 1945 to 1960s. (Chapter 6) Familiarize students with pictures, cartoons, **Sub-unit 1.3: Culture, Identity and Society** extracts from propaganda literature and Any one of the following themes: newspaper debates on important events and issues in the past. **Print culture and nationalism.** (a) The history of print in Europe. (b) The growth of press in Show that forms of writing have a specific history, nineteenth century India. (c) Relationship and that they reflect historical changes within between print culture, public debate and politics. society and shape the forces of change. (Chapter 7) Familiarize students with some of the ideas of **History of the novel:** (a) Emergence of the writers who have had a powerful impact on novel as a genre in the west. (b) The relationship society.

(Chapter 8)

between the novel and changes in modern society. (c) Early novels in nineteenth century India. (d) A study of two or three major writers.

Unit 2: India - Resources and their Development

45 Periods

Themes Objectives

Term I

- 1. **Resources**: Types natural and human; Need for resource planning. (Chapter 1)
- 2. **Natural Resources**: land as a resource, soil types and distribution; changing land-use pattern; land degradation and conservation measures.(Chapter 1)
- 3. **Forest and Wild life resources:** types and distribution, depletion of flora and fauna; conservation and protection of forest and wild life. (Chapter 2)
- 4. **Water resources**: sources, distribution, utilisation, multi-purpose projects, water scarcity, need for conservation and management, rainwater harvesting. (One case study to be introduced) (Chapter 3)
- 5. **Agriculture**: types of farming, major crops, cropping pattern, technological and institutional reforms; their impact; contribution of Agriculture to national economy employment and output. (Chapter 4)

Term II

- 6. **Mineral Resources**: types of minerals, distribution, use and economic importance of minerals, conservation. (Chapter 5)
- 7. **Power Resources**: types of power resources: conventional and non-conventional, distribution and utilization, and conservation. (Chapter 6)
- 8. **Manufacturing Industries**: Types, spatial distribution, contribution of industries to the national economy, industrial pollution and degradation of environment, measures to control degradation. (One case study to be introduced) (Chapter 7)
- 9. **Transport, communication and trade** (Chapter 8)
- 10. **Map Work** (3 marks)

Understand the value of resources and the need for their judicious utilisation and conservation;

Identify various types of farming and discuss the various farming methods; Describe the spatial distribution of major crops as well as understand the relationship between rainfall regimes and cropping pattern;

Explain various government policies for institutional as well as technological reforms since independence;

Understand the importance of forest and wild life in our environment as well as develop concept towards depletion of resources.

Understand the importance of agriculture in national economy;

Understand the importance of water as a resource as well as develop awareness towards its judicious use and conservation;

Discuss various types of minerals as well as their uneven nature of distribution and explain the need for their judicious utilisation;

Discuss various types of conventional and nonconventional resources and their utilization

Discuss the importance of industries in the national economy as well as understand the regional disparities which resulted due to concentration of industries in some areas:

Discuss the need for a planned industrial development and debate over the role of government towards sustainable development;

To explain the importance of transport and communication in the ever shrinking world;

To understand the role of trade in the economic development of a country,

Project/Activity

- Learners may collect photographs of typical rural houses, and clothing of people from different regions of India and examine whether they reflect any relationship with climatic conditions and relief of the area.
- Learners may write a brief report on various irrigation practices in the village and the change in cropping pattern in the last decade.

Posters

- Pollution of water in the locality.
- Depletion of forests and the greenhouse effect.

Note: Any similar activities may be taken up.

Unit 3: Democratic Politics II

45 Periods

Themes Objectives 1. Power sharing mechanisms in democracy Analyse the relationship between social cleavages and political competition with reference to Indian Why and how is power shared in democracies? situation. How has federal division of power in India Understand and analyse the challenges posed by helped national unity? To what extent has communalism to Indian democracy. decentralisation achieved this objective? How does democracy accommodate different social Understand the enabling and disabling effects of caste and ethnicity in politics. groups? (Chapter 1&2) Develop a gender perspective on politics. 2. Working of Democracy Introduce students to the centrality of power Are divisions inherent to the working of sharing in a democracy. democracy? What has been the effect of caste Understand the working of spatial and social on politics and of politics on caste? How has power sharing mechanisms. the gender division shaped politics? How do Analyse federal provisions and institutions. communal divisions affect democracy? Understand the new Panchayati Raj institutions (Chapter 3&4) in rural and urban areas. Term II Understand the vital role of struggle in the Competition and contestations in expansion of democracy. democracy Analyse party systems in democracies. Introduction to major political parties in the How do struggles shape democracy in favour country. of ordinary people? What role do political parties play in competition and contestation? Which are the major national and regional parties in India? Why have social movements come to occupy large role in politics? (Chapter 5&6)

Themes Learning Objectives 4. Outcomes of democracy Analyse the role of social movements and nonparty political formations Can or should democracy be judged by its outcomes? What outcomes can one reasonably expect of democracies? Does democracy in Introduction to the difficult question of evaluating India meet these expectations? Has democracy the functioning of democracies led to development, security and dignity for the Develop the skills of evaluating Indian democracy people? What sustains democracy in India? on some key dimensions: development, security (Chapter 7) and dignity for the people. 5. Challenges to democracy Understand the causes for continuation of democracy in India. Is the idea of democracy shrinking? What are the major challenges to democracy in India? How Distinguish between sources of strength and weaknesses of Indian democracy can democracy be reformed and deepened? What role can an ordinary citizen play in Reflect on the different kinds of measures deepening democracy? (Chapter 8) possible to deepen democracy Promote an active and participatory citizenship.

Unit 4: Understanding Economic Development-II

45 Periods

Themes	Learning Objectives
1. The Story of Development: The traditional notion of development; National Income and Percapita Income. Growth of NI - critical appraisal of existing development indicators (PCI, IMR, SR and other income and health indicators) The need for health and educational development; Human Development Indicators (in simple and brief as a holistic measure of development. The approach to this theme: Use case study of three states (Kerala, Punjab and Bihar) or take a few countries (India, China, Sri Lanka and one developed country) (Chapter 1)	 Familiarisation of some macroeconomic concepts. Sensitizing the child about the rationale for overall human development in our country, which include the rise of income, improvements in health and education rather than income. It is necessary to raise question in minds of the children whether the increase in income alone is sufficient for a nation. How and why people should be healthy and provided with education.

Themes

2. **Sectors of the Indian Economy :** Sectors of Economic Activities; Historical change in sectors; Rising importance of tertiary sector; Employment Generation; Division of Sectors-Organised and Unorganised; Protective measures for unorganised sector workers. (Chapter 2)

Term II

3. **Money and Credit**: Role of money in an economy: Historical origin; Formal and Informal financial institutions for Savings and Credit - General Introduction; Select one formal institution such as a nationalized commercial bank and a few informal institutions; Local money lenders, landlords, self help groups, chit funds and private finance companies.

(Chapter 3)

- 4. **Globalisation**: What is Globalisation (through some simple examples); How India is being globalised and why; Development Strategy prior to 1991. State Control of Industries: Textile goods as an example for elaboration; Economic Reforms 1991; Strategies adopted in Reform measures (easing of capital flows; migration, investment flows); Different perspectives on globalisation and its impact on different sectors; Political Impact of globalisation. (Chapter 4)
- 5. **Consumer Awareness**: How consumer is exploited (one or two simple case studies) factors causing exploitation of consumers; Rise of consumer awareness; how a consumer should be in a market; role of government in consumer protection

(Chapter 5)

Learning Objectives

- Familiarize the concept of money as an economic concept;
- Create awareness of the role of financial institutions from the point of view of day-to-day life.
- To make aware of a major employment generating sector.
- Sensitise the learner of how and why governments invest in such an important sector.
- Provide children with some idea about how a particular economic phenomenon is influencing their surroundings and day-to-day life.

- Making the child aware of his or her rights and duties as a consumer;
- Familiarizing the legal measures available to protect from being exploited in markets.

Suggested Activities

Theme 2:

Visit to banks and money lenders / pawnbrokers and discuss various activities that you have observed in banks in the classroom;

Participate in the meetings of self help groups, which are engaged in micro credit schemes in the locality of learners and observe issues discussed.

Theme 4:

Provide many examples of service sector activities. Use numerical examples, charts and photographs.

Theme 5 : Collect logos of standards available for various goods and services. Visit a consumer court nearby and discuss in the class the proceedings; Collect stories of consumer exploitation and grievances from news papers and consumer courts.

Unit 5: Disaster Management (Through Formative Assessment only) 10 Periods

- Tsunami
- Safer Construction Practices.
- Survival Skills.
- Alternate Communication systems during disasters.
- Sharing Responsibility

Prescribed Textbooks:

- 1. India and the Contemporary World-II (History) Published by NCERT
- 2. Contemporary India II (Geography) Published by NCERT
- 3. Democratic Politics II (Political Science) Published by NCERT
- 4. Understanding Economic Development II Published by NCERT
- 5. Together Towards a Safer India Part III, a textbook an Disaster Management Published by CBSE.

6. ADDITIONAL SUBJECTS

(A) MUSIC

Any one of the following can be offered: (Hindustani or Carnatic)

1. Hindustani Music-Vocal 4. Carnatic Music-Vocal

or

or
5. Carnatic Music-Melodic Instruments

2. Hindustani Music Melodic Instruments 5.

3. Hindustani Music Percussion Instruments

or

6. Carnatic Music-Percussion Instruments

THE WEIGHTAGE FOR FORMATIVE ASSESSMENT (F.A.) AND SUMMATIVE ASSESSMENT (S.A.) FOR TERM I & II SHALL BE AS FOLLOWS MUSIC (VOCAL)

TERM	TYPE OF ASSESSMENT	PERCENTAGE OF WEIGHTAGE IN ACADEMIC SESSION FOR BOTH TERMS	TERMWISE WEIGHTAGE	TOTAL
FIRST TERM	Summative 1	150/	15.25	50 0/
(April - Sept.)	Theory Paper	15%	15+35	50%
	Practicals	35%		
SECOND TERM	Summative Assessment 2			
(OctMarch)	Theory Paper	15%	15+35	50%
	Practicals	35%		
			TOTAL	100%

	I Term		II Term		Total
Theory	15%	+	15%	=	30%
Practical	35%	+	35%	=	70%
			Total		100%

EXAMINATION STRUCTURE FOR SUMMATIVE ASSESSMENT: FIRST TERM (APRIL-SEPTEMBER 2011) SEPTEMBER 2011 1. HINDUSTANI MUSIC VOCAL (CODE 034): CLASS:IX

Time: 2 hrs.

The Question Paper will be divided into two sections:

Theory - 15 marks

Practical - 35 marks Total Marks - 50

SECTION	DETAILS OF TOPICS/ SECTIONS	TYPES OF QUESTIONS	NO. OF QUESTIONS	MARKS
Theory	Definition of the following: Sangeet, Swara-Shuddha- Vikrit (Komal-Teevra) Aaroha-Avaroha, Tala.	SA	01	5x3 = 15
	Introduction of Raga Bhopali	LA	01	
	Description and Notation of tala Keharwa	SA	01	
	Four Tala Baddha alankaras set to different talas.	LA	01	
	5. Objective type questions based on topics 1-4	MCQ	03	Total 15
Practical	Identification of basic swaras		01	02
	Aaroha, Avroha, Pakad and Drut Khayal with few tanas in Raga Bhopali		01	10
	Recitation of Theka of Keharwa keeping tala with hand beats		01	05
	4. Four tala baddha Alankars 5. (i) National Anthem (ii) Two Folk or Tribal Songs (iii) One devotional song (iv) One Patriotic song		04	08 5x2=10
	(v) One Community song			Total 35

SYLLABUS FOR SUMMATIVE ASSESSMENT FIRST TERM (APRIL 2011-SEPTEMBER 2011) HINDUSTANI MUSIC VOCAL (CODE 034)

CLASS: IX

Theory 2hours

Total Marks: 50

15 Marks

- 1. Definition of the following:
 - Sangeet, Swara-Shuddha-Vikrit (Komal-Tivra) Aaroha-Avaroha, Tala.
- 2. Introduction of the following Raga:

Bhopali

- 3. Description and ability to do tala-Notation of the following tala:
 - Kehrwa
- 4. Four tala baddha alankaras set to different talas.

Practical 35 marks

- 1. Aaroha-Avaroha, Pakad and drut Khayal with few tanas in Raga Bhopali.
- 2. (i) National Anthem
 - (ii) Two folk or tribal songs
 - (iii) One Patriotic song
 - (iv) One devotional song
 - (v) One community song
 - (vi) Identification of basic swaras
- 3. Recitation of the theka of Kehrwa tala, keeping tala with hand beats.
- 4. Four tala baddha Alankaras set to different talas.

Total = 50 marks

EXAMINATION STRUCTURE FOR SUMMATIVE ASSESSMENT: SECOND TERM (OCTOBER 2011-MARCH 2012) MARCH 2012

Hindustani Music Vocal (CODE 034): CLASS:IX

The Question Paper will be divided into two sections:

Time:2 hrs.

Theory - 15 marks

- 35 marks **Practical**

Total Marks - 50

Scheme of Section and Weightage to content:

SECTION	DETAILS OF TOPICS/	TYPES OF	NO. OF	
	SECTIONS	QUESTIONS	QUESTION	S MARKS
Theory	1) History-Pt. Bhatkhande and Pt. Digambar	MCQ	03	3x1=3
	2) Definitions-Nada, Sthana, Raga, Laya, Sam, Tali, Khali, Aavartan, Matra.	SA	01	4x3=12
	3) Introductionof Ragas Yaman, Bhairav	LA	01	
	4) Description and notation of teentala,			
	Dadra,Jhaptala	LA	01	
	5) Four alankaras set in different Talas.	SA	01	Total 15
Practical	Identification of basic swaras.	-	01	04
	2. Aaroha-Avroha, Pakad and Drut Khayal			
	with few Tanas in Yaman and Bhairav.	-	01	10
	3. (a) Two folk of Tribal songs	-	01	4x3=12
	(b) Three devotional songs			
	(c)Two patriotic and community songs.			
	4) Recitation of the thekas of Teentala, Dadra	,		
	Jhaptala, Keeping tala with hand beats.	-	01	05
	5) Four Tala-Baddha Alankars set to			
	different talas.	-	01	04
				Total = 35

SYLLABUS FOR SUMMATIVE ASSESSMENT: SECOND TERM (OCTOBER 2011-MARCH 2012) MARCH 2012 HINDUSTANI MUSIC VOCAL (CODE 034)

CLASS: IX Theory 2hours

15 Marks

THEORY

- 1. An outline history of modern Indian Music (Hindustani Music) with special reference to the works of Pt. V. N. Bhatkhande and Pt. Vishnu Digambar Paluskar
- 2. Definition of the following:

Nada, Matra, Avartana, Sthana (Mandra, Madhya Tara), Raga, Laya, Sam, Tali, Khali.

- 3. Introduction of the following Ragas:
 - 1. Yaman
 - 2. Bhairay
- 4. Description and ability to do Tal-notation of the following Talas:

Teentala, Dadra, Jhaptala

5. Four Tala-Baddha Alankars set to different Talas.

PRACTICAL Marks=35

- 1. Aaroha-Avroha, Pakad and Drut Khayal with few Tanas in the following Ragas:
 - a) Yaman
 - b) Bhairav
- 2. Identification of basic swaras.
- 3. (a) Two folk or tribal songs
 - (b) Three devotional songs.
 - (c) Two Patriotic songs or Community songs.
 - (d) One Community song
- 4. Recitation of the Thekas of Teentala, Dadra and Jhaptala, keeping tala with hand beats.
- 5. Four Tala-Baddha Alankars set to different talas.

EXAMINATION STRUCTURE FOR SUMMATIVE ASSESSMENT: FIRST TERM (APRIL 2012-SEPTEMBER 2012) SEPTEMBER 2012

Hindustani Music (Vocal) (CODE 034): CLASS:X

The Question Paper will be divided into two sections:

Time:2 hrs.

Theory - 15 marks

Practical - 35 marks Total: 50 Marks

SECTION	DETAILS OF TOPICS/ SECTIONS	TYPES OF QUESTIONS	NO. OF QUESTIONS	MARKS
Theory	 Definition of Vadi, Samvadi, Anuvadi, Vivadi, Alap 	SA	01	5x3=15
	Knowledge of structure and tuning of the instrument opted for.	LA	01	
	Brief description of Raga Kafi and Sarang	SA	01	
	 Writing of Drut Khayal with notation in Raga Kafi and Sarang 	LA	01	
	5. Objective type questions based on topics 1 to 4	MCQ	03	
				Total = 15

Practical	 Aaroha, Avroha, Pakad and Drut Khayal in Raga Kafi with simple elaborations. Aaroha, Avroha, Pakad and Drut Khayal 	-	01	14
	in Raga Sarang with simple elaborations.	-	01	14
	3. One Regional language song.	-	01	07
				Total = 35
				Total=50

SYLLABUS FOR SUMMATIVE ASSESSMENT FIRST TERM (APRIL 2012-SEPTEMBER 2012) SEPTEMBER 2012 HINDUSTANI MUSIC (VOCAL) (CODE 034)

CLASS: X

Theory 15 Marks

- 1. Basic Knowledge of the structure and tuning of Tanpura
- 2. Definition of Vadi, Samvadi, Anuvadi, Vivadi, Aalap.

Practical 35 Marks

- 1. One regional language song.
- 2. Aaroha, Avaroha, Pakad and Drut khayal in Raga Kafi and Sarang with simple elaborations and few tanas.

EXAMINATION STRUCTURE FOR SUMMATIVE ASSESSMENT: SECOND TERM (OCTOBER 2012-MARCH 2013) MARCH 2013 HINDUSTANI MUSIC VOCAL (CODE 034): CLASS:X

The Question Paper will be divided into two sections:

Time:2 hrs.

Total: 50 Marks

Theory - 15 marks
Practical - 35 marks

SECTION	DETAILS OF TOPICS/ SECTIONS	TYPES OF QUESTIONS	NO. OF QUESTIONS	MARKS
Theory	 Knowledge of notation system laid down by Pt. V. D. paluskar and Pt. V. N. Bhatkhande 	LA	01	5x3=15
	Brief description of Natya Shastra and Sangeet Ratnakar	LA	01	
	3. Brief description of Raga Khamaj and Desh	SA	01	
	4. Writing the Notation of Drut Khayal in Raga Khamaj and Desh5. Objective type questions based on topics	SA	01	
	1 to 4	MCQ	01	Total = 15

				Total = 50	
				Total = 35	
	3. One Tagore song.	-	01	07	
	2. One Regional language song.	-	01	06	
	Raga Khamaj and Desh	-	01	11+11=22	
Practical	1. Aaroha, Avroha, Pakad and Drut Khayal in				

SYLLABUS FOR SUMMATIVE ASSESSMENT SECOND TERM (OCTOBER 2012-MARCH 2013) MARCH 2013 HINDUSTANI MUSIC_(VOCAL)___(CODE 034) CLASS: X

Theory 15 Marks

- 1. Knowledge of the notation systems laid down by Pt. Vishnu Digamber Paluskar and Pt. V.N. Bhatkhande.
- 2. Brief description of Natya Shastra and Sangeet Ratnakar.

Practical 35 Marks

- 1. (i) One regional language song
 - (ii) One Tagore Song.
- 2. Aaroha, Avroha, Pakad and Drut Khayal in Raga Khamaj and Desh with simple elaborations and few Tanas.

EXAMINATION STRUCTURE FOR SUMMATIVE ASSESSMENT: FIRST TERM (APRIL-SEPTEMBER 2011) SEPTEMBER 2011 2. HINDUSTANI MUSIC (MELODIC INSTRUMENTS) (CODE 035) CLASS :IX

The Question Paper will be divided into two sections:

Time:2 hrs.

Total: 50 Marks

Theory - 15 marks Practical - 35 marks

SECTION	DETAILS OF TOPICS/ SECTIONS	TYPES OF QUESTIONS	NO. OF QUESTION	S MARKS
Theory	 Definitions - Sangeet, Swara-Shudha-Vikrit (Komal-Teevra) Aaroha-Avaroha, Tala. 	SA	01	4x3=12
	2. Introduction of Raga Bhopali	LA	01	
	3. Description and Notation of tala Kehrwa	SA	01	
	4. Basic knowledge of your instrument	LA	01	
	5. Objective type questions based on topics 1-4	MCQ	03	3x1=3
				Total=15

Practical	Basic techniques of both hands	01	06
	Aaroha, Avroha, Pakad and Drut Gat with Todas in Raga Bhopali	01	12
	Recitation of Theka of Keharwa keeping tala with hand beats	01	5
	4. (i) Two Dhuns	01	6+6=12
	(ii) One folk Dhun		
			Total = 35
			Total =50

SYLLABUS FOR SUMMATIVE ASSESSMENT FIRST TERM (APRIL 2011-SEPTEMBER 2011) SEPTEMBER 2011 HINDUSTANI MUSIC (MELODIC INSTRUMENTS) (CODE 035)

CLASS: IX

Theory 15 Marks

Definition of the following:
 Sangeet, Swara-Shuddha-Vikrit (Komal-Teevra) Aaroha-Avaroha, Tala.

- 2. Introduction of Raga Bhopali
- 3. Ability to do the Tala-Notation of Tala Keharwa
- 4. Basic knowledge of your instrument.

Practical 35 marks

- 1. Knowledge of basic techniques of any one of the following instruments:
 - (i) Sitar
 - (ii) Sarod
 - (iii) Violin
 - (iv) Dilruba or Esraj
 - (v) Flute
 - (vi) Mandolin
 - (vii) Guitar
- 2. Aaroha, Avroha, Pakas and Drut Gat in Raga Bhopali with few Todas.
- 3. Recitation of Tala Keharwa keeping tala with hand beats.
- 4. (i) Two Dhuns (ii) One folk Dhun of any region

EXAMINATION STRUCTURE FOR SUMMATIVE ASSESSMENT: SECOND TERM (OCTOBER 2011-MARCH 2012) MARCH 2012 Hindustani Music (Melodic Instrument) (CODE 035): CLASS IX

The Question Paper will be divided into two sections:

Time: 2 hrs.

Total: 50 Marks

Theory - 15 marks
Practical - 35 marks

SECTION DETAILS OF TOPICS/ TYPES OF NO. OF **SECTIONS QUESTIONS QUESTIONS MARKS Theory** 1) History-Pt. Bhatkhande and Pt. Paluskar MCQ 03 3x1=32) Definitions-Nada, Sthana, Raga, Laya, Sam, Tali, Khali, Matra, Aavartan,. SA 01 4x3=123) Description of Ragas: Yaman, Bhairav 01 LA 4) Description and Tala notation of (a)Teentala, (b)Jhaptala (c)Dadra LA 01 5) Detail knowledge of various parts and tuning of your instrument. SA 01 Total = 15**Practical** 1) Proficiency in basic techniques of handling the instrument opted for 01 05 2) Aaroha-Avroha, Pakad and Drut Gat in Yaman and Bhairav with Todas & Thala. 01 10 3) Recite Thekas of Teental, Jhaptal, Dadra keeping Tala with hand beats. 01 05 4) (a) National Anthem 01 05+5+5=15(b) Two Dhuns (c) Three Folk Dhun Total = 35

SYLLABUS FOR SUMMATIVE ASSESSMENT SECOND TERM (OCTOBER 2011 - MARCH 2012) MARCH 2012 HINDUSTANI MUSIC (MELODIC INSTRUMENTS) (CODE 035)

CLASS: IX

Theory 15 Marks

1. An outline history of modern Indian Music (Hindustani Music) with special reference to the works of Pt. V. N. Bhatkhande and Pt. Vishnu Digambar Paluskar

2. Definition of the following:

Nada, Sthana (Mandra, Madhya, Tara), Raga, Laya, Sam, Tali, Khali, Matra, Avartana.

- 3. Introduction of the following Ragas:
 - 1. Yaman
 - 2. Bhairay

4. Description and ability to do Tala-notation of the following Talas: Teentala, Dadra, Jhaptala

1. Detailed knowledge of various parts and tuning of your instrument.

PRACTICAL Marks=35

- 1. Proficiency in basic techniques in any one of the following instruments:
 - (i) Sitar (ii) Sarod (iii) Violon (iv) Dilruba or Esraj (v) Flute (vi) Mandoten (vii) Guitar
- 2. Aaroha-Avroha, Pakad and Drut gat in Raga Yaman and Bhairav with few todas.
- 3. The recitation of Thekas of Teentala, Jhaptala and Dadra, keeping with hand beats.
- 4. Ability to play National Anthem (a)
 - (b) Two Dhuns.
 - Three folk Dhuns of different regions (c)

EXAMINATION STRUCTURE FOR SUMMATIVE ASSESSMENT: FIRST TERM (APRIL-SEPTEMBER 2012) **SEPTEMBER 2012** Hindustani Music (Melodic Instrument) (CODE 035) CLASS :X

The Question Paper will be divided into two sections:

Time:2 hrs.

- 15 marks **Theory**

Total: 50 Marks **Practical** - 35 marks

SECTION	DETAILS OF TOPICS/ SECTIONS	TYPES OF QUESTIONS	NO. OF QUESTIONS	MARKS
Theory	Definition of Vadi, Samvadi, Anuvadi, Vivadi, Alap	SA	01	5x3=15
	2. Knowledge of structure and tuning of the instrument opted for.	LA	01	
	Brief description of Raga Kafi and Sarang A Whiting of Boat Cottonial protection in	SA	01	
	4. Writing of Drut Gat with notation in Raga Kafi and Sarang5. Objective type questions based on	LA	01	
	topics 1 to 4	MCQ	01	Total = 15
Practical	Four Tala-Baddha alankars set to different Talas Aaroha, Avroha, Pakad and Drut Gat in		01	12
	Raga Kafi		01	11
	Aaroha, Avroha, Pakad and Drut Gat in Raga Sarang		01	12
				Total 35 Total = 50

SYLLABUS FOR SUMMATIVE ASSESSMENT FIRST TERM (APRIL 2012-SEPTEMBER 2012) SEPTEMBER 2012 HINDUSTANI MUSIC (MELODIC INSTRUMENTS) (CODE 035) CLASS: X

Theory 15 Marks

- 1. Basic Knowledge of the structure and tuning of any one of the following instruments:
 - (i) Sitar
- (ii) Sarod
- (iii) Violin
- (iv) Dilruba or Esraj

- (v) Flute
- (vi) Mandolin
- (vii) Guitar
- 2. Defination of Vadi, Samvadi, Anuvadi, Vivadi, Alap

Practical 35 Marks

- 1. Four Tala-Baddha Alankaras set to different talas.
- 2. Aaroha, Avroha, Pakad and Drut gat in Raga kafi and Sarang with simple elaborations and few todas.

EXAMINATION STRUCTURE FOR SUMMATIVE ASSESSMENT: SECOND TERM (OCTOBER 2012-MARCH 2013) MARCH 2013 Hindustani Music_(Melodic Instrument)__(CODE 035): CLASS:X

The Question Paper will be divided into two sections:

Time:2 hrs.

Total: 50 Marks

Theory

- 15 marks

Practical - 35 marks

SECTION	DETAILS OF TOPICS/ SECTIONS	TYPES OF QUESTIONS	NO. OF QUESTIONS	MARKS
Theory	Knowledge of notation system laid down by Pt. Vishnu Digambar and Pt. V. N. Bhatkhande	LA	01	5x3=15
	 Brief description of Natya Shastra and Sangeet Ratnakar Brief description of Raga Khamaj 	LA	01	
	and Desh	SA	01	
	4. Writing of Drut Gat with Notation in Raga Khamaj and Desh	SA	01	
	5. Objective type questions based on topics 1 to 4	MCQ	01	Total=15
Practical	Four Tala-Baddha alankars set to different Talas A sealed Average Polyad and Drut Cot in		01	10
	Aaroha, Avroha, Pakad and Drut Gat in Raga Khamaj		01	12
	Aaroha, Avroha, Pakad and Drut Gat in Raga Desh		01	13
				Total=35 Total=50

SYLLABUS FOR SUMMATIVE ASSESSMENT SECOND TERM (OCTOBER 2012-MARCH 2013) MARCH 2013 HINDUSTANI MUSIC (MELODIC INSTRUMENTS) (CODE 035) CLASS: X

Theory 15 Marks

1. Knowledge of the notation systems laid down by Pt. Vishnu Diagamber Paluskar and Pt. V.N. Bhatkhande.

2. Brief description of Natya Shastra and Sangeet Ratnakar.

Practical 35 Marks

- 1. Four Tala-Baddha Alankaras set to different talas.
- 2. Aaroha, Avroha, Pakad and Drut gat in Raga Khamaj and Desh with simple elaborations and few todas.

EXAMINATION STRUCTURE FOR SUMMATIVE ASSESSMENT: FIRST TERM (APRIL 2011-SEPTEMBER 2011) SEPTEMBER 2011

Time:2 hrs.

3. HINDUSTANI MUSIC (PERCUSSION INSTRUMENTS) (CODE 036) CLASS :IX

The Question Paper will be divided into two sections:

Theory - 15 marks

Practical - 35 marks Total: 50 Marks

SECTION	DETAILS OF TOPICS/ SECTIONS	TYPES OF QUESTIONS	NO. OF QUESTIONS	MARKS
Theory	 Definitions - Sangeet, Swara-Shudha-Vikrit (Komal-Teevra) Tala, Laya, Avartan. Basic knowledge of your instrument 	SA	01	03
	opted for	LA	01	05
	3. Description and ability to write in Tala notation, tala Kehrwa with Dugun4. Objective type questions based on	SA	01	03
	Objective type questions based on above mentioned topics	MCQ	04	04 Total=15
Practical	Knowledge of basic techniques and bols of Tabla or Pakhwaj		01	10
	Ability to play Theka of Keharwa with simple elaborations and Dugun		01	18
	Ability to recite Theka of Keharwa keeping tala with hand beats		01	07
				Total = 35
				Total = 50

SYLLABUS FOR SUMMATIVE ASSESSMENT FIRST TERM (APRIL 2011-SEPTEMBER 2011) SEPTEMBER 2011 HINDUSTANI MUSIC (PERCUSSION INSTRUMENTS) (CODE 036)

CLASS: IX

15 Marks

THEORY

- 1. Definition of the following:
 - Sangeet, Swara-Shuddha-Vikrit (Komal-Teevra), Tala, Laya, Avartana.
- 2. Basic knowledge of your instruments (Tabla or Pakhwaj).
- 3. Description and writing of tala notation of Keharwa with dugun.

Practical 35 marks

- 1. Knowledge of basic techniques and bols of Tabla or Pakhwaj
- 2. Ability to play theka of Keharwa with simple elaborations and Dugun.
- 3. Ability to recite theka of Keharwa with hand beats.

EXAMINATION STRUCTURE FOR SUMMATIVE ASSESSMENT: SECOND TERM (OCTOBER 2011-MARCH 2012) MARCH 2012 Hindustani Music (Percussion Instruments) (CODE 036): CLASS IX

The Question Paper will be divided into two sections:

Time:2 hrs.

Theory - 15 marks

Practical - 35 marks Total - 50 Marks

Scheme of Section and Weightage to content:

SECTION	DETAILS OF TOPICS/ SECTIONS	TYPES OF QUESTIONS	NO. OF QUESTIONS	MARKS
Theory	 History-Pt. Bhatkhande and Pt. Paluskar Definitions of the following-Nada, Raga, Sam, Tali, Matra, Vibhag, Dugun, Tigun, 	MCQ	01	04
	Chaugun 3) Ability to write the Thekas in following	SA	01	03
	Talas Teental and Dadra with dugun 4) Detailed knowledge of various parts and	LA	01	05
	tuning of the instrument opted for.	SA	01	03 Total = 15

Practical	Efficiency in basic techniques of the instrument opted for	-	01	10
	Ability to play Thekas of Teental and Dadra with simple elaborations	-	01	10
	3) Ability to recite Thekas of Teental and Dadra with hand beats.	-	01	05
	4) Solo performance with accompaniment.	-	01	10
				Total = 35

SYLLABUS FOR SUMMATIVE ASSESSMENT SECOND TERM (OCTOBER 2011-MARCH 2012)) MARCH 2012 HINDUSTANI MUSIC (PERCUSSION INSTRUMENTS) (CODE 036)

CLASS: IX

15 Marks

THEORY

- 1. An outline of modern Indian (Hindustani Music) with special reference to the works of Pt. V.N. Bhatkhande and Pt. Vishnu Digambar Paluskar
- 2. Definition of the following:
 - Nada, Raga, Sama, Tali, Dugun, Matra, Vibhag, Tigun, Chaugun.
- 3. Ability to write the thekas of Teental and Dadra with Dugun.
- 4. Detailed knowledge of various parts and tunning of your instrument.

PRACTICAL 35 Marks

- 1. Efficiency in Basic techniques and Bols of the instrument opted for.
- 2. Ability to play Thekas of Teental and Dadra with simple elaborations and dugun.
- 3. Ability to recite thekas of Teental adn Dadra with hand beats.
- 4. Solo performance with accompaniment.

EXAMINATION STRUCTURE FOR SUMMATIVE ASSESSMENT: FIRST TERM (APRIL-SEPTEMBER 2012) SEPTEMBER 2012 Hindustani Music (Percussion Instruments) (CODE 036): CLASS:X

The Question Paper will be divided into two sections:

Time:2 hrs.

Total: 50 Marks

Theory - 15 marks
Practical - 35 marks

SECTION	DETAILS OF TOPICS/ SECTIONS	TYPES OF QUESTIONS	NO. OF QUESTIONS	MARKS
Theory	Definitions - Avartan, Theka, Lehra, Amad Mohra, Tihai Pasia knowledge of structure and tuning	SA	01	03
	2. Basic knowledge of structure and tuning of the instrument opted for.3. Ability to write the Theka of Jhaptala	LA	01	05
	with description. 4. MCQ (Objective type questions based	SA	01	03
	on above mentioned topics)	MCQ	04	04 Total=15
Practical	Ability to produce basic Bolas on the instrument opted for.		01	12
	2. Recitation of Jhaptala with hand beats. 3. Ability to play Thaka of Jhaptala on the		01	06
	3. Ability to play Theka of Jhaptala on the instrument opted for.		01	17
				Total=35 Total=50

SYLLABUS FOR SUMMATIVE ASSESSMENT FIRST TERM (APRIL 2012-SEPTEMBER 2012) SEPTEMBER 2012 HINDUSTANI MUSIC (PERCUSSION INSTRUMENTS) (CODE 036) CLASS: X

Theory 15 Marks

- 1. Basic Knowledge of the structure and tuning of the instrument (Tabla or Pakhawaj).
- 2. Definition of Avartan, Theka, Lehra, Aamad, Mohra, Tihai.

Practical 35 Marks

- 1. Produce correctly the basic Bolas- Ta, Dha, Tin & Dhin, Dha, Ki, Na, Ti, Dhi, To Na and Ti, Ti, Na, Dhi, Dhi, Ga, Tir, Kit, Tu, Na, Katta, etc.
- 2. To recite the tala with hand beats and to play on the instrument the Theka of Jhaptala with elaborations.

EXAMINATION STRUCTURE FOR SUMMATIVE ASSESSMENT: SECOND TERM (OCTOBER 2012-MARCH 2013) MARCH 2013 Hindustani Music (Percussion Instruments) (CODE 036): CLASS:X

The Question Paper will be divided into two sections:

Time:2 hrs.

Theory - 15 marks

Practical - 35 marks Total: 50 Marks

SECTION	DETAILS OF TOPICS/ SECTIONS	TYPES OF QUESTIONS	NO. OF QUESTIONS	MARKS
Theory	Tala Notaion system of Pt. V.D. Paluskar and Pt. V.N. Bhatkhandi	LA	01	05
	2. Brief description of Natya Shastra.	LA	01	03
	3. Brief description of Sangeet Ratnakar.	LA	01	03
	MCQ based on above mentioned three topics. Ability to project the declared Provident and the formula of the formula	MCQ	02	02
	5. Ability to write the thekas of Rupak and Ektala with dugun.	SA	01	02 Total=15
Practical	Ability to recognize the tala of the composition being sung or played on a			
	melodic instrument. 2. Recitation of Rupak and Ektala with		01	05
	hand beats. 3 Ability to play Thakes of Pupak and		01	5+5=10
	Ability to play Thekas of Rupak and Ektala on the instrument opted for.		01	10+10=20
				Total=35
				Total=50

SYLLABUS FOR SUMMATIVE ASSESSMENT SECOND TERM (OCTOBER 2012-MARCH 2013) MARCH 2013 HINDUSTANI MUSIC (PERCUSSION INSTRUMENTS) (CODE 036) CLASS: X

Theory 15 Marks

- 1. Knowledge of tala notation system laid down by Pt. Vishnu Digamber Paluskar and Pt. V.N. Bhatkhande.
- 2. Brief description of Natya Shastra and Sangeet Ratnakar.

Practical 35 Marks

- 1. Ability to recognize the tala of the composition being sung or played on a melodic instrument.
- 2. To recite the tala with hand beats and to play on the instrument the theka of Rupak and Ektala with elaborations.

SUGGESTED GUIDELINES/ACTIVITIES FOR CONDUCTING PRACTICALS

Class IX

1. Hindustani Music Vocal

(Code 034)

First Term

Class work:

- 1. Identification of basic swars.
- 2. Teaching of Alankaras set to different talas.(1 to 4)
- 3. Teaching of Raga Bhopali with Aaroha, Avroha, Pakad, Drut Gat with few tanas.
- 4. Teaching of Tala Keharwa.
- 5. (i) National Anthem
 - (ii) Two folk or Tribal songs
 - (iii) One Devotional song
 - (iv) One Patriotic song
 - (v) One Community song.

Home work - Regular practice of syllabus covered in the class and ability to reproduce it the next day.

Project work - Preparing a File for Project work which should include the following:

- 1. Noting down of:
 - (a) National Anthem
 - (b) Two folk or Tribal songs
 - (c) One Devotional song
 - (d) One Patriotic song
 - (e) One Community song.
- 2. Aaroha, Avroha, Pakad and Drut Khayal in Raga Bhopali with few tanas.
- 3. Noting down of Tala Keharwa.
- 4. Pasting Prominent Vocal Artist's photographs.

Class IX

Second Term

Class work:

1. Teaching of Raga Yaman and Bhairav with Aaroha, Avroha, Pakad, Drut Khayal with few tanas.

- 2. Teaching of Teental, Dadra and Jhaptala with hand beats.
- 3. (i) Two Folk or Tribal songs.
 - (ii) Three devotional songs
 - (iii) Two Patriotic and Community songs.
- 4. Teaching of Alankaras set to different talas(5 to 8).

Home work:

Regular practice of syllabus covered in the class and ability to produce it the next day.

Project work:

- 1. Noting down of Aaroha, Avroha, Pakad and Drut Khayal in Raga Yaman and Bhairav with few tanas.
- 2. Noting down of tala Teentala, Dadra and Jhaptala.
- 3. Noting down of Folk or Tribal songs, devotional songs, patriotic and community songs that are taught in the class.

Class X First Term

Class work:

- 1. Recitation of Alankars
- 2. Aaroha, Avroha and Pakad of Ragas being taught.
- 3. Drut Khayal with simple elaborations and few tanas in Raga Kafi and Sarang.
- 4. Noting down of Notation of Drut Khayal of Raga Kafi and Sarang.
- 5. Encouraging individual performance.

Home Work:

Regular practice of syllabus covered in the class and ability to reproduce it the next day.

Project work: Preparing a file which should include the following:

- 1. One regional song
- 2. Pasting the pictures of prominent musicians and vocalists.
- 3. Sketching of Tanpura and labeling its different parts.
- 4. Writing of notation of Drut Khayal in Raga Kafi and Raga Sarang.

Class X Second Term

Class work:

- 1. Recitation of Alankars
- 2. Aaroha, Avroha and Pakad of Ragas being taught.
- 3. Drut Khayal with simple elaborations and few tanas in Raga Khamaj and Desh.
- 4. Writing of Notation of Drut Khayal of Raga Khamaj and Desh.
- 5. Encouraging individual performance.

Home Work:

Regular practice of syllabus covered in the class and ability to reproduce it the next day.

Project work: Preparing a file which should include the following:

- 1. One regional song
- 2. Pasting the pictures of prominent musicians and vocalists.
- 3. Sketching of Tanpura and labeling its different parts.
- 4. Writing of notation of Drut Khayal of Raga Khamaj and Raga Desh.
- 5. One Tagore song

SUGGESTED GUIDELINES/ACTIVITIES FOR CONDUCTING PRACTICALS

Class IX First Term 2. Hindustani Music Melodic Instruments

(Code 035)

Class work:

- 1. Teaching the basic techniques of both the hands and knowledge of various strings and the notes they are tuned in
- 2. Teaching of Raga Bhopali with Aaroha, Avroha, Pakad, Drut Gat with few tanas.
- 3. Teaching of two dhuns and one folk dhun.
- 4. Teaching of technical terms with illustrations wherever possible.
- 5. Noting down of Gat and Talas in notation system.
- 6. Teaching of Tala Keharwa.

Home work - Regular practice of syllabus covered in the class and ability to reproduce it the next day.

Project work - Preparing a File for Project work which should include the following:

- 1. Noting down of two Dhuns and one Folk Dhun.
- 2. Noting down Aaroha, Avroha, Pakad and Drut Gat in Raga Bhopali with few tanas.
- 3. Noting down of Tala Keharwa.
- 4. Pasting Prominent Instrumental artist's photographs.

Class IX

Second Term

Class work:

- 1. Teaching of Raga Yaman and Bhairav with Aaroha, Avroha, Pakad, Drut Gat with few tanas.
- 2. Teaching of National Anthem.
- 3. Teaching of two dhuns and three folk dhuns
- 4. Teaching of Teental, Dadra and Jhaptal with hand beats.
- 5. Encouraging individual performance.
- 6. Teaching of technical terms with illustrations wherever possible.

Home work - Regular practice of the syllabus covered in the class and ability to reproduce it the next day.

Project work - Preparing a File for Project work which should include the following:

- 1. Noting down of two Dhuns and one Folk Dhun.
- 2. Noting down Aaroha, Avroha, Pakad and Drut Gat in Raga Yaman and Bhairav with few tanas.
- 3. Noting down of Tala Teental, Dadra and Jhaptala.

Class X

First term

Class work:

- 1. Recitation of Alankars.
- 2. Aaroha, Avroha and Pakad of Ragas being taught.
- 3. Drut Gat in Raga Kafi and Sarang.
- 4. Noting down of Gats and Alankars in Raga Notation.
- 5. Encouraging individual performance.

6. Teaching of technical terms with illustrations wherever possible.

Home work - Regular practice of the syllabus covered in the class and ability to reproduce it the next day.

Project work - Preparing a File for Project work which should include the writing of:

- 1. Four Tala baddha Alankars.
- 2. Writing of Aaroha, Avroha, Pakad and Drut Gat in Raga Kafi and Sarang with few tanas.
- 3. Pasting of various strings instruments.

Class X

Second term

Class work:

- 1. Recitation of Alankars.
- 2. Aaroha, Avroha and Pakad of Ragas being taught.
- 3. Drut Gat in Raga Khamaj and Desh.
- 4. Noting down of Gats and Alankars in Raga Notation.
- 5. Encouraging individual performance.

Home work - Regular practice of the syllabus covered in the class and ability to reproduce it the next day.

Project work - Preparing a File for Project work which should include the writing of:

- 1. Four Tala baddha Alankars.
- 2. Writing of Aaroha, Avroha, Pakad and Drut Gat in Raga Khamaj and Desh with few tanas.
- 3. Sketching of various parts and labeling them of the instrument opted for.

SUGGESTED GUIDELINES/ACTIVITIES FOR CONDUCTING PRACTICALS

Class IX First Term

3. Hindustani Music (Percussion Instruments)

(Code 036)

Class work:

- 1. Teaching the basic techniques of playing basic Bols on Tabla or Pakhwaj.
- 2. Teaching the technique of tuning the instrument.
- 3. Theka of tala Keharwa with simple elaborations and dugun.
- 4. Recite the theka of tala Keharwa with hand beats.
- 5. Encouraging individual performance.

Home work - Regular practice of syllabus covered in the class and ability to reproduce it the next day.

Project work - Preparing a File for Project work which should include the following:

- 1. Pasting the pictures of various percussion instruments.
- 2. Sketching of various parts of Tabla or Pakhwaj and labeling them.
- 3. Noting down of Tala Keharwa.
- 4. Pasting the photographs of prominent artists of Percussion Instruments.

Class IX

Second term

Class work:

- 1. Thekas of Teentala and Dadra with simple elaborations.
- 2. Recite the thekas of tala Teentala and Dadra with hand beats.
- 3. Encouraging individual performance.

Home work:

1. Regular practice of syllabus covered in the class and ability to produce it the next day.

Project work: Project work to continue with the following additions:

1. Noting down of the Tala Teentala and Dadra.

Class X

First Term

Class work:

- 1. Teaching the techniques of playing basic Bols on Tabla or Pakhawaj.
- 2. Tuning of the instrument opted for.
- 3. Theka of Jhaptal with simple elaborations on Tabla or Pakhawaj.
- 4. Recitation of theka of Jhaptal with hand beats.
- 5. Encouraging individual performance.

Home work- Regular practice of syllabus covered in the class and ability to reproduce it the next day.

Project work:

Preparing a project File which should include the following:

- 1. Noting down of Jhaptala.
- 2. Basic Bols of Tabla or Pakhwaj.
- 3. Pasting the pictures of prominent percussion artists.
- 4. Sketching of Tabla or Pakhwaj and labeling its parts.

Class X

Second Term

Class work:

- 1. Teaching the techniques of playing basic Bols on Tabla or Pakhawaj.
- 2. Tuning of the instrument opted for.
- 3. Theka of Rupak and Ektala with simple elaborations on the instrument opted for.
- 4. Recitation of thekas of Rupak and Ektala with hand beats.
- 5. Encouraging individual performance.

Home work- Regular practice of syllabus covered in the class and ability to reproduce it the next day.

Project work:

Preparing a project File which should include the following:

- 1. Noting Noting of Rupak and Ektala.
- 2. Basic Bols of Tabla or Pakhwaj.
- 3. Pasting the pictures of prominent percussion artists.
- 4. Sketching of Tabla or Pakhwaj and labeling its parts.

(IV) CARNATIC MUSIC (VOCAL) (CODE NO. 031)

EXAMINATION STRUCTURE FOR SUMMATIVE ASSESSMENT: FIRST TERM (APRIL2011-SEPTEMBER 2011) SEPTEMBER 2011 CLASS - IX

The Question Paper will be divided into four sections:

Theory - 15 marks

Practical - 35 marks Total: 50 Marks

Scheme of Section and Weightage to content:

SECTION	DETAILS OF TOPICS/ SECTIONS	TYPES OF QUESTIONS	NO. OF QUESTIONS	MARKS
Theory	Definitions of the following terms: Sangeetam, Arohana, Avarohana, Dhatu, Matu, Sruti, Sthayi, Alankara, Uttaranga, Poorvanga	M.C.Q.	01 (four parts A, B, C, D)	02
	Brief knowledge about the following ragas: 1. Mohanam 2. Malahari	L.A.	01	04
	Description of the following Talas - Adi, Roopaka Introduction to the following musical	S.A.	01	03
	4. Introduction to the following musical forms Geetam, Svarajati5. An outline Biography of Purandara	S.A.	01	03
	Dasa	S.A.	01	03
				Total=15
Practical	Identification of 12 Svarasthanas Recitation of Alankaras, Eka, Roopaka,		01	06
	Triputa		02	12
	Singing Pillari Geeta and Sadharana Geeta		02	12
	Arohana and Avarohana of the following Raga:		01	5
	Mayamalawagoula and Malahari, Mohanam			Total=35

Total=50 marks

Time: 2 hrs.

SYLLABUS FOR SUMMATIVE ASSESSMENT FIRST TERM (APRIL 2011-SEPTEMBER 2011) SEPTEMBER 2011 CARNATIC MUSIC (VOCAL) (CODE 031)

CLASS: IX

TOPICS

A) Theory 15 Marks

- 1. Brief history of Carnatic Music with special reference to Saint Purandara Dasa.
- 2. Definition of the following terms Sangeetam, Arohana, Avarohana, Dhatu, Matu, Sruti, Sthayi, Alankara, Uttaranga, Poorvanga.
- 3. Brief raga lakshana of (a) Mohanam (b) Malahari.
- 4. Brief knowledge about the theory of 1) Geetam 2) Svarajati
- 5. Description about Talas Adi, Roopaka

B) Practical 35 Marks

- Recitation of National Anthem & any song pertain to community singing, a folk song.
- Singing alankara in different Speed for Ekatala, Roopaka, Triputa.
- Singing one Pillari Gita and One Sadharana Gita.
- Rendilion of Arohana and Avarohana of Mayamalavagoula and Malahari.

EXAMINATION STRUCTURE FOR SUMMATIVE ASSESSMENT: SECOND TERM (OCTOBER 2011 - MARCH 2012) MARCH 2012

CLASS - IX

Time: 2 hrs.

The Question Paper will be divided into four sections:

Theory - 15 marks

Practical - 35 marks Total: 50 Marks

Scheme of Section and Weightage to content:

SECTION	DETAILS OF TOPICS/ SECTIONS	TYPES OF QUESTIONS	NO. OF QUESTIONS	MARKS
Theory	 Svara(Sudha, Vikrita), Raga, Tala, Laya (Vilamba, Madhya, Druta), Graha (Sama, Atita, Anagata), Vadi, Samvadi, Anuvadi, Vivadi 	MCQ	01	02
	 Brief history with special reference to Tyagaraja 	SA	01	04
	 Brief raga Lakshana Mayamalavagaula, Kalyani, Bilahari 	LA	01	05
	 Basic knowledge of Notation of Adi, Rupaka, Chapu Tala 	SA	01	04 Total=15

Practical	Recitation of Sapta Tala Alankaras	-	01	14
	Singing Geetam, Svarajati, simple Devarnamas	-	01	08
	3. Arohana-Avarohana of Mayamalavagaula, Kalyani, Bilahari	-	01	05
	4. (a) National Anthem	-	01	08
	(b) folk song			
	(c) devotional			
	(d) patriotic			Total = 15

SYLLABUS FOR SUMMATIVE ASSESSMENT SECOND TERM (OCTOBER 2011-MARCH 2012) MARCH 2012

CLASS: IX

THEORY 15 marks

- 1. Brief history of Carnatic Music with special reference to Tyagaraja Swamy
- 2. Definition of the following

Nada, Svara, Raga, Tala, Laya, Graha (Sama, Atita, Anagata), Vadi, Samvadi

- 3. Brief Raga Lakshana of
 - a) Mayamalavagaula
 - b) Bilahari, Kalyani
- 4. Notation of following Talas:

Adi, Rupaka and Chapu

PRACTICAL 35 marks

- 1. Recitation of Sapta Tala Alankaras.
- 2. Singing Geetam, Svarajati and simple Devarnamas.
- 3. Rendering the Arohana and Avarohana with correct svara sthana and gamaka of Mayamalavagaula, Kalyani and Bilahari
- 4. National Anthem

Folk Song

Devotional

Patriotic

EXAMINATION STRUCTURE FOR SUMMATIVE ASSESSMENT: FIRST TERM (APRIL2012-SEPTEMBER 2012) SEPTEMBER 2012

Carnatic Music (Vocal) (CODE 031): CLASS:X

The Question Paper will be divided into four sections:

Theory - 15 marks Time: 2 hrs.

Practical - 35 marks Total Marks: 50

Scheme of Section and Weightage to content:

SECTION	DETAILS OF TOPICS/ SECTIONS	TYPES OF QUESTIONS	NO. OF QUESTIONS	MARKS
Theory	Raga classification in General.	M.C.Q.	1	02
	Basic principle of notation. Notation of Geetam and Svarajati.	S.A.	1	03
	3. Brief raga lakshana about- Sankarabharnam Abhogi	L.A.	1	04
	4. An outline knowledge about Varnam	S.A.	1	03
	5. Understanding the structure of Tambura.	S.A.	1	03
				Total=15
Practical	1. Singing of simple Namavali/Keertanas		1	06
	Outline knowledge in singing Kalyani or Sankarabharanam.		1	06
	Rendition of one Jatisvaram or one Keertana.		1	06
	Alankara in a raga other than Mayamalagoula		1	06
	5. Adi Tala Varna in two degree speed.		1	11
				Total=35

Total=50marks

SYLLABUS FOR SUMMATIVE ASSESSMENT FIRST TERM (APRIL 2012-SEPTEMBER 2012) SEPTEMBER 2012 CARNATIC MUSIC (VOCAL)_(CODE 031)

CLASS: X

TOPICS

A) Theory 15 marks

- 1. Brief knowledge about the Raga classification.
- 2. Rudiments of Notation system. Notation of geetam/svarajati.
- 3. Brief knowledge about Raga lakshana of Sankarabharanam, Abhogi.
- 4. Basic knowledge about the musical form Varnam.
- 5. Understanding the structure of Tambura.

B) Practical 35 marks

- 1. Rendition of simple composition like Namavalis or Divyanama Sankeertanams.
- 2. Outline knowledge of raga kalyani : or Sankarabharanam.
- 3. Singing alankaras in ragas other than Mayamalawagoula.
- 4. Singing one Jatisvaram, one Kriti.
- 5. One Adi tala varna in two degree of speed.

EXAMINATION STRUCTURE FOR SUMMATIVE ASSESSMENT: SECOND TERM (OCTOBER 2012 - MARCH 2013) MARCH 2013

Carnatic Music (Vocal) (CODE 031): CLASS: X

he Question Paper will be divided into four sections:

Theory - 15 marks Time: 2 hrs.
Practical - 35 marks Total Marks: 50

Scheme of Section and Weightage to content:

SECTION	DETAILS OF TOPICS/ SECTIONS	TYPES OF QUESTIONS	NO. OF QUESTIONS	MARKS
Theory	1. Brief knowledge about 72 Melakartha scheme.	L.A.	1	04
	Basic principles of notation system, Notation of varnam.	L.A.	1	04
	 Raga lakshana in brief for Hamsadhwani, Kambhoji and Hindolam 	L.A.	1	04
	4. Brief Lakshanas of Jati Swaram. Kriti	L.A.	1	03
				Total - 15

Practical	Singing Bhajans or devotional hymns.	1	04
	An outline knowledge of Kambhoji, Hindolan or Abhogi.	1	09
	Singing alankara in raga other than Mayamalavagoula	1	04
	4. Rendition of two kritis	1	09
	5. One Adi tala varna in two degree of speed.	1	09
			Total=35

Total=50 marks

SYLLABUS FOR SUMMATIVE ASSESSMENT SECOND TERM (OCTOBER 2012-MARCH 2013) MARCH 2013 CARNATIC MUSIC (VOCAL) (CODE 031)

CLASS: X

TOPICS

A) Theory1. Brief knowledge about the scheme of 72 Melakartha.

- 2. Advanced knowledge of notation of Carnatic Music, Notation of a Varnam.
- 3. Raga lakshana of the following ragas:
 - Hamsadhwani, Kambhoji and Hindolam

4. Understanding the musical form Jatiswaram and Kriti.

- B) Practical 35 marks
- 1. Community singing of Bhajans or Namavalis Practical.
- 2. Knowledge about the raga Kamboji, Hindolam or Abhogi.
- 3. Singing alankara in a raga other than mayamalavagoula.
- 4. Rendition of any two kritis from prescribed ragas.
- 5. Singing one Adi tala varna in two degree of speed.

EXAMINATION STRUCTURE FOR SUMMATIVE ASSESSMENT: FIRST TERM (APRIL 2011 - SEPTEMBER 2011) SEPTEMBER 2011 (V) CARNATIC MUSIC (MELODIC INSTRUMENTS) (CODE 032): CLASS:IX

The Question Paper will be divided into four sections:

Time: 2 hrs.

Theory - 15 marks

Practical - 35 marks Total Marks : 50

Scheme of Section and Weightage to content:

SECTION	DETAILS OF TOPICS/ SECTIONS	TYPES OF QUESTIONS	NO. OF QUESTIONS	MARKS
Theory	Definition of the following terms:	M.C.Q.	01 (four parts	02
	Sangeetam, Arohana, Avarohana, Dhatu, Matu, Sruti, Sthayi, Nada, Alankara, Poorvanga, Uttaranga		a, b, c, d)	
	Brief knowledge about the following ragas:	L.A.	01	04
	a. Sankarabharanam			
	b. Hamsadhwani			
	Description of the following Talas - Adi, Rupakam	S.A.	01	03
	Brief lakshanas of musical form Geetam, Svara Jati	S.A.	01	03
	5. An outline Biography of Purandara Dasa	S.A.	01	03
				Total=15
Practical	1. Basic techniques of Instrument playing.		01	05
	2. Playing technique of Alankaras		02	12
	Eka, Roopakam, Triputa			
	Playing Pillari Geeta and Sadharana Geeta		02	12
	Playing Arohana and Avarohana of the following Ragas:		01	06
	1) Sankarabharanam			
	2) Hamsadhwani			Total=35

Total=50 marks

SYLLABUS FOR SUMMATIVE ASSESSMENT FIRST TERM (APRIL 2011-SEPTEMBER 2011) SEPTEMBER 2011

CLASS: IX

TOPICS

A) Theory 15 marks

- 1. Definition of the following terms Sangeetam, Nada, Arohana, Avarohana, Dhatu, Matu, Sruti, Sthayi, Alankara, Uttaranga, Poorvanga, Vilamba, Madhya, Druta laya.
- 2. Knowledge about the following ragas:
 - i) Sankarabharanam ii) Hamsadhwani
- 3. Ability to describe the following talas: Adi; Roopkam
- 4. Knowledge of the musical forms : Geetam, Svarajati
- 5. A short biography of Sh. Purandara Dasa.

B) Practical 35 Marks

- Knowledge about basic techniques of any one of the following instruments:
- a) Veena
- b) Flute
- c) Violin
- d) Mandolin
- An introduction of Alankaras : Eka, Roopaka and Triputa
- Lakshana of the musical forms Pillari Geeta and Sadharana Geeta.
- An outline knowledge of Raga Lakshanas of : Sankarabharanam, Hamsadhwani

EXAMINATION STRUCTURE FOR SUMMATIVE ASSESSMENT: SECOND TERM (OCTOBER 2011 - MARCH 2012) MARCH 2012 CLASS - IX

The Question Paper will be divided into four sections:

Time: 2 hrs.

Theory - 15 marks

Practical - 35 marks Total Marks : 50

Scheme of Section and Weightage to content:

SECTION	DETAILS OF TOPICS/ SECTIONS	TYPES OF QUESTIONS	NO. OF QUESTIONS	MARKS
Theory	 Svara (Sudha, Vikrita), Raga, Tala, Laya (Vilamba, Madhya, Druta), Graha (Sama, Atita, Anagata), Vadi, Samvadi, Anuvadi, Vivadi 	MCQ	01	02
	Brief history with special reference to Purandara Dasa and Tyagaraja	SA	01	04
	 Brief raga Lakshana of Mayamalavagaula, Kalyani 	LA	01	05
	4) Notation of Adi, Rupakam, Chapu	SA	01	04
				Total=15
Practical	1. Rendering of Sapta Tala Alankaras		01	08
	 Arohana-Avarohana and brief outline of mayamalavagaula, kalyani, Hamsadhvani, shankarabharanam 		01	05
	 Rendering of 2 Geatams, 1 Svarajati, Adi Tala Varnam in 2 degree speed 		01	12
	4. Rendering of National Anthem		01	10
	(b) folk song			
	(c) devotional			Total=35

Total=50

SYLLABUS FOR SUMMATIVE ASSESSMENT SECOND TERM (OCTOBER 2011-MARCH 2012) MARCH 2012

CLASS: IX

Theory 15 marks

- 1. Brief history of Carnatic Music with special reference to Purandara Dasa and Tyagaraja.
- 2. Definition of the following

Svara (Sudha, Vikrita), Raga, Tala, Laya (Vilamba, Madhya, Druta), Graha (Sama, Atita, Anagata) Anya Swara

3. Brief Raga Lakshana of the following:

Mayamalavagaula, Kalyani

4. Notation of following Talas:

Adi, Rupaka and Chapu

Practical 35 marks

- 1. Rendering of Sapta Tala Alankaras.
- 2. Arohana and Avarohana and brief outline of Ragas: Mayamalavagaula, Kalyani, Hamsadhvani, shankarabharana
- 3. Rendering of following musical forms
 - a) 2 Geatams b) 1 Svarajati c) 1 Adi Tala Verna in two degree speed
- 4. Rendering of National Anthem

Folk Song

Devotional song

FIRST TERM (APRIL 2012-SEPTEMBER 2012) SEPTEMBER 2012 Carnatic Music (Melodic Instruments) (CODE 032): CLASS:X

The Question Paper will be divided into four sections:

Theory - 15 marks Time : 2 hrs.

Practical - 35 marks Total Marks : 50

Scheme of Section and Weightage to content:

SECTION	DETAILS OF TOPICS/ SECTIONS	TYPES OF QUESTIONS	NO. OF QUESTIONS	MARKS
Theory	Raga classification in general.	SA	1	03
	Brief Raga Lakshana of Mohanam and Kamboji.	SA	1	03
	3) Knowledge of structure and tuning of the instrument opted for.	LA	1	04
	4) Basic principle of Notation. Notation of simple Adi Tala Varna.	SA	1	03
	5) MCQ for above topics.	MCQ	1	02
				Total=15
Practical	Rendering simple Keertanam/ Jatisvaram.		1	11
	2) Playing Adi tala Varna in 2 degree speeds.		1	06
	Practical knowledge of about the Raga Mohana and Kamboji.		1	06
	4) Knowledge of tuning instrument opted for.		1	06
	5) Alankara in a raga other than mayamalavagoula		1	06
				Total=35

Total=50 marks

SYLLABUS FOR SUMMATIVE ASSESSMENT FIRST TERM (APRIL 2012-SEPTEMBER 2012) SEPTEMBER 2012 CARNATIC MUSIC (MELODIC INSTRUMENT) (CODE 032)

CLASS: X

TOPICS

5)

A) **Theory** 15 marks 1) Raga classification in general. 2) Raga Lakshana of Mohanam, Kamboji. 3) Basic principle of notation, Notation of Adi Tala Varna. 4) Basic knowledge of the structure and tuning of the instrument opted for. 5) Outline knowledge of Kriti and Jatisvarams. B) **Practical** 35 marks 1) Musical Form - Adi tala Varnam in two degrees of speed. Practical knowledge of about the Raga Mohana and Kambhoji. 2) 3) Tuning of the instrument opted for. 4) Alankara in a Raga other than Mayamalavagoula.

Rendering simple Keertanams and Jatisvaram.

EXAMINATION STRUCTURE FOR SUMMATIVE ASSESSMENT: SECOND TERM (OCTOBER 2012 - MARCH 2013) MARCH 2013 Carnatic Music (Melodic Instruments)_(CODE 032)_: CLASS: X

The Question Paper will be divided into four sections:

Theory - 15 marks

Practical - 35 marks

Time: 2 hrs.

Total Marks: 50

Scheme of Section and Weightage to content:

SECTION	DETAILS OF TOPICS/ SECTIONS	TYPES OF QUESTIONS	NO. OF QUESTIONS	MARKS
Theory	Brief lakshana of musical forms Kriti and Keertana.		1	03
	Knowledge of writing notation of simple Kriti in Adi and Rupaka talas.		1	04
	3. Practical knowledge of following ragas in brief:		1	03
	a) Abhogi			
	b) Nata, Hindolam			
	4. Objective type questions based on topics 1 to 3	$\begin{array}{c} MCQ\\ (a,b,c,d,e) \end{array}$	1	02
	5. An outline knowledge of 72 melakarta scheme.		1	03
				Total=15
Practical	Ability to play the musical forms Kriti and Keertana			04
	2. Tuning the instrument opted for.			04
	3. Practical ability to play the ragas Abhogi, Nata, Hindolam.			09
	4. Solo performance of student choice			18
				Total=35

Total=50 marks

SYLLABUS FOR SUMMATIVE ASSESSMENT SECOND TERM (OCTOBER 2012-MARCH 2013) MARCH 2013 CARNATIC MUSIC (MELODIC INSTRUMENTS) (CODE 032)

CLASS: X

TOPICS

A) Theory 15 marks

- 1. Brief knowledge lakshana of musical forms Kriti and Keertana.
- 2. Principles of writing notation of simple Kritis in Adi and Rupaka talas.
- 3. Practical knowledge of ragas :

Abhogi, Nata, Hindolam.

B) Practical 35 marks

- 1. Brief lakshana of the musical forms Kriti and Keertana.
- 2. Basic knowledge of the tuning the instrument opted for.
- 3. Knowledge of practical ability to play the ragas : Abhogi, Nata, Hindolam.
- 4. Giving solo performance of student choice.

EXAMINATION STRUCTURE FOR SUMMATIVE ASSESSMENT: FIRST TERM (APRIL2011-SEPTEMBER 2011) SEPTEMBER 2011 (VI) CARNATIC MUSIC (PERCUSSION INSTRUMENTS) (CODE 033): CLASS:IX

Time: 2 hrs.

The Question Paper will be divided into four sections:

Theory - 15 marks

Practical - 35 marks Total Marks: 50

Scheme of Section and Weightage to content:

SECTION	DETAILS OF TOPICS/ SECTIONS	TYPES OF QUESTIONS	NO. OF QUESTIONS	MARKS
Theory	1) Definition of the following terms:	M.C.Q.	1	2
	Nada, Tala, Sruti, Avartanam, Kala, Graha, Nada, Sangeetam, Laya (Vilamba, Madhya, Druta)			
	2) Basic knowledge of instrument opted for.	L.A.	1	07
	 Description and ability to write notations of Adi Tala and Rupaka 	S.A.	1	03
	 Objective type questions based on above mentioned topics. 	S.A.	1	03
				Total=15

Practical	Knowledge of basic techniques and Sollukattus of Mridangam (OR) Ghatam	1	11
	2) Ability to play the talas of Adi and Rupaka	1	17
	3) Ability to recite sollukattus for different talas.	1	07
			Total=35

Total=50 marks

SYLLABUS FOR SUMMATIVE ASSESSMENT FIRST TERM (APRIL 2011-SEPTEMBER 2011) SEPTEMBER 2011 CARNATIC MUSIC (PERCUSSION INSTRUMENTS) (CODE 033)

CLASS: IX

A) **Theory** 15 marks 1) Definition of the following terms:-Tala, Laya, Avartana, Kala and Graha, Nada, Sangeeta, Graha (Sama, Atita, Anagata) 2) Basic knowledge of opted instrument. 3) Description and writing of Tala notation of Adi and Rupaka talas. **Practical** 35 marks B) 1) Knowledge of basic techniques of Sollukattus of Mridangam (OR) Ghatam. 2) Ability to play the talas of Adi and Rupaka. 3) Ability to recite Sollukattus for different talas.

EXAMINATION STRUCTURE FOR SUMMATIVE ASSESSMENT: SECOND TERM (OCTOBER 2011 - MARCH 2012) MARCH 2012 Carnatic Music (Percussion Instruments) (CODE 033): CLASS: IX

The Question Paper will be divided into two sections:

Theory - 15 marks
Practical - 35 marks

Scheme of Section and Weightage to content:

SECTION	DETAILS OF TOPICS/ SECTIONS	TYPES OF QUESTIONS	NO. OF QUESTIONS	MARKS
Theory	 Svara (Sudha, Vikrita), Sthayi, Raga, Tala, Laya, Alankara, Arohana, Avarohana, Uttaranga, Poorvanga 	MCQ	01	02
	 Brief history of Carnatic Music with special reference to Purandara Dasa, Tyagaraja 	SA	01	04
	3) Notation of Adi, Rupaka, Chapu Talas	LA	01	05
	4) Brief lakshanas of Geetam, Svarajati, Varnam	SA	01	04
				Total=15
Practical	1. Recitation of Sapta Talas Alankaras		01	14
	 Recitation of Sollukettu in Adi, Rupaka, Chapu Talas 		01	09
	3. Playing on instrument Adi, Rupaka, Chapu (Simple Sollus)		01	09
	4. Simple playing technique of Ghatam, Kanjir	a	01	03
				Total=35

Total=50 marks

SYLLABUS FOR SUMMATIVE ASSESSMENT SECOND TERM (OCTOBER 2011-MARCH 2012) MARCH 2012 CARNATIC MUSIC (PERCUSSION INSTRUMENTS) (CODE 033)

CLASS: IX

A) Theory 15 marks

- 1. Brief history of Carnatic Music with special reference to Purandara Dasa and Tyagaraja.
- 2. Definition of the following terms:

Nada, Svara, Sthayi, Raga, Tala, Laya, Graha, Alankara, Arohana, Avarohana, Uttaranga, Poorvanga.

- 3. Notation of following Talas:
 - Adi, Rupaka and Chapu Talas
- 4. Brief Lakshana of Geetam, Svarajati, Varnam

Practical 35 marks

- 1. Recitation of Sapta Tala Alankaras.
- 2. Recitation of sollukettus in Adi, Rupaka, Chapu
- 3. Playing on instrument simple sollus in Adi, Rupaka, Chapu
- 4. Simple playing technique of Ghatam, Kanjira

EXAMINATION STRUCTURE FOR SUMMATIVE ASSESSMENT: FIRST TERM (APRIL 2012-SEPTEMBER 2012) SEPTEMBER 2012 Carnatic Music (Percussion Instruments) (CODE 033)_: CLASS:X

The Question Paper will be divided into four sections:

Theory - 15 marks Time: 2 hrs.

Practical - 35 marks Max. Marks: 50

Scheme of Section and Weightage to content:

SECTION	DETAILS OF TOPICS/ SECTIONS	TYPES OF QUESTIONS	NO. OF QUESTIONS	MARKS
Theory	Knowledge of the structure of Mridangam, tuning.	L.A.	1	07
	2. Knowledge of Saptatala Alankaras.	S.A.	1	03
	3. Knowledge of Anga, Shadanga.	S.A.	1	03
	Korvai, Korrupu			
	 MCQ based on above mentioned topics. 	M.C.Q.	04	02
				Total=15

Practical	Knowledge of tuning of Mridangam.	1	08
	2. To play Sollukettu in Adi & Roopaka talas.	1	09
	Ability to play with varnam, kriti, keerthanam.	1	09
	4. Ability to prepare simple Mohra and Koruvai.	1	09
			Total=35

Total=50 marks

SYLLABUS FOR SUMMATIVE ASSESSMENT FIRST TERM (APRIL 2012-SEPTEMBER 2012) SEPTEMBER 2012 CARNATIC MUSIC (PERCUSSION INSTRUMENTS) (CODE 033)

CLASS: X

TOPICS

A) Theory1. Knowledge of the structure and parts of the Instrument opted for.

- 2. An outline knowledgeof playing technique of Mridangam.
- 3. Brief idea about Sapta tala Alankara.
- 4. Theory of Tala-Angas-Shadanga, Korvai, Korrupu.
- 5. Basic knowledge of Jaati and Gati variations (bhedas).

B) Practical 35 marks

- 1. Practical knowledge about the tuning of instrument -Mridangam.
- 2. To prepare Sollukattu's and Tathakaram in Talas like Adi and Roopaka.
- 3. Ability to play along with rendering of varnam, krithi, Jatisvaram.
- 4. Practical knowledge in preparing Mohra and Koruvai in Adi and Roopaka talas.

EXAMINATION STRUCTURE FOR SUMMATIVE ASSESSMENT: SECOND TERM (OCTOBER 2012 - MARCH 2013) MARCH 2013 Carnatic Music (Percussion Instruments) (CODE 033): CLASS: X

The Question Paper will be divided into four sections:

Theory - 15 marks Time: 2 hrs.

Practical - 35 marks Total Marks: 50

Scheme of Section and Weightage to content:

SECTION	DETAILS OF TOPICS/ SECTIONS	TYPES OF QUESTIONS	NO. OF QUESTIONS	MARKS
Theory	1. Rudiments of notation of Carnatic Music.	L.A.	1	04
	Knowledge of different school of playing in Mridangam	S.A.	1	03
	3. Life sketch of any one famous Mridangam player.	L.A.	1	04
	Brief knowledge of principles of performance.	S.A.	1	02
	5. MCQ on topics given above.	M.C.Q.		02
				Total=15
Practical	To prepare and play Sollukattu for Misra Chapu and Khanta Chapu.		1	09
	2. Ability to play with Padam and Tillana.		1	09
	Ability to play four Avartana in Mridangam in simple Talas.		1	08
	4. Ability to prepare Mohra and Korvai.		1	09
				Total=35

Total=50 marks

SYLLABUS FOR SUMMATIVE ASSESSMENT SECOND TERM (OCTOBER 2012-MARCH 2013) MARCH 2013 CARNATIC MUSIC (PERCUSSION INSTRUMENTS) (CODE 033)

CLASS: X

TOPICS

15 marks A) **Theory** Basic principles of Notation in Carnatic Music. 1. 2. Outline knowledge of different schools of playing of Mridangam. 3. Brief life sketch of any one of the following: Palani Subrahmania Pillavi b) Palghat Manilyer a) 4. An outline knowledge of principles of practical performance. B) **Practical** 35 Marks

- Ability to prepare Sollukettu for Chapu talas.
- 2. Practical ability to accompany for Padam and Tillana.
- 3. Practical knowledge to play "Tani Avartanam" in simple Talas.
- 4. Ability to prepare Mohra and Koruvai Chapu and Triputa Tala.

The weightage for Formative Assessment (FA) and Summative Assessment (S.A.) shall be as follows Carnatic Music for classes IX & X for I & II Terms

TERM	TYPE OF ASSESSMENT	PERCENTAGE OF WEIGHTAGE IN ACADEMIC SESSION FOR BOTH TERMS	TERMWISE WEIGHTAGE	TOTAL
FIRST TERM April - September	Summative 1 Theory Paper Practicals	15% 35%	15 + 35 50	50%
SECOND TERM OctMarch	Summative 2 Theory Paper Practicals	15% 35%	15 + 35 50	50%

Theory Paper	15 + 15 = 30%
Practical	35 + 35 = 70%
Total	100%

(B) PAINTING (CODE NO. 049)

THE WEIGHTAGE FOR FORMATIVE ASSESSMENT (F.A.) AND SUMMATIVE ASSESSMENT (S.A.) SHALL BE AS FOLLOWS FOR CLASSES IX & X FOR I & II TERMS (APRIL TO MARCH)

No Theory Paper

TERM	TYPE OF ASSESSMENT	PERCENTAGE OF WEIGHTAGE IN ACADEMIC SESSION FOR BOTH TERMS	TERMWISE WEIGHTAGE	TOTAL
FIRST TERM	Formative 1	100/	Formative	
(April - Sept.)	Assessment Formative 2	10%	Assessment 1+2=20%	
	Assessment	10%		
	Summative 1 Assessment	30%	Summative Assessment 1 = 30%	30+20=50%
SECOND TERM	Formative 3	10%	Formative	
(OctMarch)	Assessment		Assessment	
	Formative 4 Assessment	10%	3+4=20%	
	Summative 2 Assessment	30%	Summative Assessment $2 = 30\%$	30+20=50%

Total=100%

FA I
$$10 + \text{II } 10 + \text{III } 10 + \text{IV } 10 = 40 \text{ marks}$$
SA I $30 + \text{II } 30 = 60 \text{ marks}$

$$= 100 \text{ marks}$$

EXAMINATION STRUCTURE FOR SUMMATIVE ASSESSMENT: FIRST TERM (APRIL 2011-SEPTEMBER 2011) SEPTEMBER 2011 (No theory paper)

CLASS - IX Time: 3hrs.

Marks: 60

Project Work

(a) Compositional arrangement 40 marks

(b) Treatment of Media (colours) 10 marks

(c) Originality and overall impression 10 marks

Total 60 marks

(Since no theory paper, 30% weight age will be taken for final.) = 30+1

=30+10+10=50 marks

SYLLABUS FOR SUMMATIVE ASSESSMENT FIRST TERM (APRIL 2011- SEPTEMBER 2011) SEPTEMBER 2011 (No theory paper) CLASS - IX

Time: 3hrs.

Marks : **60**

Still Life Study

Study of a group of two or three arranged objects from a fixed point of view in colour group may include vegetable, foliage and objects of daily use.

Project Work

Study of two or three arranged objects (natural and geometrical) from a fixed point of view in colours with light, shade and shadow.

Marking Scheme

(a) Drawing (Composition)(b) Treatment of Media (colours)10 marks

(c) Originality and overall impression 10 marks

EXAMINATION STRUCTURE FOR SUMMATIVE ASSESSMENT: SECOND TERM (OCTOBER 2011-MARCH 2012) MARCH 2012 (No theory paper)

CLASS - IX Time: 3hrs.

Marks: 60

Project Work

(Since	no theory paper, 30% weight age will be taken for final.)	=30+10+10=50 marks
	Total	60 marks
(c)	Originality and overall impression	10 marks
(b)	Treatment of Media (colours)	10 marks
(a)	Compositional arrangement	40 marks

SYLLABUS FOR SUMMATIVE ASSESSMENT SECOND TERM (OCTOBER 2011- MARCH 2012) MARCH 2012 (No theory paper) CLASS - IX

Time: 3hrs.

Marks: 60

Painting composition

Study of forms from life and nature such as human figures, birds, animals, rivers, mountains and scenes of day-today common life in colours.

Project Work

Compositional arrangement of forms from life and nature covering day-today life in colours (water/pastel/poster)

Marking Scheme

(a)	Compositional arrangement and emphasis on the subject matter	40 marks
(b)	Treatment of Media (colours)	10 marks
(c)	Originality and overall impression	10 marks

EXAMINATION STRUCTURE FOR SUMMATIVE ASSESSMENT: FIRST TERM (APRIL 2012-SEPTEMBER 2012) SEPTEMBER 2012 (No theory paper) CLASS - X

Time: 3hrs.

Marks: 60

Project Work

(a) Compositional arrangement 40 marks

(b) Treatment of Media (colours) 10 marks

(c) Originality and overall impression 10 marks

Total 60 marks

(Since no theory paper, 30% weight age will be taken for final.) =30+10+10=50 marks

SYLLABUS FOR SUMMATIVE ASSESSMENT FIRST TERM (APRIL 2012-SEPTEMBER 2012) SEPTEMBER 2012 CLASS -X

Time: 3hrs.

Marks: 60

Painting Composition

Painting from memory

Simple Composition in water/poster/pastel colours on given subjects, based on sketching from nature and day to day life.

Project work

Compositional arrangement of forms from life and nature in waster/poster/pastel colours.

Marking Scheme

(a)	Compositional arrangement with emphasis on the subject matter	(40)
(b)	Treatment of Media (colours)	(10)
(c)	Originality and overall impression	(10)

EXAMINATION STRUCTURE FOR SUMMATIVE ASSESSMENT: SECOND TERM (OCTOBER 2012-MARCH 2013) MARCH 2013 CLASS :X

Time: 3hrs.

Marks: 60

Project Work

(Since	no theory paper, 30% weight age will be taken for final.)	=30+10+10=50 marks
	Total	60 marks
(c)	Originality and overall impression	10 marks
(b)	Treatment of Media (colours)	10 marks
(a)	Compositional arrangement	40 marks

SYLLABUS FOR SUMMATIVE ASSESSMENT SECOND TERM (OCTOBER 2012-MARCH 2013) MARCH 2013 CLASS -X

Time: 3hrs.

Marks: 60

Painting Composition

Painting from memory

Simple Composition in water/poster/pastel colours on given subjects, based on sketching from nature and life.

Project work

Compositional arrangement of forms from life and nature in waster/poster/pastel colours.

Marking Scheme

(a)	Compositional arrangement with emphasis on the subject matter	(40)
(b)	Treatment of Media (colours)	(10)
(c)	Originality and overall impression	(10)

Guidelines for Summative and Formative Assessment in Painting (Code No. 049) for Class IX & X April to March

Time: 3hrs.

Marks: 60

(a) For Summative Assessment:

Painting composition

Study of forms from life and nature such as human figures, birds, animals, rivers, mountains and scenes of day-today common life in colours with lights and shade.

(b) For Formative Assessment:

1. Project Work

Compositional arrangement of forms from life and nature covering day-today life in colours (water/pastel/poster)

- a) Compositional arrangement with emphasis on the subject matter.
- b) Treatment of Media (colours)
- c) Originality and overall impression
 - 2. Home Work
 - 3. Class Work

(C) COMMERCE

Note: Any one of the following three areas can be offered:

- I. Elements of Business
 - Or
- II. Elements of Book Keeping and Accountancy
- III. Typewriting-English or Hindi

(I) ELEMENTS OF BUSINESS (CODE NO. 154)

Objective: The objective of this paper is to provide elementary knowledge of the different aspects of business.

- 1. As per CCE guidelines the syllabus for Elements of Business for classes IX & X has been divided term wise.
- 2. The units specified for each term shall be assessed through both Formative and Summative assessments.
- 3. In each term, there will be two formative assessments with each carrying a 10% weightage.
- 4. The summative assessment in the first term will carry 30% weightage and the summative assessment in the second term will carry 30% weightage.
- 5. Formative assessments during the Academic Session may take the form of Class Tests, Assignment and Projects.

CLASS IX

Tern	n I	Marks	Periods
I.	Introductory: Meaning, functions and scope of business	10	12
II.	Types of Business Organizations: Sole proprietorship, Partnership firm and Joint Stock Company	30	30
III.	Channels of distribution : Types and functions of wholesaler and retailer	40	44
IV.	Insurance: General Principles of Insurance, Elementary Exposure.	10	12
	Total Marks	90	98

Term	П	Marks	Periods
V.	Course of Business Transactions: Buying and selling of goods, methods of approaching customers, enquiries and quotations, price list, tenders, estimates and firm offers. General terms of sale, quality, price, packing, delivery, transfer of ownership and payments; preparing of invoice, Debit note and Credit note	25	54
VI.	Mercantile Agents: Kinds of agents and their functions, Commission agents, Factor and Broker, Del Credere agents, Bought note and Sold note, preparing of Account Sales.	25	44
VII.	Warehousing and storekeeping: Meaning, purpose, functions and kinds	20	42
VIII.	Transportation of goods: rail, road, sea and air transport, comparative merits.	20	32
	Total	90	172

CLASS X

Term	ı I	Marks	Periods
I.	Office Routine: Different departments of Business establishment, handling inward and outward mail, filing and indexing methods, copying and duplicating methods.	35	50
II.	Business Correspondence: Essential forms of a good business letter, writing of simple business letters of enquiry,		
	quotations, order, reference, advice and complaints	35	50
III.	Functions of Stock Exchange	20	20
	Total Marks	90	120

Term	П	Marks	Periods
III.	Sources of Raising Funds	30	50
	- Long term and Short term		
	- Functions of Stock-Exchange		
IV	Banks : Functions of a Bank, Kinds of account and their operation; bank drafts, ATM, Debit card and Credit card, Post Office, Saving Bank.	30	50
V.	Negotiable Instruments-Bills of Exchange, Promissory Note Hundies, Cheques-nature, parties, crossing, negotiation, endorsement, dishonouring	30	50
	Total Marks	90	150

OR

(II) ELEMENTS OF BOOK-KEEPING AND ACCOUNTANCY (CODE NO. 254) CLASS IX

One paper

3 hours

100 Marks / 270 Periods

Objective: The main objective of this paper is to enable the student to understand the fundamental principles and to develop skills of preparing and maintaining simple accounts books, and records from given details.

Term	I	Marks	Periods
I.	Introduction : Need for Book-Keeping, Ojectivies and advantages of Book-keeping.	20	38
II.	Basic concepts : Dual aspect of transactions and the accounting equation, Effect of transaction on Accounting equations, Business Entity concept.	20	38
III.	Nature of Accounts and Rules for debit and credit: Classification of accounts, Rules for debit and credit, Preparation vouchers and supporting documents	20	38
IV.	Journal : Need for journal; Journal entries; Subsidiary books, Journal proper.	30	38
	Total Marks	90	152

Te	rm II	Marks	Periods
V.	Ledger : Definition and importance; relation between journal and ledger. Meaning of posting, guiding rule for posting transactions, balancing of accounts	30	38

VI.	Recording and posting of cash transactions: Necessity of cash		
	book-types of cash books, cash column, cash and bank column. Petty		
	cash book and imprest system.	30	40
VII.	Trial balance: Purpose, methods and limitations	30	40
	Total Marks	90	118

CLASS X

One paper 3 hours 100 Marks 270 Periods

Term	Term I		Periods
I.	Final Accounts: Preparation of Trading and Profit and Loss Account and Balance Sheet of a sole trader with simple adjustments	45	54
II.	Bank Reconciliation Statement: Utility and preparation	45	54
	Total Marks	90	108

Term II		Marks	Periods
III.	Bills of Exchange : Nature and use of bills of exchange and promissory notes; Recording transactions pertaining to drawing, discounting, retiring, dischonouring and renewing of		
	bills of exchange	35	54
IV.	Errors and their Rectification: Types of errors and entries for their rectification	35	54
V.	Depreciation : Objects and methods-Straight line and Diminishing balance methods	20	54
	Total Marks	90	162

(III) TYPEWRITING-(ENGLISH OR HINDI) (CODE NO. 354)

Due to speedy industrialisation and rapid means of communication, the use of labour saving devices is on the increase. Typewriting is one of the most commonly used labour saving devices even in remote towns. Its relevance is more pronounced in developing countries, where other sophisticated labour saving devices are not available. CBSE has decided to include the subject "Typewriting-English or Hindi" as an additional (optional) at the Secondary level. This step has made the Scheme of Studies job oriented and need based.

Objectives

- To help the learner understand the mechanism of the typewriter.
- To enable the learner understand methods of typewriting
- To help the learner know the symbols used in proof-correction.

- To enable the learner acquire the skills of proper display of matter like margin setting, centering and tabulation.
- To help the learner acquire skills of typing and cutting stencils with speed and accuracy.
- 1. As per CCE guidelines the syllabus for Typewriting English/Hindi for classes IX & X has been divided termwise.
- 2. The units specified for each term shall be assessed through both Formative and Summative assessments.
- 3. In each term, there will be two formative assessments with each carrying a 10% weightage.
- 4. The summative assessment in the first term will carry 20% weightage and the summative assessment in the second term will carry 40% weightage.
- 5. In both Summative Assessments I and II, there will be one Theory Paper of 20 Marks of 2 hours duration and one Practical Paper of 60 Marks of 1 hour duration.
- 6. The Formative assessments 1&2 for the first Term and Formative assessments 3 and 4 for the second term will include Assessments, observation, Viva/Oral Test and Practical.

CLASSIX

Term I	Marks
Knowledge of Key Board	10
Methods and Principles of Typewriting	10
Total Marks	20

Term II	Marks
Touch system of Typewriting	5
Knowledge about mechanisation of the Typewriter-Its different parts	10
Maintenance of Typewriter	5
Total Marks	20

CLASS IX

Term I			Marks
Theory Examination : One theory	paper of 20 Marks of 2 l	nours duration	
Practical Examination :			
Key Board operation : Words	20 marks	1 question	20
Key Board operation : Sentences	40 marks	1 question	40
Total marks			60

Term II			Marks
Practical Examination			
Accuracy Test - One passage of 100 wor	ds	1 question	20
Speed Test - A passage of 200 words	10 wpm	1 question	40
Total			60

CLASS X

Teri	m I	Marks
-	Functions of important parts of Typewriter	20
-	Elementary knowledge about display of letters and tabulation-margin setting, centering, headings, subheadings	20
	Total Marks	40

Term II	
- Knowledge of cutting stencils and use of correcting fluid	15
- Simple proof correction symbols	15
- Standard abbreviations	15
- Speed development exercises.	15
Total Marks	60

Term I	Marks
Theory Examination: one theory paper of 2 hour duration.	
Practical Examination	
Accuracy Test: (A passage of approx. 200 words to be typed in 20 min.)	20
Simple letter of approx. 150 words to be typed in 40 min.	40
Total Marks	60

Ter	m II		Marks
On	One Theory Paper of 2 hours duration		20
Pra	actical examination		
1.	Stencil cutting	1 question	10
2.	Proof correction signs	1 question	10
3.	Standard abbreviations	1 question	10
4.	Speed passage	1 question	30
	Total Marks		80

(D) HOME SCIENCE (CODE NO. 064)

General Instructions

- 1. The units specified for each term shall be assessed through both Formative and Summative Assessments
- 2. In each term, there will be two Formative Assessments, each carrying 10% weightage.
- 3. The Summative Assessment in the I term will carry 30% weightage and the Summative Assessment in the II term will carry 30% weightage. (equal distribution)
- 4. Hands-on practical skills and projects may necessarily be assessed through formative assessments. (10 marks are alloted in each term for practicals included in 90 marks to total.

COURSE STRUCTURE CLASS IX

1TERM 3 Hours 90 Marks

UNITS		MARKS
I	Concept and Scope of Home Science	06
II	Family -A Unit of Society	18
III	Food and its Relation to Health	18
IV	Methods of Cooking	20
V	Functions of Home	18
	Practicals	10
	Grand Total	90

Unit I Concept and Scope of Home Science

6 marks

i) Concept and Scope of Home Science

Unit II Family -A Unit of Society

18 marks

- i) Types of family-nuclear and joint (advantages and disadvantages)
- ii) Size of family -small and large families (advantages and disadvantages)
- iii) Reasons for change in family types
- iv) Stages of family -beginning, expanding and contracting

Unit III Food and its Relation to Health

18 marks

- i) Definition of food, health, nutrition, nutrients and balanced food
- ii) Functions of food-
- a) Physiological-body building, energy giving, protective and regulating
- b) Social

- c) Psychological
- iii) Inter relationship between food and health

Unit IV Methods of cooking

20 marks

Boiling, steaming, pressure cooking, frying, roasting and baking- brief description of each and suitability for foods.

Unit V Functions of Home

18 marks

- i) Protective function
- ii) Social function

[Characteristics of functional house-security, lighting, ventilation, ventilation, sanitation, disposal of wastes (water, garbage, human excreta)]

PRACTICALS 10 marks

1. Observe your own family for type and size. Record the activities of all family members on any one day.

- 2. Prepare snacks /dishes using different methods of cooking. Evaluate and record taste, texture and colour of food.
- 3. Study your own house for light, ventilation, disposal of waste and surroundings. Record your observations.
- 4. File work.

II TERM 3 Hours 90 Marks

UNITS	MARKS
VI Safety in the House	30
VII Fabrics Available in the Market	30
VIII Selection of Clothes	20
Practicals	10
Grand Total	90

Unit VI Safety in the House

30 marks

- Preservation of accidents at home-cuts, falls, buns, electric shock, poisoning, safe use of fuels
- ii) Management of emergencies-first aid for cuts, fractures, burns, electric shock, poisoning and bites (snake, dog)

Unit VII Fabrics Available in the Market

30 marks

i) Definition of fibre and yarn.

- ii) Classification of fibre on the basis of origin and length.
- iii) Characteristics of fibres-length, strength, absorbency, heat conductivity, elasticity, effect of heat, moth and mildew, acids and alkalis.
- iv) Yarn making(drawing and twisting; spinning)
- v) Construction of fabric-weaving, knitting, fetting.

Unit VIII Selection of Clothes

20 marks

Factors effecting selection of clothes

- i) fabric related factors(characteristics of fibres, construction)
- ii) person related factors(age, occupation, occasion, fashion, figure, comfort)
- iii) other factors-climate and cost

PRACTICALS 10 marks

- Study your house for measures of safety against accidents and give suggestions for improvement
- 2. Practice giving first aid for cuts ,burns, ,bites., electric shock, fractures,
- 3. Practice dressings for wounds on hand, elbow, finger, wrists and ankle,
- 4. Collect samples of fabrics available in the market and present a comparative picture on the basis of cost (optional), durability, appearance and suitability.
- 5. Identification of fabric physical appearance and burning tests...

COURSE STRUCTURE CLASS X

1TERM 3 Hours 90 Marks

UNITS	MARKS
I Principles of Growth and Development of Child	18
II Play	17
III. Nutrients	23
IV Meal Planning:	12
V Food Hygiene & Methods of Storage of Food	10
Practicals	10
Total	90

Unit 1: Principles of Growth and Development of Child:

18 marks

Growth and development of children between birth to 3 years. Important milestones in physical, motor, social ,emotional and language development of children ;physical ,social and emotional needs of children.

Unit II: Play:

Meaning ,need and types of play in children between birth and 3 years; characteristics of playactive, passive, natural, serious and exploratory, Play materials for children-Characteristics of play material.

Unit III: Nutrients: 23 marks

Functions, sources and deficiency of Carbohydrates, Proteins, Fats Minerals-Iron, Calcium and Iodine and Vitamins - Vitamin A,B1,B2, Vitamin C and Vitamin D.Loss of nutrients during cooking, conservation and enhancement of nutrients.

Unit IV Meal Planning:

12 marks

Concept ,need and factors affecting meal planning -age, sex, climate, occupation, physical needs, number of family members, economic status of family, availability of food, family traditions, likes and dislike and occasion; Food Groups (Basic :5 suggested by ICMR); Use of food groups in planning balanced diet ,food allowances suggested by ICMR.

Unit V Food hygiene and method of storage of food.

10 marks

Rules of hygienic handling of food, Method of storage of perishable, semi-perishable and non perishable foods.

PRACTICALS 10 marks

- 1. Observe and record physical and motor characteristics of a child at any given stage between 0-3 years of age.
- 2. Observe play activities of children between 1-3 years of age .Record their interests and characteristics.
- 3. Make a suitable play object for a child between 0-3 years.
- 4. Prepare dishes using methods for enhancement of nutrients.

II TERM 3 Hours 90 Marks

UNITS	MARKS
VI Resources Available to Family:	11
VII Money Management	10
VIII Consumer Education	15
IX Care of Clothes	31
X Quality Check of Apparel	13
Practicals	10
Total	90

Unit VI: Resources available to family:

11 marks

Types of resources- Human (energy, time, knowledge and skill) Non-Human (money, material goods and community resources) general characteristics of resources, wise use of resources personal and shared.

Unit VII: Money Management:

10 marks

Family income and expenditure and importance of saving and investment.

Unit VIII: Consumer Education:

15 marks

Consumer rights and responsibilities, consumer problems, malpractices of traders-price variation, poor quality, adulteration, faulty weights and measures, non-availability of goods, misleading information, lack of standardized products, misleading advertisements, aids to help consumers -standardization marks, labels, packages, advertisements, pamphlets and leaflets.

Unit IX Care of Clothes:

31 marks

Cleaning and finishing agents used in everyday care of clothes in the homes: stain removal (precautions and methods) laundering and storage of cotton, silk, wool and synthetics.

Unit X Quality check of apparel:

13 marks

Workmanship of ready made, tailor made garment, reading of labels on clothes.

PRACTICAL 10 marks

- 1. Prepare useful household items from recycled waste materials.
- 2. List any five malpractices you have observed in the market.
- 3. Practice basic stitches-tacking, running, hemming and back stitch.
- 4. Remove common stains-curry, paint, ball pen ink, lipstick rust, tea and coffee.
- 5. Launder and finish cotton, silk, wool and synthetic articles.
- 6. Evaluate workmanship of a stitched garment.
- 7. Prepare a care label for a ready made garment

ADDITIONAL LANGUAGES

Any one from the following other than the ones offered under the compulsory group:

Hindi, English, Assamese, Bengali, Bhutia, Gujarati, Kannada, Kashmiri, Limboo, Lepcha, Marathi, Malayalam, Manipuri, Oriya, Punjabi, Sindhi, Tamil, Telugu, Urdu, Sanskrit, Arabic, Persian, French, German, Russian, Spanish, Nepali, Portuguese, Tibetan, Mizo, Tangkhul and Bodo.

Note: Syllabi and text books of these languages will be the same as given for the respective languages under the Compulsory Languages Group in Vol. II of this curriculum.

*Please refer to the Scheme of studies for further details.

(E) FOUNDATION OF INFORMATION TECHNOLOGY

(CODE No. 165)

General Instructions

- 1. The units specified for each term shall be assessed through Formative Assessments and Summative Assessments.
- 2. In each term, there will be two Formative Assessments (FA1, FA2 in first term and FA3, FA4 in the second term), each carrying 10% weightage.
- 3. The Summative Assessment in the first term (SA1) and the second term (SA2)will carry 30% weightage.
- 4. Hands-on skills and projects will carry 40% by means of 10% weightage in annual evaluation in every Formative Assessment.
- 5. Assessment of Practical Skills through MCQ will carry 20% weightage in every summative assessment.

COURSE STRUCTURE

CLASS IX

TERM I 3 Hours 90 Marks

Unit	Description	Theory
1	Basics of Information Technology	17
2	Information Processing Tools	45
3	IT Applications	28
	Total	90

TERM-I (THEORY)

Unit I: Basics of Information Technology

Convergence of technologies - Computer, Communication and Content Technologies.

Computer System: Characteristics of a computer, components of a computer system - CPU (CU & ALU), Memory, Storage Devices and I/O Devices

Memory - Primary (RAM & ROM) and Secondary Memory;

Units of Memory - Byte, Kilobyte, Megabyte, Gigabyte, Terabyte

I/O Devices - Keyboard, Mouse, Printer, Joystick, Scanner, Microphone, OCR, MICR, Light Pen, Barcode Reader, Digital Camera, Web Camera Speaker, Plotter;

Storage Devices - Hard Disk, CD ROM, DVD, Blu Ray, Pen/Flash Drive, Memory Stick;

Types of Software: System Software (Operating System), Application Software (General purpose application software - Word Processing, Spreadsheet, Presentation, Database Management; Specific purpose application software - Accounting Management, Reservation System, HR Management, Attendance System, Payroll System, Inventory Control System, Billing System) and Utility Software (Disk/Folder/Files Management, Virus Scanner/Cleaner, Encryption/Decryption Tools),

Unit II: Information Processing Tools

Operating System - Basic concepts of Operating System and its functions and commonly used OS.

Introduction to Windows: Using Mouse and moving icons on the screen, Task Bar, Different types of menu and menu selection, running an application, Setting system date and time; viewing files, folders and directories, creating and renaming of files and folders, Opening and Closing of Windows, Minimise, Restore and Maximise forms of windows, Basic components of a GUI Window: Desktop, Frame, Title Bar, Menu Bar, Status Bar, Scroll Bars (Horizontal and Vertical), Basic operations of left and right buttons of mouse, Creating Shortcut, Basic Tools: Text Editor, Painting Tool, Calculator

Office Tools

Word Processing Tool:

Introduction to a Word Processor. Creating and Saving a document. Editing and Formatting a Document: Text Style (**B**, *I*, U), Font Type, Size, changing color, alignment of text. Formatting paragraphs with line or paragraph spacing. Adding headers and footers, numbering pages, using grammar and spell check utilities, using subscript and superscript, inserting symbols, Print Preview, Printing a document.

Inserting Pictures, Page Setting, Bullets and Numbering, Borders and Shading, Format Painter/Paintbrush, Find and Replace, Inserting Tables: inserting, deleting- rows and columns, merging cells, splitting cells.

Unit III: IT Applications

Students are suggested to work on the following areas using Word Processing.

Domains:

Multi Lingual Documentation:

- Report Writing
- Greeting card
- Poster making
- Letter Writing

TERMI-PRACTICALS

(A) HANDS ON EXPERIENCE

1. Working on Operating System:

To test some of the following basic system operations on file / folder(s):

- Create
- Rename
- Copy / Cut / Paste
- Delete
- Commands related to Text Editor / Drawing Tool

2. Word Processing*

A document is required to be created for testing the following areas:

- Editing and formatting text and paragraph
- Page and paragraph setup
- Inserting symbols and pictures

(B) IT APPLICATION REPORT FILE

Students are supposed to make an IT Application Report File Containing Real life assignments using Word Processing Tool on 4 topics (Report Making, Poster Making, Invitation Cards, Letter/Application writing)

(C) VIVA VOCE

The questions can be asked from any portion of the syllabus covered during Term I of Class IX

TERM II 3 Hours 90 Marks

Unit	Description	Theory
1	Basics of Information Technology	06
2	Information Processing Tools	34
3	IT Applications	39
4	Societal impacts of IT	11
	Total	90

^{*}Printouts of the document(s) should be attached with the answer sheet

TERM-II (THEORY)

Unit I: Basics of Information Technology

Communication Technology

Computer Networking - LAN, MAN, WAN, Internet, Interspace

Wired Networking Technology examples Co-axial Cable, Ethernet Cable, Optical Fiber

Wireless Networking Technology examples Bluetooth, Infrared and WiFi

Content Technology

Data, Information and Multimedia (Picture/Image, Audio, Video, Animation)

Unit II: Information Processing Tools

Office Tools

Presentation Tool:

Introduction to Presentation Graphics, Understanding the concept of Slide Shows, Basic elements of a slide, Different types of Slide Layouts, Creating and saving a Presentation, Different views of a slide: Normal view, Slide Sorter view and Slide Show, Editing and Formatting a slide: Adding Titles, Subtitles, Text, Background, Watermark; Headers and Footers, Numbering Slides; Printing Slides Handouts

Inserting pictures from files, Animating pictures and Text with Sound Effects, Timing Text box, Pictures and Slides, Rehearse Timings, Ungrouping and Grouping Objects (like text, picture).

Spreadsheet Tool:

Introduction to Spreadsheets, Concept of Worksheets and Workbooks, Creating and Saving a worksheet. Working with a spreadsheet: entering numbers, text, date/time, series using AutoFill, Editing and formatting a worksheet including changing colour, size, font, alignment of text, Inserting or Deleting cells, rows and columns, Formula-Entering a formula in a cell, using operators(+,-,*,/) in formulae, Relative referencing, Absolute referencing and mixed referencing, Printing a worksheet.

Use simple Statistical functions: SUM(), AVERAGE(), MAX(), MIN(), IF()(without compound statements); Inserting tables in worksheet, Embedding Charts of various types: Line, Pie, Scatter, Bar and Area in a worksheet.

Word Processing Tool:

Using auto-format, Mail Merge, track changes

Unit III: IT Applications

Students are suggested to work on the following areas using Word Processing, Presentation and Spreadsheet Tools.

Domains:

Documentation:

Mail-Merge Formal/Informal letter

Presentation:

- School Presentation
- Environment (Save Energy) and Pollution (Global Warming)
- Product Advertisement
- Science & Social Science topic from the course
- Trends in Wireless Computing

Analysis Reporting:

- School/Class Result with student-wise and subject-wise marks
- Cricket Score Record
- Weather Forecasting Report

Unit IV: Societal Impacts of IT

Benefits of ICT in Education, Healthcare, Governance, Business, Design and Manufacturing Plagiarism, Privacy, Security and Integrity of Information; Intellectual Property Rights, Careers in IT

TERMII-PRACTICALS

(A) HANDS ON EXPERIENCE

1. Presentation

A presentation is required to be created with 4 slides for testing the following areas:

- Editing and formatting slides
- Inserting pictures and sounds
- Animating pictures and text with sound effects
- 2. Spreadsheet*

A spreadsheet is required to be created for testing the following areas:

- Formatting cells and data
- Functions & formulae (Relative, absolute and Mixed reference)
- Charts

^{*}Printouts of the Handouts/Spreadsheet(s) should be attached with the answer sheet

(B) IT APPLICATION REPORT FILE

Students are supposed to make an IT Application Report File Containing Real life assignments/presentations using Presentation and Spreadsheet Tools

- 4 presentations
- 4 spreadsheets with charts
- 1 word processing document along with mail merge feature

(C) VIVA VOCE

The questions can be asked from any portion of the syllabus covered during Term II of Class IX

COURSE STRUCTURE

CLASS X

TERM I 3 Hours 90 Marks

Unit	Description	Theory
1	Basics of Information Technology	28
2	Information Processing Tools	34
3	IT Applications	28
	Grand Total	90

TERM-I (THEORY)

Unit I: Basics of Information Technology

Internet: World Wide Web, Web servers, Web sites, Web Pages, Web Browsers, Blogs, Newsgroups, HTML, Web address, Email address, URL, HTTP;

Services available on Internet: Information Retrieval, Locating sites using search engines and finding people on the net, FTP, Downloading and Uploading files from or two remote site;

Web Services: Chat, email, Video Conferencing, e-Learning, e-Banking, e-Shopping, e-Reservation, e-Groups, Social Networking

Unit II: Information Processing Tools

Office Tools

Database Management Tool:

Basic Concepts and need for a database, Creating a database, Data Types: Text, Number, data, Time, Setting the Primary Key, Entering data into a database, Inserting and deleting Fields, Inserting and deleting Records, Field Size, Default Value, Creating Query using design view only single Tab.

Information Representation Methods

Hyper Text Markup Language

Introduction to Web Page Designing using HTML, Creating and saving an HTML document, accessing a web page using a web browser (Internet Explorer, Mozilla Firefox, Opera, Apple Safari, Netscape Navigator, Google Chrome);

Elements in HTML: Container and Empty elements, Designing web pages using the following elements:

HTML, HEAD, TITLE, BODY (Attributes: BACKGROUND, BGCOLOR, TEXT, LINK, ALINK, VLINK, LEFTMARGIN, TOPMARGIN), FONT(Attributes: COLOR, SIZE, FACE),

BASEFONT(Attributes: COLOR, SIZE, FACE), CENTER, BR (Break), HR(Horizontal Rule, Attributes: SIZE, WIDTH, ALIGN, NOSHADE, COLOR), COMMENT, ! for comments, H1..H6 (Heading), P (Paragraph), B (Bold), I (Italics), U (Underline), UL & OL (Unordered List & Ordered List Attributes: TYPE, START), LI (List Item),

Unit III: IT Applications

Students are suggested to work on the following areas using Database Management Tool on topics implementing the tools covered in the course.

Domains:

Business Computing

- Personal Data Record File
- School/Class Result Record
- Employee Payroll
- Stock Inventory
- Vehicle Parking Record File

Webpage Design

- My Home Page
- My School
- My Family

TERMI-PRACTICALS

(A) HANDS ON EXPERIENCE

1. Business Computing Problem:*

A business-computing problem is required to be solved using Database Management Tool (Open Office) for testing the following aspects of database.

Creating and entering data into a database

- Setting the primary key
- Inserting meaningful data and organising
- Creating Query with the same design view of the table.

2. Web Page Designing *

A Web Page designing for testing in the following:

- Adding a title to webpage
- Formatting Text
- Adding Ordered/Unordered Lists

Writing Text in Paragraphs

The students are supposed to know the tools and style for designing domain specific web pages from real life applications and the topics mentioned in the syllabus.

* Printouts of the Table Content / Web Pages should be attached with the answer sheet

(B) IT Application Report File

Students are supposed to make an IT Application Report File Containing Real life assignments using a Database Management Tool and HTML on topics from the domain:

Must have print outs of the following:

- 4 Database Solutions from Business Computing
- 4 HTML source code along with browser view

(C) VIVA VOCE

The questions can be asked from any portion of the syllabus covered during Term I.

TERM II 3 Hours 90 Marks

Unit	Description	Theory
2	Information Processing Tools	34
3	IT Applications	39
4	Societal impacts of IT	17
	Total	90

TERM-II (THEORY)

Unit II: Information Processing Tools

Information Representation Methods

Hyper Text Markup Language

Insertion of images using the element IMG (Attributes: SRC, WIDTH, HEIGHT, ALT, ALIGN), Super Script SUP, Subscript SUB, Creating Table TABLE (BACKGROUND, BGCOLOR, WIDTH, CELLSPACING, CELLPADDING, BORDER), TR, TD, ROWSPAN, COLSPAN

Internal and External Linking between Web Pages: Significance of linking, A - Anchor Element (Attributes: NAME, HREF, TITLE, ALT MAILTO)

XML

Introduction to XML, Difference between XML and HTML with respect to the following:

Data separation, data sharing, document structure, tags, nesting of elements, attributes, values.

XML Elements - Defining own tags in XML, root elements, child elements and their attributes;

Comments in XML, White space and new line in XML, well formed XML documents, validating XML documents, XML Parser, Viewing XML documents in a web browser.

Unit III: IT Applications

Students are suggested to work on the following areas using HTML on topics implementing the elements covered in the course.

Domains:

Website Designing

- Personal Blog with Name, Photo, Areas of Interest, School, State, Country
- School Website Infrastructure, Facilities, Uniform, Motto, School Pictures, Extra-Curricular Activities, Subject and Language Options
- Travel and Tourism
- Statistics on Indian State wise Area, Population, Literacy (Enrolment in Primary, Middle, Secondary, Senior Secondary), Gender Ratio,
- Environment (Save Energy) and Pollution (Global Warming)

Unit IV: Societal Impacts of IT

Virus, Worms, Trojans and Anti-Virus Software, Spyware, Malware, Spams, Data Backup and recovery tools and methods, Online Backups, Hacker and Cracker with regard to Computer Data and Applications, Social Networking

Information security provisions in e-commerce

Benefits of ICT in Education, Healthcare, Governance, Virtual, School, emergence of Knowledge economy,

Impact of ICT on Society: Knowledge based society, Infomania, Digital Unity and Digital Divide.

TERM II - PRACTICALS

(A) HANDS ON EXPERIENCE

1. Web Page Designing *

Web Page designing for testing in the following:

- Adding a title to webpage
- Formatting Text
- Inserting Image
- Adding Ordered/Unordered Lists

- Writing Text in Paragraphs
- Adding content in Tabular Form
- Adding Internal / External links.

Adding Internal/External links.

The students are supposed to know the tools and style for designing domain specific web pages from real life applications and the topics mentioned in the syllabus.

2. XML Assignment *

Students to be asked to create an XML document on the lines of XML concepts covered in theory syllabus.

* Printouts of the document(s) should be attached with the answer sheet

(B) IT Application Report File

Students are supposed to make a IT Application Report File Containing Real life assignments on HTML and XML on Domains mentioned in UNIT III

- 4 HTML source code along with browser view
- 2 XML Documents Source Code and View.

(C) VIVA VOCE

The questions can be asked from any portion of the syllabus covered during Term II.

7. SUBJECTS OF INTERNAL ASSESSMENT

Evaluation of Work Experience/Pre-vocational education, Art Education and Physical & Health Education will be done by the schools. CBSE has developed guidelines for internal assessment in these subjects which the schools are expected to keep in view while organizing teaching and evaluation of these subjects. Following publications of the Boards are recommended for their use and reference which give outlines of syllabi and hints for evaluation:

- (i) Work Experience in Schools: Guidelines & Syllabus-Revised edition 1991
- (ii) Art Education in Schools.
- (iii) Physical & Health Education in Schools.
- (iv) Guidelines for School based evaluation.

Recommended Book:

"Health" Published by Frank Brothers & Company Publishers Ltd., Darya Ganj, New Delhi

8. PRE-VOCATIONAL EDUCATION

- 1. In pursuance of the provisions in the National Policy of Education 1986 and recommendations of various committees, the CBSE has made provision of Pre-Vocational Education in its scheme of studies with effect from the acdemic session 1995-96 of class IX. The objectives of Pre-Vocational Education are:
 - To impart training in simple marketable skills to students in classes IX & X.
 - To develop vocational interests and aptitudes in enhancing productivity and to allow for self exploration of vocational preferences.
 - To facilitate the students in making choice of vocational courses at the higher secondary level.
 - To prepare students for participation in work-experience as a desired dimension of academic education and;
 - To inculcate healthy values related to work culture.
- 2. The main features of the scheme of Pre-Vocational Education are as follows:
 - i. Pre-Vocational Education may be offered in lieu of Work Experience.
 - ii. Minimum six periods per week will be allotted for Pre-Vocational Education.
 - iii. Pre-Vocational Education will be introduced only in the schools where vocational courses at +2 State are being offered and the regular infrastructure facilities are available for the chosen Pre-Vocational Course.
 - iv. After completion of Pre-Vocational at lower secondary stage the pass outs should attain marketable skills in the course concerned.
 - v. Pre-Vocational Education is being offered only in selected schools on an experimental basis. Hence prior approval from the Board is essential before starting a Pre-Vocational Course.
 - vi. The scheme of assessment is similar to that of Work Experience. The evaluation in classes IX and X will be done by the schools. However the grades awarded by the schools in class X will be reflected in the Board's Certificates with the title of the course concerned.

2. The NCT of Delhi and Chandigarh Administration have expressed their willingness to introduce the following Pre-Vocational Trades in some of their selected schools from the academic session 1995-96.

Trade	Code No.
- Basic Office Procedures	507
- Basic Computer Practices	508
- Basic Accountancy Procedures	509
- Fruit & Vegetable Preservation	510
- Basic Bakery	511
- Basic Confectionery	512
- Basic Electronics	513
- Airconditioning & Refrigeration	514
- Repair of Electrical Domestic Appliances	515
- Textile Printing Technology	516
- Textile Silk Screen Printing Technology	517
- Cutting & Tailoring	518
- Skin Care & Beauty Culture	519
- Automobile	520
- Food Preparation & Services	521

These courses being experimental in nature have been started only in selected schools run by Directorates of Education, Delhi and Chandigarh Administration. Any school administered by these Directorates desirous of starting any of these courses should seek permission from their concerned Directorates and possess necessary infrastructure as recommended for each Pre-Vocational Course.

9. WORK EDUCATION

RATIONALE

In the new curriculum framework (2005) work experience has been termed as work education and thus makes it an integral component of education. As such it would provide both knowledge and skills through well-structured and graded programmes, which would help them on their entry into the world of work. Work education is a distinct curricular area for providing children with opportunities for participation of social and economic activities inside and outside the classroom, which would enable them to understand scientific principles and procedures involved in different tyeps of work. The productive manual work situations were to be drawn from the area of health and hygiene, food, shelter, clothing, recreation and community service. The competencies to be developed in this field should include knowldege, understanding, practical skills and values through need based life activities. Pre-vocational courses should get a prominent place at this stage.

Work edcucation aims at restoring dignity and respect to all types of manual work, promoting self-reliance in meeting one's daily needs and those of one's family and community, increasing productivity through the development of proper work skills and values, and promoting commitment to the welfare of the society through suitable programme of social work or community service.

Objectives

The major objectives of work education at the Secondary stages are:

- To help the pupils to develop essential knowledge and understanding in terms of:
 - identifying needs of the self, family and community in respect of food, health and hygiene, clothing, shelter, recreation and social service.
 - acquainting themselves with productive activities in the community;
 - understanding facts and scientific principles involved in various forms of work;
 - knowing the sources of raw materials and understand the use of tools and equipment in the production of goods and services; understanding the utility of productive work and services to the community;
 - understanding the needs of a technologically advancing society in terms of productive processes and skills;
 - understanding the processes of planning and organization of productive work;
 - conceptualizing their role in productive situations;
 - developing abilities for self-evaluation of performance and for entrepreneurship.
- To help the pupils to develop skills:
 - for the selection, procurement, arrangement and use of tools and materials for different forms of productive work;
 - to observe, manipulate and participate in work practice;
 - for the application of problem-solving methods in productive work and social service situtions:

- for greater productive efficiency.
- to enhance their working competence sufficiently so as to enable them to earn while they learn;
- to use their creative faculties for devising innovative methods and materials.
- To help the pupils to develop proper attitude and values in terms of:
 - respect for manual work and regard for manual workers;
 - socially desirable values such as self-reliance, helpfulness, cooperativeness, teamwork, perseverance, tolerance, etc;
 - proper work ethics such as regularity, punctuality, honesty, dedication, discipline, etc;
 - self-esteem through achievement in productive work and services;
 - a deeper concern for the environment and a sense of belonging, responsibility and commitment for the society;
 - strive for excellence.

Course Content

The content of work education comprises two parts i.e. 'Essential Activities' for the satisfaction of day-to day needs of the pupils, their families and communities and an Elective Programme of productive work and services, which would result in some remuneration in cash or kind. The component of productive work practice through 'Elective Activities' is most important at this stage and is, therefore, to be assigned a weightage of 70 percent of the school time-table. However, the actual selection of activities/projects/prevocational courses by school would depend upon the availability of natural, physical and human resources in the locality, the socio-economic background of the community and the needs and interests of the pupils.

Essential Activities

List of activities for the Secondary School stage is given below:

- Use of bus, railway, air time-table etc.
- Milking of dairy animals and managing allied activities.
- Help in preparation and distribution of mid-day meal/snacks in composite schools.
- Preparation of toys and other play materials for self and primary classes.
- Helping school authorities in organizing exhibitions, picnics, tours and excursions, school functions etc., and then presenting report on that.
- First aid activities like counting of pulse, taking of temperature and bandaging of wounds after cleaning them.
- Helping traffic police in the regulation of traffic.
- Plantation of shady/fuel/ornamental/avenue trees.
- Preparation of family budget and maintenance of daily household accounts.
- Acquaintance with common fertilizers and pesticides and their application with

- apppropriate equipment.
- To be able to make efforts to know and procure transport facilities from one point to another in cooperation with Panchayat.
- Acquaintance with common pests and plant diseases and use of simple chemical and plant protection equipment.
- Handling farm animals for feeding, washing or general examination.
- Studying the nutrition and health status of people in a village/city/slum/tribal area.
- Helping in community health programmes for enhancing the nutrition, health and environmental status of the community through door-to-door contact programmes.
- Participation in adult literacy programme.
- Helping in child-care in creches.
- Volunteer work in hospitals and fairs, during natural disasters and accident etc.

Elective Activities

Work practice at this stage is to take the form of projects with sequential activities in respect of vocations in the production or service sectors. Intensive projects/prevocational courses in diverse need and occupational areas, to be pursued over a span of time ranging from a few months to the entire two-years duration of the Secondary stage, are clearly the answer for this requirement. Such projects/prevocational courses are intended to lead to intensive skill formation and proficiency in work which would be conducive to increased productivity and capacity on the part of pupils to engage in work which enables them to earn while they learn. This emphasis on intensive skill formation is meant to provide a prevocational base to the work education programme at this stage and also to serve as ground preparation for the world for those pupils who terminate their studies after Class X. For those who continue their education at the Senior School Stage, these prevocational courses will serve as preparation for vocational courses at the +2 stage. A tentative list of such projects/ prevocational courses is given below.

- Raising of flowers, vegetables, plant and their seedlings in nurseries.
- Repair and maintenance of equipment for plant protection.
- Prefabrication of irrigation channels.
- Development of plants by vegetative propagation-budding, grafting, cutting, layering etc.
- Raising poultry birds (1) for eggs, (2) for table purposes.
- Making bakery and confectionery products.
- Food preservation-making of jam, jelly, tomato ketchup, pickles.

Projects relating to non-conventional sources of energy-sun, wind, tides, biogas, etc.

- Bee-keeping, bottling and marketing of honey.
- Silk worm rearing for sale or yarn-making.
- Mushroom cultivation for consumption, preservation or sale.

- Cookery skills.
- Fish rearing in small ponds.
- Post-harvest technology and safe storage of food grains.
- Use of bacterial fertilizers.
- Preparation of milk products.
- Plant protection against pest and diseaes.
- Soil testing and reclamation measures.
- Preparation of stationery items such as files, file boards, registers, writing pads, stamping ink, etc.
- Tieing and dyeing and screen printing as commercial ventures.
- Garment making.
- Repair and maintenance of domestic electrical gadgets.
- Peeparing electric extension boards for use in home/school or for sale.
- Photography-commerical.
- Plumbing.
- Preparing paper out of waste paper.
- Preparation of decoration pieces of a more sophisticated nature out of plaster of paris.
- Mat and carpet weaving.
- Doll making.
- Hand embroidery.
- Typewriting with adequate proficiency.
- Stenography.
- Running a cooperative store.
- Running a students bank.
- Running a book bank.
- Caning, carpentry and handling the job of a mason.
- Cycle, scooter repairing.
- Computer operation & maintenance (surfing, accessing internet, e-mail)
- Photocopying.
- Screen-printing.
- PCO (fax).
- Maintenance of farm equipments and machines.
- NCC, NSS, Scouting and Guiding.

Out of the list of Elective Activities suggested above, each pupil is to select one or two

activities/projects from different areas of human needs such as food, health and hygience, clothing, shelter, recreation and community service. The number of elective courses to be selected would depend upon the total number of periods required for their performance which schould not exceed 120.

Syllabus Outlines of Some Activities.

In order to enable the translation of the above activities and projects into concrete action and to ensure proper utilization of the allotted time as also optimum attainment of the intended objectives, some of the Essential and Elective Activities have been specified further. For Essential Activities, the number of periods needed for their performance, the class for which they are suitable and tools and materials required, are indicated. In case of Elective Activities, class wise prevocational courses are presented with details content/ major activities, learning outcomes/specific activities, teaching/learning methods, tools and materials, time required for performance and linkage with other curricular areas. Specific activities for the remaining activities/projects/prevocational courses can be worked out in similar manner. Syllabus outlines of some activities are given below.

Essential Activities

Activity 1: Studying the nutrition and health status of people in a village/city slum/tribal area.

Classes IX or X Period 30

The nutrition and health status of the people reflect and present status and future prospects of a country. Enhancement of the nutrition and health status of the people should, therefore, be the first priority of the national planning for development. Study of the factors responsible for the present status of nutrition and health will lead to acquisition of facts on the basis of which proper planning for the enhancement of their status can be made.

Specific Activities

- Adoption of a village/city slum/tribal area.
- Preliminary identification of nutritional and health problems of the community.
- Preparation of questionnaire/interview schedule to elicit background and information from family such as:
 - General information: head of the family, type of family
 - Composition of the family
 - Meal pattern of the family
 - Monthly expenditure pattern on food, clothing, housing, education, medicine, fuel, transport, saving, remittance of debt, recreation, other items.
 - Details of monthly food expenditure.
 - Food produced at home.
 - Food given under speical condition
 - Methods of cooking.

- Food items stored in the home
- Food items which are considered "good" and "not-good".
- Commonly occurring health problems:
 - deficiency / disease of children
 - other common ailments of children
 - commonly occurring ailments in the family
- Measures taken to get rid of the ailments
- Environmental sanitation problem:
 - procedure of disposal of wastes (soild or liquid)
 - source of water supply and mode of water storage at home
- Hygienic habits followed
- Health services available
- Conduct of Survey.
- Analysis of data and preparation of reports on main findings in respect of :
 - Socio-economic conditions;
 - environmental sanitation problems;
 - commonly prevalent health problems;
 - malnutrition problems of children, mothers and the community;
 - undesirable nutrition, health and sanitation practices in the community;
 - practicable intervention measures to enhance the nutrition and health status;

Helping in community health programmes and enhancing the nutrition, health and environmental status of the community through door-to-door contact programmes.

Activity 2 : Participating in the community health programme through door-to-door contact programmes.

Classess IX or X Period 30

Malnutrition and infection are the major causes of the precarious status of health in the developing world. Malnutrition is not only due to poverty or non availability of food resulting from social and distributive injustice, but also due to ignorance of nutritional facts and undesirable practices. Malnutrition problems can be resolved to a great extent if judicious selection of food is made possible within economic means and the available foods are better utilized. Infectious diseases are caused mainly by the lingering existence of two fundamental problems of environmental sanitation, mainly unsafe water supply and unhygienic disposal of waste, specially human excreta. The application of modern scientific knowledge to environmental sanitation can lead to 80 percent of the diseases being effectively controlled.

Thus, by developing desirable nutrition, health and environmental sanitation practices in the communities, health problems can be considerably resolved. This can be achieved through environment based education for all age groups of population. A door to door contact programme is the most effective way of environment based education. Without any nutrition, health and sanitation intervention, the status of nutrition, health and sanitation in the community can be enhanced through functional education by door to door contanct.

Specific Activities

- Organizing a conference, inviting the sarpanch of the village, community health worker, personnel from the Primary Health Centre, Public Health Engineer and Block Development Officer and discussing about the community health programmes being implemented in the adopted community and exploring the possibility of their participation and cooperation in the contact programme.
- Correlating the nutrition, health and sanitation problems in the adopted community identified from previous survey (Activity 1) with the community health programmes being implemented and preparing a check-list of specific practices desirable in the community such as:
 - Gives supplementary foods to the child from the age of four months.
 - Gives milk to the child in katori and not in a bottle.
 - Feeds the child several times a day.
 - Feeds the child even when sick.
 - Immunizes the child.
 - Washes vegetables before cutting.
 - Makes use of surplus cooking water.
 - Uses green leafy vegetables regularly.
 - Uses raw vegetables/fruits/sprouted grains regularly.
 - Keeps the home surroundings clean.
 - Uses waste water for growing plants.
 - Throws garbage in a pit
 - Keeps teeth clean.
 - Keeps nails trimmed and clean
 - Keeps hair clean and combed.
 - Keeps clothes clean.
 - Defecates away from pathways, sources of water and houses.
 - Washes after defecation outside and not in pond/tank/stream.
- Distributing families among members of the project team for door-to-door contact and preparing a time schedule for door-to-door contact programmes, explaining the importance of desir-

- able practices for better nutrition, health and sanitation and recording the practices present in the family in the checklist of desirable practices.
- Discussing the problems encountered by the team members after every 3 contacts, analyzing why a particular desirable practice is not achieved, finding out possible solution to reinforce the programme.
- Consolidation the records of desirable practices on the first and last contact programme for the entire community and seeing the impact of the programme on the basis of improvement in practice percentage.
- Assessing individual performance of the project team members on the basis of their integrity and honesty and improvement in practice percentage in the families assigned to them.

Activity 3: First Aid.

First aid is the immediate and temporary care given to the victim of an accident or sudden illness. The main purpose of first aid is to preserve life, assist recovery and prevent aggravation of the condition until the availability of a doctor, or during transport to casualty home or hospital.

Specific Activities

- Preparation and use of First Aid Kit.
- Dressing of wounds and bandaging.
- Management of simple injuries and emergencies :
 - bleeding
 - shock
 - drowning
 - burns
 - snakebites
 - fractures
 - poisoning

Activity 4: Plantation of Shade/Fuel/Ornamental/Avenue trees.

Importance of trees for ecological balance of the environment. Local and exotic trees for various purposes. Factors affecting normal growth of the plants. Specific problems pertaining to certain tree species and their solution. Raising seedlings in the nursery, nursery management. Vegetative propagation of ornamental trees. Planning layout. Planting and after care.

Specific Activities

- Identification of shade/fuel/ornamental/avenue trees.
- Preparation of herbaria of various trees.
- Phenological observations on vegetative growth, emergence of new shoots/leaves, flowering, fruiting, etc.

- Identification of seeds, seed treatment before sowing in the nursery.
- Preparation of nursery beds for sowing the seeds.
- Raising seedlings in the nursery and nursery management.
- Vegetative propagation by cuttings, layerage.
- Layout for planting
- Digging pits for planting.
- Preparation of soil-manure mixture for filling the pits.
- Transfer of seedlings for plantation.
- Planting with the help of planting board or rope.
- Providing tree-guards/fencing for protection (made of iron bars/empty old drums/throny twigs/bricks/ barbed wire/live fence, etc.)
- After care of the plants; watering, weeding mulching, hoeing, protection against disease, pests, animals, adverse weather conditions, etc.

Activity 5 : Acquaintance with common fertilizers and pesticides and their application with appropriate equipment.

Elements of plant nutrition, Common fertilizers nitrogenous, phosphatic. Concept of biofertilizers, micronutrients, Common insecticides, fungicides, weedicides. Calculation of doses. Plant protection equipment; various types of sprayers and dusters. Use and maintenance of PP equipment. Methods of fertilizers application soil and foliar application.

Specific Activities:

- Identification of various fertilizers, fungicides, insecticides, Weedicides, bio-fertilizers.
- Identification of various parts of sprayers and dusters.
- Calibration of PP equipment.
- Calculation of doses of fertilizers, pesticides, etc. for specific purpose.
- Preparation of working solution of PP chemicals.
- Use of PP equipment.
- Fertilizer application through basal dressing, top dressing and foliar spraying.
- Use of bio-fertilizers for legume crops.
- Band placement of fertilizers in horticultural crops.
- General observation of crops/plants/after application of fertilizers/pesticides and their comparison with the untreated ones.

Activity 6 : Acquaintance with Common Pests and Diseases of Plants and Use of Simple Chemicals and Plant Protection Equipment.

Significance of pests and diseases in agriculture. Their control measures. General idea about biological and integrated control measures. Common insecticides, fungicides, weedicides. Common

plant protection equipment, their construction details, simple repairs and maintenance. Precautions while using PP chemicals. Common pests of important field crops, vegetable and fruit crops. Common diseases of important field crops, vegetable and fruit crops.

Specific Activities

- Collection and preservation of insects, their larvae, pupae, eggs.
- Collection and preservation of diseases affected plant parts.
- Identification and description of pests and diseases of crops.
- Identification of plant protection chemicals.
- Estimation of crop's damage due to pests and diseases.
- Cleaning, maintenance and simple repairs of PP equipment.
- Operation of PP equipment.
- Preparation of working solutions of PP chemicals.
- Observation of plant after application of PP chemicals.
- Comparison between the treated and untreated plants.
- Seed treatment with fungicides.

Activity 7: Preparation of Family Budget and Maintenance of Daily Household Accounts.

Specific Activities

- Identifying importance of house hold accounts.
- Learning the procedure of recording transactions.
- Keeping records of expenses, vouchers, receipts, bill, etc.
- Preparing simple receipts and payment account in the register systematically and neatly.
- Comparing past receipts and payments with present receipts and payments.

Specific Activities

- Discriminating between necessities, comforts and luxuries of different families.
- Preparing a list of consumble articles of the family.
- Collecting comparative prices for the required consumable articles.
- Allocating the family income on various heads.
- Preparing family budget.
- Making a comparative study of the budget of families from lower class, lower middle and middle class.

Activity 8 : Use of Bus and Railway Time Table and Other Information Sources.

Specific Activities

- Appreciating the importance of bus, railway and other time-tables.
- Collecting bus time-table from bus stand and railway time-table from railway station.

- Studying various parts of time-tables.
- Learning procedures of consulting bus and railway time-table.

Planning bus and railway journey for different purposes and different destinations and routes.

Activity 9: Helping school authorities in oragnizing

- (a) picnics, tours, excursions, functions.
- (b) exhibitions.

Specific Activities

- Helping school authorities in the organization of picnics, tours, excursions and school functions:
 - Planning the programme;
 - forming groups for different fucntions such as conveyance, food, games and entertainment, collection of funds and maintenance of accounts;
 - making arrangements/preparation of each activity;
 - organizing/performing activities on the day of the picnic, tour/excursion, function;
 - evaluation of the success of the programme/effectiveness of the activity undertaken.
- Helping school authorities in organizing exhibitions:
 - planning the programme;
 - collecting/making exhibits and keeping them safely;
 - collecting suitable tables, boards, etc. for display;
 - cleaning and decorating the exhibition hall or ground;
 - displaying the exhibits on proper spots according to plan;
 - doing reception duty on the day of the exhibition;
 - explaining exhibits to the visitors;
 - collecting the exhibits after the exhibition and restoring them to their owners/the school authorities:
 - putting back the furniture, etc. in its proper place.

Activity 10: Participation in Adult-Literacy Programmes.

Specific Activities

- Survey of the neighbourhood and identification of adult illiterates.
- Making door-to-door visits and persuading them to join literacy classes.
- Grouping the illiterates according to their age, occupation and interests.
- Grouping students on the basis of their known capabilities and interests.
- Selecting literacy materials with the guidance and help of the teacher.
- Making spatial and physical arrangements for conducting the programme.

- Making adequate preparation for teaching, including the selection of teaching aids.
- Teaching adults in groups.
- Getting together in class and reviewing the progress of work and problems, if any
- Correcting the teaching methods and procedures in the light of experience.
- Evaluting the progress of adult literacy and maintaining records.

Materials, Tools and Equipment Required: Charts, maps, register, almirah, etc.

Activity 11: Material for Classroom Use.

Specific Activities

- Identification of the concept/topic/lesson for which teaching aids are to be prepared.
- Identification of the teaching aids to be prepared-flashcards, chart, model, scrapbook, flannel-board, improvised apparatus, etc.
- Making a plan/working drawing of the teaching aid as also a list of tools and materials required.
- Collecting materials needed for making it.
- Preparing the teaching aid under the guidance of the teacher.
- Using the teaching aid on a sample of students to find out its effectiveness and defects.
- Correcting the defects.
- Submitting it to the school authorities for use.

10. ART EDUCATION

RATIONALE

Art education constitutes an important area of curricular activity for the development of the wholesome personality of the learners. Art is a process of fulfilment running through every aspect of life and it goes on in a creative, productive and joyful manner. Art education helps to explore various means of communication (verbal and non-verbal). It encourages to develop creative expression and sharpens senses through keen observation of the environment. It helps to discover preferences through exposition to variety of material and identify the personal form and style of expression. It develops awareness of various art forms in and around the environment and locality and develops skills in the use of various tools, instruments and other art materials in the process of experimentation and exploration. In the process of discovering space, organization, colours, forms, lines, texture, movement, sound etc., learners develop a sense of organization and a sense of design which inculcates in them a sense of order with regard to their personal appearance, home, school and community. It also develops aesthetic sensibilities and respect for social values and cultural heritage.

The idea of creative art involves all the elements of commonly known art forms-visual, performing and language arts, namely music, dance, drama, drawing and painting, modelling and sculpture, or construction work, pottery and ceramic work, poetry and creative writing and other art-connected craft forms.

OBJECTIVES

The objectives of art education are to:

- help the student to consolidate past experiences and knowledge;
- introduce the student to new media and techniques and their use for creative expression and for making objects of common use;
- provide opportunities for the development of awareness about folk arts, local specific arts and other cultural components leading to an awareness and appreciation of national heritage;
- help the sudent to use artistic and aesthetic sensibility in day-to-day life situation;
- help the student to achieve a balanced growth as a social being in tune with our culture through projects on natural and cultural heritage etc;
- get acquinted with the life and work of the local artists/artistes;
- develop creative expression through locally available material with the help of the community;
- refine the sense of appreciation of the beauty of nature and the basic elements of art forms;

APPROACH TO ART ACTIVITIES

At the secondary stage, art education is closer to the local folk art and craft and folk theatre. Art is not only to always blindly copy the old masters or copying the teacher's work in a rigid manner but to help learners express themselves in creative and imaginative ways. Creative arts cannot be a substitute of Work Education under which a few artistic activities may be conducted but the approach and product would be different.

In the interest of the learner, as far as possible, all the media of creative arts may be placed before the sudents for their choice of selection in one form of art or in a combination of art forms. These are:

VISUAL ARTS

- Two-dimensional or Pictorial
 - Drawing and Painting
 - Collage Making
 - Printing Making
 - Photography
 - Computer graphics (Wherever possible)
- Three-dimensional
 - Clay modelling and pottery
 - Carving and sculpture
 - Construction

PERFORMING ARTS

- Music (Vocal, Instrumental)
- Movement and Dance
- Creative Drama and Puppetry
- Creative Writing and Poetry

SOURCES FOR ART TEACHING

The arts programme in schools must reflect the ethos of the region. Artistic expression in music, poetry, dance threatre and in the creation of forms have been part of human life from the very beginning. It is not something new and strange - it is an integral part of human existence. Exposure to the local environment and arts in an essential activity of the school art programme.

Besides individual expression, the arts provide an opportunity to study and appreciate the contributions made in the past and present. By learning to appreciate music, painting, dance and theatre, one develops aesthetic sensibility and sensitivity to a better understanding of people belonging to other cultures. We can build a harmonious society, a productive nation or world itself with a deep sense of appreciation. For this, it would be necessary that the arts programme in school makes the child familiar with the tradition of arts of the region. From the strength and confidence gained from the familiar, it will be possible for him/her to respect and appreciate the culture and contribution made by others.

It is not always the sophisticated materials and expertise resources which matter for some sort of creative programme in schools—it is the understanding of the approach to the creative arts (for which the skills develop automatically) and the satisfaction of working and playing with children are of utmost importance. Locally available material can be used for creative expression. Help of the experts from the community can be taken.

SYLLABUS

A. VISUAL ARTS

When the school(s) can provide art teachers in different media the following syllabus may be adopted. Activities in terms of Materials/Media and Techniques

Two-dimensional or Pictorial Activities

- Study of visual resources and means of creative expression
 - Study of lines, strokes, colours, shades, tones, textures, etc, while organizing two dimensional space with two dimensional and three dimensional shapes and forms.
 - Sketching from nature and surrounding.
 - Creative use of colours to show space, atmosphere, subjective moods
 - Creative use of perspective in spatial relationship.
 - Study of calligraphic strokes of Devnagari and Roman alphabet (Scripts)
 - Use of contrast as an expressive element of art.

- Study and use of various media and techniques to the extent of their availability.
- Pencil, charcoal, water colour, crayon, oil colours, poster colour and gouache, acrylic colour and other unconventional sources of colours such as vermillion, yellow and red earth, rice flour, and tools like painting brushes for water colours and oil colours, Painting surfaces such as papers of various kinds and quality, like smooth, rough, thick, thin, etc, canvas, hardboard, simple marking cloth pasted on paper, etc.,
- Collage and mosaic work with a variety of coloured papers and coloured printed pictures/ photographs from magazines and newspapers.
- Print Making: Mono printing, Printing with wood-cut blocks, lino-cut and metal foil: serigraphy (silk screen), self-made stencil etc.
- Basic knowledge of computer graphics (wherever possible)

Three-dimensional or sculptural activities

- Study of basic forms in clay
 - Study of various materials such as clay, plaster of paris, soft-stone, wood. (blocks, twigs and branches, roots, etc.,) metal scraps, plastic sheets, wire thread, papers and cardboards, vegetables and other throw-away available materials.
 - Study of natural and man-made forms, human figures, birds, animals, vegetation and other objects like household items, buildings or as desired by the students.
 - Objects of day-to-day use in groups and in different settings and arrangements;

Assignments

Assignments in two and three-dimensional subjective forms and utility and functional art and craft forms in different media and techniques. Painting, murals, graphics, clay modelling, wood-carving, soft-stone, plaster of paris, block of brick constructions, collage mobiles, applique, pottery and ceramics, masks, and puppets, textile designing (including tie-dye and batik, and block printing) poster designing, lay-out illustrations and photography etc.,

Correlating Art Activities with Other School Activities

- Construction of puppets and their costumes and improvised puppet stage or theatre, correlation with Home Science and Arts (Drama) subjects;
- Aesthetic organization of the physical environment by enhancing the surrounding land i.e. landscaping including plantation of trees and other flowering plants and vegetables, etc. correlating with Agriculture, Home Science and Environment Studies activities.
- Constructing stage setting props such as curtain, backdrops, stage lighting, improvised furniture sets, etc., designing utility (crafts) items; correlating with Work Education activities.
- Designing the school magazine and bulletin boards, making posters for school functions, and greeting/invitation cards, stage scenes for music, dance, drama performances, etc., correlating with applied Art activities.

Note: These activities and other group activities may emerge in project form at individual levels also.

Group Activities

- Organization, display and exhibitions of students' periodical and sessional work.
- Organizing inter school art exhibitions to widen their interaction and horizon.
- Planning and organizing festivals and celebrations of the community, cultural evenings, musical concerts, film shows and other performances including regional and folk (traditional art forms).
- Participating in study visits to museums, botanical gardens, zoological garden, and art galleries and art institutions, etc., for greater awareness of the environment and cultural variations.

Theoretical Understanding of Art and Culture

- Short notes on important aspects of Indian art and culture based on social studies. Such writing may be based on reproduction of art work printed in Textbooks.
- Contribution made by any one contemporary artist.
- Knowledge of terms: Contour, texture, graphic, form, volume, space, tone, printmaking, collage, amature, modelling in relief, mobil construction, applique, calligraphy, layout, poster and composition.

B. PERFORMING ART

Music (Vocal)

- Theory
 - Knowledge of the terms: Sangeet, Nad, Swar, Shudh, Komal, Teevra, Saptak, Mandra, Madhya Tar, Aroha Avaroha, Raga, Laya, Matra, Tal, Avartan, Sam Tal.
 - Knowledge of notations systems as laid down by Pt. Vishnu Digamber Paluskar, Pt. Vishnu Narain Bhatkhande and Purandar Dasa.
 - Outline history of music.
 - **Practical Activities**
 - National Anthem
 - Fifteen songs for community singing
 - Five folk or tribal songs of different regions, indicating time of the year, occasion and the function with which they are related. Writing down the same with its meaning and knowledge of its rhythm.
 - Five devotional songs, Bhajans from the saint-poets of India.
 - Three songs in regional languages other than mother tongue, including one Tagore song.
 - Three patriotic songs on the theme of universal love and amity.
- To create proper sense of swara and laya through Talabadh and Alankaras.
- Introduction to the structure of any four of the following ragas with details: Yaman, Kafi, Khamaj, Bhopali, Nattai, Kalyani, Saveri, Todi (accompaniment of Tanpura and Tabla or Mrudang). The Teacher should communicate the characteristic features of the raga and its swaras patterned in such a way that the students will be able to recognize the qualities of the raga and the part played by different swaras.
- The following tals and their thekas-kaharva, Dadra, Trital, Jhaptal, Choutal, Alankar Talas.

Project Work

- To collect photographs of great musicians, with a write-up on their introduction, and all types of musical instruments (photographs/illustrations) and the artists who play them. (To be pasted in the scrap-book).
- To listen to music programme on Radio or T.V. and to write short description of the performances (To be written in the scrap-book).

Music (Melodic Instrument)

- Theory
 - Knowledge of the terms: Sangeet, Dhwani, Nad, Swar (Shudha, Komal, Teevra) Saptak (Mandra, Madhya, Tar) Aroha, Avaroha, Raga, Gat, Laya Matra, Tal, Avartan, Sam Tal, Khali, Laghu Dhrutham, Anu Dhrutham.
 - Knowledge of notations system as laid down by Pt. Vishnu Narain Bhatkhande, Pt. Vishnu Digambar Paluskar and Purandar Dasa.
 - Short notes on at least for musical instruments, their main components and the characteritics of the sound (music) they produce.

Practical Activities

- Tuning and playing of any one of the following instruments: Sitar, Sarod, Violin, Dilruba or Esraj, Flute, Jaltarang, Mandolin, Guitar (accompaniment of Tabla).
- The candidates playing musical instruments may be allowed to opt for community singing or
 for instrumental assemble based either on the ragas from the syllabus or light and folk dhun
 (Melodies).
- To create proper sense of swaras and layas through Talabadh Alankaras.
- The following ragas with descriptive details: Yaman, Khamaj, Kafi, Bhopali, Nattai, Kalyani, Todi, Saveri (acompaniment of Tanpura and Tabla).
- The following five talas and their thekas: Kaharva, Dadra, Trital, Jhaptal, Choutal.

Creative Drama

This is the stage at which young people are to be introduced to theatre and related crafts to broaden their understanding of drama through literature. Their previous experience of creative drama will help in exploring the area as under:

Theory

Knowledge of the terms: Mime, playscript, movement, characterization, stage, stage props, stage costumes, stage movements, stage lighting, one-act play, etc.

Practical Activities

- Warming-up freeing activity in rhythmic movement and pantomime.
- Exercises in characterization.
- Exercises in speech dialogue delivery.
- Exercises in creation of plot and conflict based on: (i) episodes and happenings in day-to-day life situations: (ii) episodes from stories from textbooks or story books; (iii) short scenes from classical dramas.
- Stage Craft:

planning a stage with props and lighting placement, movement of character of a given play in drawing form or model form :

designing of costumes for the characters of the play.

- Play-writing:

unscripted play to be written down in the form of a script to be acted.

Note: Formal performance before an audience can be an incentive to good work at this stage.

Hints for the Teachers

- Students should be encouraged to work individually as well as in small groups, with girls and boys working together.
- Learners should be encouraged to enquire about the technique, procedures and the work of master artists/artistes.
- Students should be encouraged and helped in handling new media and tools and meeting the new challenges in various problem-solving situations encountered by them.
- Students should be encouraged to take the initiative and to critically evaluate their work.
- Since the adolescent child is prone to adult influence, adult activities and methods working, he starts imitating and idealizing the adult approach and attitude to his work. The teacher, at this stage should try to make the adolescent child aware of the originality and uniqueness of his/her own work and encourage him/her to develop his/her own methods and style of working as there exists a large variety and divergence in adults' work.
- The teacher should develop friendly and sympathetic relations with his students and should encourage them to know about the artistic activities of the local community.
- The teacher should organize studio/art room/theatre/stage with the help of students.
- The teacher should organize visits of museums, historical places, exhibitions, botanical and zoological gardens, theatre and local drama activities, music and dance concerts, film shows, etc.
- The teacher should help children in the planning and organization of display and exhibitions, musical and other performances of master artists/artistes.
- The teacher should develop projects correlating art activities with other subjects with the cooperation of other subject teachers.
- The teacher should encourage the use of improvised instruments and tools by the students locally available.
- The teaching approach should be inductive and students should be encouraged to mobilize their own resources to solve their problems. Direct instructions in the techniques should be avoided. They should be encouraged to develop techniques and styles of their own through exploration of discovery of materials, media, tools and techniques.

11. PHYSICAL AND HEALTH EDUCATION

RATIONALE

Health and Physical education is concerned with total health of the learner and the community. Besides physical health, it includes mental and emotional health of the learners. WHO defines health as a state of physical, mental and social well-being and not merely the absence of disease or infirmity. The aim of Health and Physical Education is to enable the student to attain such a state of health that, it becomes an education for the total human being.

In this respect, it is a truism to say that the practice of healthy living will serve as the foundation for physical education. It is envisaged that any effort to promote aesthetic values at the school level will include a natural esteem for physical well-being. The mastery of the body, its powers and qualities, requires knowledge, methodical training and exercise. The skills and capacities developed, the muscles and nerves trained, the senses cultivated and hygienic and proper dietary habits inculcated. Therefore, provision has to be made much more systematically than before, in the school curriculum for Health and Physical Education. At the Secondary level acquisition of the habits of healthy living and participation in games and sports and athletics for the neuro muscular coordination and physical fitness are the aims which should be taken care of while developing any syllabus of health and physical education.

The objectives of Physical and Health Education are :

- to bring the overall awareness of values and to inculcate among students the desired habits and attitudes towards health and to raise their health status;
- to make the pupils physically, mentally and emotionally fit and to develop their personal and social qualites that will help them to be good human beings;
- to develop a scientific point of view regarding health and physical education;
- to identify personal, family and community health problems and acquire relevant scientific knowledge and information to prevent and control these problems to stay healthy;
- to take action individually and collectively to protect and promote (i) their own health (ii) health of their family members: and (iii) health of those around them in the community, seeking help when required from available community resources;
- to promote improved preventive and promotive self-care behaviour in the families and in the community;
- to develop awareness of HIV, AIDS and drug abuse in the community;
- to develop an awareness regarding the importance of physical fitness and organic efficiency in individual and social life;
- to develop awareness regarding transfer of fundamental processes to physical activities of one's choice;
- to develop interest in exercise, sports and games for self-satisfaction and making it a part of

life;

- to enable an individual to enhance inner qualities as self-mastery, discipline, courage, confidence and efficiency;
- to enable an individual to display a sense of responsibility, patriotism, self-sacrifice and service to the community in a better way;
- to develop awareness of the importance of self-defense and self-dependence;
- to develop awareness of good posture so that one may strive to maintain a good posture;
- to enable an individual to lead an enthusiatic and active life:
- to enable an individual to practice socially acceptable behavior patterns in an impressive maner.

Learning Outcomes

The syllabus in Physical and Health Education at this stage aims at realising the following:

(I) Learning outcomes in Physical Education:

- The learners develop organic fitness, formal sense organs and efficient organic systems.
- They cultivate habits of engaging in appropriate exercises so that immediate and future health needs will be met.
- They develop neuro-muscular skills that promote the ability to perform work with ease and grace.
- They develop attitudes of cooperation, good sportsmanship and fair-play.
- They cultivate such traits of character as self-mastery, discipline, courage and confidence.
- They develop a sense of patriotism, self-sacrifice, self-reliance and a desire to serve.
- They prepare themselves for making a worthy use of leisure time by acquiring knowledge of sports for the purpose of participation or observing, appreciating and enjoying them.

(II) Suggestive Activities:

- Dance
- Sports and Games (including training/coaching)
- Yoga
- Athletics
- Gymnastics
- Swimming
- Combative / Martial Arts

(III) Learning outcomes in Health Education

- The learners develop a scientific point of view of health and physical education.
- They identify personal, family and community health problems and are able to prevent and control these problems to stay healthy.
- They take action individually and collectively to protect and promote their own health, health of family and of the people around them in the community.

• They are always ready to promote improved preventive and promotive self-care behaviour in the family and in the community.

(IV)Suggestive Areas:

- Meaning and Nature of Health
- Environment and Health
- Major accidents, which can be fatal in rural and urban areas. First Aid.
- Nutrition.
- Health hazards of modernization:drug abuse, HIV and AIDS.
- Communicable and non-communicable diseases. Approved systems of medicine being practiced in our country.
- Importance of International Health.

Physical Education activities are depedent upon the facilities abailable in and around the school. Therefore the teacher should develop programmes taking into consideration the facilities available in the school and in the community.

PHYSICAL EDUCATION

CLASSES - IX & X

1. Athletics

- **Running Events-**Sprints (including hurdles) and middle and long distance events. Emphasis is to be laid on correct starting and finishing techniques, running action including foot plantation and body carriage.
- **(b) Jumping Events-**Consolidation of long jump and high jump techniques and introduction of basic fundamentals of triple jump and pole valut.
- **(c) Throwing Events-** Consolidation of shot put and discus throw techniques and introduction of baisc fundamentals of javelin and hammer throws.
- (d) Participation in exercise schedules for improving different motor components namely speed, strength, endurance, flexibility and coordinative abilities.
- Note (i) At this stage the student has to aim for his performance attainment and hence he should select one event for specialization. More than one event be chosen only if logical relation exists between them.
 - (ii) Introduction of basic rules related to the evenets.

2. Gymnastics

A. Boys

(a) Repetition of previously learnt skills

- (b) Skills (Floor Exercises)
 - Head Spring
 - Round off
- (c) Vaulting Horse
 - Straddle vault on broad horse
 - Hand spring on broad horse
 - Take off and sitting on the long horse
 - Straddle from the standing position on long horse
- (d) Parallel Bars
 - Different kinds of mounts and dismounts
 - One bar roll
 - Shoulder stand
 - 'L' position hold
- (e) Horizontal Bar
 - Different types of grips
 - Back turn over
 - One leg circle forward
 - Simple swing

B. Girls

- (a) Repetition of skills learnt in the previous class
- (b) Skills (Floor Exercises)
 - One hand cartwheel
 - Round off
- (c) Balancing Beam
 - Dancing movements
 - Turning movements
 - Front roll and back roll
 - Different balances
- (d) Vaulting Horse
 - Straddle vault on broad horse
 - Wolf vault (side vault)
 - Cat spring and jump on long horse
- **C.** Conditioning exercises of different types for developing motor components essential for gymanastics.

3. Yoga

- Dhanurasana
- Kukutasana
- Mayurasana
- Suptavajrasana
- Vakasana
- Gaumukhasana
- Supt pawan Muktasana
- Halasana
- Shalabhasana
- Naukasana
- Shirshasana
- Surya Namaskar

4. Major Games

(Any two to be chosen from the following)

- (a) Cricket
- (b) Football
- (c) Hockey
- (d) Basketball
- (e) Volleyball
- (f) Handball
- (g) Kho-Kho
- (h) Kabaddi
- (i) Table Tennis
- (j) Badminton
- (k) Wrestling
- (l) Judo

Emphasis is to be laid on consolidation of technique and learning of basis tactical patterns. These games be played in full size fields, if available. In case only small play area is available, these games by played in modified form.

Participation in exercise schedules for improving different motor components namely speed. strength, endurance, flexibility and coordinative abilities.

Introduction of basic rules related to the games.

5. Swimming

- (a) Emphasis is to be laid on the consolidation of techniques of all strokes and learning of basic tactical patterns, using competitive distances.
- (b) Participation in exercise schedules for improving different motor components related to swimming.
- (c) Consolidation of water polo skills and dives
- (d) Introduction to basic rules of swimming, water polo and diving

Note: At this stage the student has to aim for high performance attainment and hence he should select one event for specialization. More than one event be chosen only if logical relation exists between them.

HEALTH EDUCATION

CLASS IX

- Meaning and nature of health, ecological concept of health, interdependence of physical, mental, emotional and social dimensions of health, factors and conditions influencing health, impoartance of health, meaning, purpose, principles and methods of health education; role of media in Health Education.
- Environmental conditions in villages, towns and slums in relation to the health status of people, waste disposal practices, measures to prevent pollution, compost pits, soakage pits, sanitary latrines, sources of safe drinking water, municipal water supply system, housing.
- Relationship of personal and environmental health practices with prevention of diseases and health promotion, cultural practices and health.
- Major accidents which cause deaths in rural and urban areas, factors responsible for accidents, general principles for prevention of common accidents, safety rules related to making fires, using stoves/cooking gas, using electricity, climbing stairs, crossing roads, boarding means of transport, cycling, swimming, playing, storing medicines and poisonous chemicals, practicing crafts, working in laboratories and using electrical and mechanical gadgets and machines, measures to remove accident hazards.
- First-aid measures for cuts, wounds, sprains, strains, continuous bleeding, fractures, bites and stings, drowning, fainting, shock, burns: Principles of first-aid, home nursing and skills in dealing with specific situations.
- Factors and conditions affecting nutritional status of an individual, nutritional needs of the body
 in terms of calories and nutrients, low-cost, locally available sources of food rich in these
 nutrients, nutritive values of commonly used foodstuff, balanced diet-its importance and
 requirements accroding to age, sex, occupation, pregnancy and geographical location, principles
 of diet planning, deficiency diseases and their prevention.

CLASS X

- Health hazards of modernization-pollution, effect of population explosion on health hazards, family and community life.
- Communicable and non-communicable diseases, role of host agent and environment in the spread and control of communicable diseases, body defenses, immunity-natural and acquired, importance of regular medical check-up in preventing the diseases, immunization schedule and importance of booster doses. Morbidity and mortality, in India. National Health Programmes, Importance of pupil and people's participation in the implementation of these programmes, Primary health care, meaning and scope. Health care set-up in rural and urban areas.
- Importance of international health, international health measures to check spread of communicable diseases form one country to another, quarantine measures, World Health Organization-its functions and activities, UNICEF functions and activities, significance of World Health Day.
- Approved systems of medicine being practiced in India, specialization available, prescription
 and non-prescription drugs, habit-forming drugs, dangers of self medication and going to a
 quack-harmful effects of alcohol and tobacco. Health set-up at the village, town, district, state
 and country levels, voluntary agencies working in the field of health and health education.
- Awareness of HIV and AIDS. Students may also be acquainted with evils associated with promiscuity and child and drug abuse. Adolescence education and sex-education may also be provided in a suitable manner.

SPECIAL ADULT LITERACY DRIVE: STUDENT VOLUNTEER ACHIEVEMENT RECORD CENTRAL BOARD OF SECONDARY EDUCATION, DELHI

School Name: School Code:

NOTE: To be submitted in duplicate by the end of February every year to the Regional Office. In case the Achievement Records do not reach the Boards office by FEBRUARY, no further request will be entertained. All entries to be made in CAPITAL letters only. Examination

S.No.	Roll No.	Name of the Examinee Made Literate	Number of Adults Made Literate	Name of the Adults	Address of the literates	Remarks
				7. 2. 2. 3. 3. 3. 3. 3. 3. 3. 3. 3. 3. 3. 3. 3.		
				7.7. 5.		
				7-2-2-3-3-3-3-3-3-3-3-3-3-3-3-3-3-3-3-3-		
				7-7-32-3-3-3-3-3-3-3-3-3-3-3-3-3-3-3-3-3		
				7-2-32-3-3-3-3-3-3-3-3-3-3-3-3-3-3-3-3-3		
				22. 3.3. 5.		
				7. 2. 2. 3. 3. 3. 3. 3. 3. 3. 3. 3. 3. 3. 3. 3.		
				1. 3.3. 5.		
				22		

* Mention other aspects of the literacy programme in which participated in lieu of actual teaching due to lack of knowledge of local language

CENTRAL BOARD OF SECONDARY EDUCATION, DELHI SPECIAL ADULT LITERACY DRIVE

Proforma for the Annual Performance Report

(To be sent in Duplicate to the Regional office lastest by the last week of February every year along with Student Volunteers Achievement record-SALD-1)

Scho	ol:	Exam year
No. c	of Examinees:	No. of Adults Made Literate by the school
	Secondary	
	Sr. Secondary	
1. 2.	total population, part of the population cover reasons for shortfall, if any, tasks yet to	e with reference to the area/community selected, ered, duration of the drive, quantum of achievement, o be achieved, approach and strategies followed, a generated, unique aspects of the programme. The tate analysis.
	2.1 For the school	
	2.2 For the Board	
	2.3 Other Liaising Agencies	
		Signature
		School's Stamp
		(with address)

NB: More sheets may be added if the space is not adequate.

FOR BOARD'S PUBLICATIONS

Orders for text books and other publications brought out by the Board can be placed with any of the following offices:

1. Head Assistant (Publication Stores)

Central Board of Secondary Education,

PS 1-2, Institutional Area, I.P. Extension,

Patpar Ganj, Delhi - 110092

2. Regional Officer,

Central Board of Secondary Education,

Rajgarh Road, Rajgarh Tinali,

Guwahati-781003.

3. Regional Officer,

Central Board of Secondary Education,

Todarmal Marg,

Ajmer (Raj.)-305001

4. Regional Officer,

Central Board of Secondary Education,

35-B, Civil Station, MG Marg,

Civil Lines, Allahabad-211001

5. Regional Officer,

Central Board of Secondary Education,

Sector - 5,

Panchkula-13`4109

6. Regional Officer,

Central Board of Secondary Education,

Plot No. 1630 A, 16th Main Road,

Anna Nagar (West)

Chennai-600040

Mode of Payment

- (i) Payments are accepted either through Bank Draft/Money Order drawn in favour of Secretary Central Board of Secondary Education, or in cash which may be sent to the CBSE officers, alongwith the order.
- (ii) Mailing charges are additional to the price indicated against each publication.
- (iii) Packing charges will be @3% extra.

Discount : For 10 copies or more of each publication discount @15% is admissible. No discount for less copies.